

Comparative analysis of hissing calls in five tit species

Li Zhang, Jianping Liu, Zezhong Gao, Lei Zhang, Dongmei Wan, Wei Liang, Anders Pape Møller

▶ To cite this version:

Li Zhang, Jianping Liu, Zezhong Gao, Lei Zhang, Dongmei Wan, et al.. Comparative analysis of hissing calls in five tit species. Behavioural Processes, 2019. hal-03024842v1

HAL Id: hal-03024842 https://cnrs.hal.science/hal-03024842v1

Submitted on 25 Nov 2020 (v1), last revised 26 Nov 2020 (v2)

HAL is a multi-disciplinary open access archive for the deposit and dissemination of scientific research documents, whether they are published or not. The documents may come from teaching and research institutions in France or abroad, or from public or private research centers.

L'archive ouverte pluridisciplinaire **HAL**, est destinée au dépôt et à la diffusion de documents scientifiques de niveau recherche, publiés ou non, émanant des établissements d'enseignement et de recherche français ou étrangers, des laboratoires publics ou privés.

- 1 Comparative analysis of hissing calls in five tit species
- 2 Li Zhang¹, Jianping Liu², Zezhong Gao¹, Lei Zhang¹, Dongmei Wan^{1,*}, Wei
- 3 Liang^{2, *}, Anders Pape Møller³
- ⁴ Key Laboratory of Animal Resource and Epidemic Disease Prevention,
- 5 College of Life Sciences, Liaoning University, Shenyang 110036, China
- ² Ministry of Education Key Laboratory for Ecology of Tropical Islands,
- 7 College of Life Sciences, Hainan Normal University, Haikou 571158, China
- ³ Ecologie Systématique Evolution, Université Paris-Sud, CNRS,
- 9 AgroParisTech, Université Paris-Saclay, F-91405 Orsay Cedex, France
- 10 Email address:
- 11 LZ, lndxzl@outlook.com, ID: 0000-0003-1224-7855
- 12 JL, liujp@hainnu.edu.cn, ID: 0000-0001-6526-8831
- 13 ZG, liaodagaozezhong@outlook.com
- 14 LZ, zhangl@lnu.edu.cn, ID: 0000-0003-2328-1194
- 15 DW, wandongmei@lnu.edu.cn, ID: 0000-0002-1465-6110
- 16 WL, liangwei@hainnu.edu.cn, ID: 0000-0002-0004-9707
- 17 APM, anders.moller@u-psud.fr, ID: 0000-0003-3739-4675
- **18 Word count**: 4571
- *Corresponding author. DW (wandongmei@lnu.edu.cn), WL
- 20 (liangwei@hainnu.edu.cn)
- 21 **Running headline**: Hissing calls in tit species

Abstract

23

Nest predation often leads to breeding failure, and is an important selective 24 pressure of natural selection that affects nest defense behavior in birds. Many tit 25 species give a hissing call for nest defense, but there are few studies on 26 interspecific variation in hissing calls and whether these are related to nest 27 predation and nesting success. In this study, we compared the hissing calls of 28 five tit species including cinereous tit (Parus cinereus), marsh tit (Poecile 29 palustris), varied tit (Sittiparus varius), willow tit (Poecile montanus), and coal 30 tit (*Periparus ater*) in Saihanba National Forest Park in Hebei and Xianrendong 31 National Nature Reserve in Liaoning. In Saihanba of Hebei, the proportion of 32 individuals giving a hissing call and nest predation were similar among three tit 33 species (cinereous, varied, and marsh tits). In Xianrendong of Liaoning, the 34 proportion of cinereous, varied, and marsh tit individuals giving a hissing call 35 differed significantly but nest predation did not. Cinereous and varied tits 36 showed no differences in clutch size, date of the first egg, nest predation and 37 nesting success between individuals that gave and those that did not give a 38 hissing call. These results indicated that for tit species that breed in nest boxes 39 distributed within the same area, there is interspecific variation in hissing calls, 40 but these are not significantly correlated with nest predation risk. 41

42

Keywords: hissing call, nest defense, nest predation, repeatability, Paridae.

44

Introduction

45

Nest predation often leads to failed reproduction and is a major selective 46 pressure that affects nest defense behavior in birds (Ricklefs 1969; Martin 1995; 47 Forstmeier and Weiss 2004; Fontaine and Martin 2006; Lima 2009; Tilgar and 48 Moks 2015; Fu et al. 2016; Guppy et al. 2017). Birds have evolved complex 49 anti-predation strategies to protect their nests and demonstrate specific 50 behaviors when facing predators of different types and risk levels (Lima et al. 51 2005; Yorzinski and Vehrencamp 2009; Krams et al. 2010; Yorzinski and Platt 52 2012; Suzuki 2011, 2015; Daniela et al. 2018; Maziarz et al. 2018). For 53 example, when blue peacock (Pavo cristatus) encounters a raccoon during the 54 day, it calls loudly, stretches its neck, opens its wings, and strikes a flying pose 55 as it approaches the predator. However, at night it will instead remain silent and 56 give a soft hissing call (Yorzinski and Platt 2012). 57 In animals sound is often used to transmit predator information 58 (Zuberbühler 2009; Fasanella and Fernández 2009; Suzuki 2011, 2014, 2015; 59 Fuong et al. 2014; Townsend et al. 2014). Individuals of the same or different 60 species use this acoustic information to evade predation (Sherman 1977; Pipia 61 et al. 2009; Kitchen et al. 2010; Suzuki 2011, 2015; Gill and Bierema 2013; 62 Townsend and Manser 2013). For example, Japanese tits (*Parus minor*) give 63 different warning sounds to indicate the predator type: the "jar" sound is used to 64 indicate a Japanese rat snake (*Elaphe climacophora*) whereas the "chicka" 65 sound indicates a jungle crow (Corvus macrorhynchos) (Suzuki 2014). When 66

chicks hear the "jar" sound coming from the female they jump out of the nest to evade predation by the snake, but upon hearing the "chicka" sound they instead huddle in the nest to avoid being preyed upon (Suzuki 2011).

Some birds have also developed acoustic Bayesian mimicry that simulates the sound of a toxic, inedible, or more dangerous species so as to gain security benefits (Gaul 1952; Sibley 1955; Klump and Shalter 1984; Apel and Weise 1986; Rowe et al. 1986; Owings et al. 2002; Kelly et al. 2008; Zub et al 2017). When it senses invasion by a predator, the bird stretches its wings forward and down rapidly in a curve, raises and extends its tail, and gives a spontaneous hissing call (Perrins 1979; Cramp and Perrins 1994) that leads to its misidentification as a snake by the predator, which is then discouraged from approaching (Cox 1930; Sibley 1955; Rowe et al. 1986; Perrins 1979; Krams et al. 2014). For example, the hissing call of burrowing owl (*Athene cunicularia*) simulates the crackling sound of alerted Prairie rattlesnakes (*Crotalus viridis*) and is used to scare off its predator, the California ground squirrel (*Spermophilus beecheyi*) (Rowe et al. 1986).

Hissing calls are common in cavity breeding birds including tits (Odum 1942; Hinde 1952; Sibley 1955; Apel and Weise 1986; Broughton 2005, 2012). In many tit species, females incubate the eggs while males scarcely engage in alerting behavior or assist with nest defense (Perrins 1979). A recent study showed that hissing females of great tits (*Parus major*) survive better than silent females (Krams et al. 2014). Playing recordings of the hissing calls of the great

89 tit, Eurasian blue tit (*Cyanistes caeruleus*), and marsh tit (*Poecile palustris*)

affected nest exploration by their predators, the yellow-necked mouse

91 (Apodemus flavicollis) (Zub et al. 2017). Among different tit species breeding in

the same area, rates of nest predation are lower for those that exhibit hissing

behavior than for those that do not (Walankiewicz 2002; Wesołowski 2002;

Czeszczewik 2004; Wesołowski and Rowiński 2012; Maziarz et al. 2016).

However, hissing calls of many tit species have not yet been investigated.

Moreover, there is little information on whether there are interspecific variation

in hissing calls of tit species located in the same area, and whether the hissing

call of a species is related to its life history traits.

To address these questions, in this study we compared the hissing calls of five tit species located in the same area. For sympatric breeding cinereous and varied tits, we also investigated whether there are differences in the breeding parameters of individuals with or without a hissing call, such as date of the first egg, clutch size, nest predation rate and nesting success in order to determine the relationship between hissing call and breeding performance.

105

106

107

108

109

92

93

96

97

98

99

100

101

102

103

104

Materials and methods

Study area and study species

The Saihanba National Forest Park (SHB) is located in Weichang, 240 km from

Chengde City, Hebei Province (42°02′–42°36′ N, 116°51′–117°39′ E) at an

altitude of 1,350–1,650 m. The park has a semi-arid/semi-humid cold-

111	temperature continental monsoon climate and is the main natural secondary
112	forest and plantation forest area in Hebei. Within the park there are plateaus,
113	mountains, forests, and grasslands (Fig. 1; Liu et al. 2017).
114	The Xianrendong National Nature Reserve (XRD) is located in Zhuanghe,
115	Liaoning Province (39°54'–40°03' N, 122°53'–123°03' E) at an altitude of 200–
116	600 m. It is adjacent to the Yellow Sea and is located in a warm, temperate,
117	humid monsoon climate zone (Fig. 1; Du et al. 2010).
118	Tits belong to the Paridae family, which comprises small passerine birds
119	that are mainly distributed in the Northern hemisphere and Africa. These small,
120	stocky, woodland species have short bills and a length of 10-22 cm (Gosler and
121	Peter, 2007). The great tit, which were originally distributed in Eurasia, are now
122	classified as three separate species: great tits from Europe to Northwestern Asia,
123	the cinereous tit (Parus cinereus) of South Asia, and the Japanese tit of East
124	Asia (Päckert et al. 2005).
125	In 2018, the birds attracted to artificial nest boxes hung in SHB were
126	mainly cinereous tits, willow tits (Poecile montanus), and coal tits (Periparus
127	ater) (Fig. 1, A-C). Between 2016 and 2018, the birds that were attracted to nest
128	boxes hung in XRD were mainly cinereous, marsh, and varied tits (Sittiparus
129	varius) (Fig. 1, D-F).

Field data collection

The nest boxes, particularly those used by tits, were routinely examined during the breeding season. Hatching status was determined according to clutch size and date of the first egg. The date on which the female laid the last egg was defined as day 0 of the incubation period. In this study, the incubation period of each of the five tit species was approximately 12 days. We divided the incubation period into three stages: early, mid and late incubation. The nest box was inspected once during each stage. When we opened the lid of the nest box during the inspection, some of the tits gave a hissing call instead of escaping from the nest. Depending on the response of the female upon opening the nest box, we divided the birds into those with or without hissing calls. During the field work, we found that the hissing call behavior of the five tit species was highly repeatable—i.e., individuals that did not give a hissing call at the start of the study did not give any hissing calls during the whole breeding period.

Nest predation rate was defined as the proportion of predated nests to the total nests monitored (Krams et al. 2014). Nesting success was defined as the proportion of successful nests (success to fledge at least one young), and it was a dichotomous variable for measuring predation intensity (Pribil 1998).

Statistical analysis

Statistical analysis was performed using SPSS v.16.0 for Windows (IBM, Armonk, NY, USA). The one-sample Kolmogorov-Smirnov test was used to analyze the normality of the data. When the data normality condition was met,

the t-test or one-way analysis of variance was used to compare mean values.

Otherwise, non-parametric tests—i.e., the Mann-Whitney U test and Kruskal-

Wallis test—were used. All tests were two-tailed, with a significance level of *P*

< 0.05. Data are expressed as mean \pm standard deviation (mean \pm SD).

The number of tits with hissing calls in the two study areas were as follows: in SHB, 32 nests of cinereous tits, 17 nests of coal tits, and eight nests of willow tits were found to give hissing calls in 2018. In XRD, 48 nests of varied tits and 45 nests of cinereous tits in 2016; and 39 nests of varied tits, 40 nests cinereous tits, and 17 nests of marsh tits in 2018 were found to give hissing calls. Since no breeding of marsh tits was recorded in XRD in 2016, and the proportion of varied tits giving hissing calls differed significantly between the 2 years, only the 2018 data were included when analyzing interspecies differences of hissing calls of tits located in the same area of Liaoning. However, both the 2016 and the 2018 data were used when analyzing differences in the reproductive parameters of birds with and without hissing calls.

Results

During 2018 in SHB, 19 out of 32 (59.4%) cinereous tits, 14 out of 17 (82.3%)

coal tits, and 3 out of 8 (37.5%) willow tits gave hissing calls. There were no

significant differences among hissing calls of the three tit species located in the

same area (Fig. 2; P = 0.076, Fisher's exact test).

During 2018 in XRD, 16 out of 39 (41.0%) varied tits, 24 out of 40 (60.0%) cinereous tits, and 3 out of 17 (17.6%) marsh tits gave hissing calls. Significant differences were observed among hissing calls of the three tit species located in the same area (Fig. 2; P = 0.011, Fisher's exact test).

In SHB, none of the 66 cinereous tits and 45 coal tits and only one of the 31 willow tit nests were depredated. There were no significant differences in predation rates among the three tit species (P > 0.05, Fisher's exact test).

In XRD, 18 out of 39 (46.2%) varied tits, 14 out of 40 (35.0%) cinereous tits, and 8 out of 19 (42.1%) marsh tits were targeted by predators. There were no significant differences in predation rates among the three tit species (P = 0. 597, Fisher's exact test). For a total of 51 depredated nests, 30 nests were confirmed to be depredated by mice (10%; 3 out of 30 nests) or snakes (90%; including Korean rat-snakes *Elaphe anomala* and steppe rat-snakes *E. dione*).

For cinereous tits, 62 tits gave hissing calls whereas 23 tits did not. The date of the first egg and clutch size did not differ significantly between the two groups of tits $[9.75 \pm 1.31 \text{ (n} = 60) \text{ vs. } 9.77 \pm 1.23 \text{ (n} = 22)]$ (P = 0.880, Mann-Whitney U test). Similar rates of nest predation (19.4% vs. 30.4%) and nesting success (64.5% vs. 52.2%) were also observed between the two groups (Fig. 3; P > 0.05, Fisher's exact test).

For varied tits, 52 tits gave hissing calls whereas 37 tits did not. The two groups were similar in terms of date of the first egg and clutch size $(7.31 \pm 1.08 \text{ vs. } 7.10 \pm 1.12)$ (P = 0.264, Mann-Whitney U test) as well as nest predation

(21.6% vs. 30.8%) and nesting success (56.8% vs. 44.2%) (Fig. 3; P > 0.05, Fisher's exact test).

199

200

201

202

203

204

205

206

207

208

209

210

211

212

213

214

215

216

217

218

197

198

Discussion

Nest predation is one of the major causes of death in birds, and it has led to the evolution of morphological, physiological, and behavioral strategies to avoid predation (Lima 2009; Parejo et al. 2013; Fu et al. 2016). Previous work showed that cavity breeding tits give hissing calls to frighten approaching predators (Rowe et al. 1986; Zub et al. 2017) and thereby increase the survival rate of female birds and fledglings (Krams et al. 2014). Our study indicated that in SHB, there were no significant differences in the proportion of cinereous, willow, or marsh tit giving hissing calls. In contrast, in XRD, differences were observed in the proportions of cinereous, varied, and marsh tits. However, in both SHB of Hebei and XRD of Liaoning, nest predation rates of tits breeding in nest boxes located in the same area were similar. Cinereous and varied tits showed no differences in clutch size, date of the first egg, nest predation rate and nesting success between birds with and those without hissing calls. Tit species in the wild are known to give hissing calls (Pickens 1928; Sibley 1995). However, there has been few studies investigating interspecific variation in hissing calls of tit species (Sibley 1995; Krams et al. 2014; Koosa and Tilgar 2016; Zub et al. 2017). An early report suggested that the hissing calls of tits was an acoustic form of Bayesian mimicry and provided a brief

description of the hissing calls of different species (Sibley 1995). In this study, we recorded in detail the hissing calls of five tit species located in the same area and investigated interspecific differences. In SHB of Hebei, we found that between cinereous and willow tits, there was no difference in the proportion of individuals giving a hissing call. However, in XRD of Liaoning, the proportions differed among cinereous, varied, and marsh tits. We found that 60% of individual cinereous tits gave a hissing call; this is comparable to the 70% reported in a previous study in which hissing calls of great tits were found to substantially reduce the predation rate of breeding females (Krams et al. 2014). The hissing call of tits was also shown to discourage nest exploration behavior of yellow-necked mouse (Apodemus flavicollis) (Zub et al. 2017). However, tit species differing in the proportion of individuals giving a hissing call did not have lower nest predation rate. In SHB, artificial nest boxes were mainly distributed in plantations located in areas where there were few snakes and Swinhoe's striped squirrels (*Tamiops swinhoei*)—two of the natural predators of tits—due to the high altitude and low temperature. In contrast, in XRD, nest predation rates of cinereous, varied, and marsh tits did not differ despite variation in the proportion of individuals with hissing calls. This is because the main nest predators in this area were Korean and steppe rat-snakes, which are not affected by the hissing calls of tits. The nest predation rate is markedly lower for great tits when compared to those without hissing calls (Krams et al. 2014). However, comparison of nest predation rates in cinereous and varied tits

219

220

221

222

223

224

225

226

227

228

229

230

231

232

233

234

235

236

237

238

239

was similar for individuals with and without hissing calls. A possible reason for this discrepancy is our small sample size (85 cinereous and 89 varied tits vs. 477 samples in the study by Krams et al. 2014). Additionally, predators in their study were mainly European pine marten (*Martes martes*), least weasel (*Mustela nivalis*), and great spotted woodpecker (*Dendrocopos major*), which are more likely scared off by the snake-like hissing calls of great tits than the predators in our study area (mainly snakes).

Hissing calls are unrelated to the breeding performance of female birds (Koosa and Tilgar 2016). For example, females with and without hissing calls were found to lay a similar clutch size. Our results support this observation. Furthermore, we also determined that the hissing calls of all five tit species are unrelated to nest predation risk.

In conclusion, our results showed that hissing calls are common among sympatrically breeding tit species such as cinereous, willow, coal, marsh, and varied tits. In SHB of Hebei, the hissing calls of cinereous, willow, and coal tits showed no interspecific variation. In XRD of Liaoning, although the proportion of individuals giving hissing calls was higher in cinereous as compared to marsh tits, the two species had similar predation risk. In addition, the hissing calls of cinereous and varied tits were unrelated to nest predation risk or life history traits such as date of the first egg, clutch size and nesting success. The present study demonstrated the behavioral adaptations of different tit species to nest

- predation, which can in turn provide insight into the life history traits of
- members of the Paridae family.

Ethics. The experiments reported here comply with the current laws of China. 265 Fieldwork was carried out under the permission from Saihanba National Forest 266 Park and Xianrendong National Nature Reserve, China. Experimental 267 procedures were in agreement with the Animal Research Ethics Committee of 268 Hainan Provincial Education Centre for Ecology and Environment, Hainan 269 Normal University (permit no. HNECEE-2011-001). 270 271 **Data accessibility.** Data used in this study are available in Electronic 272 Supplementary Materials. 273 274 **Authors' contributions.** The research idea was developed from discussion with 275 APM. DW and WL designed the study; LZ, JL, ZG and LZ performed field 276 experiments; LZ and JL carried out laboratory and statistical analyses. JL wrote 277 the draft manuscript, and WL and APM revised and improved the manuscript. 278 279 All authors approved the final submission. 280 **Competing interests.** The authors declare that they have no competing interests. 281 282 Funding. This work was funded by the National Natural Science Foundation of 283

China (no. 31772453 to WL and no. 31872231 to DW).

Acknowledgments. We are grateful to the anonymous referees for their constructive comments that significantly improved this manuscript. We thank Saihanba National Forest Park and Xianrendong National Nature Reserve for their help and cooperation, Chunlei Jing and Congying Zhang for their assistance with field work.

References

- 293 Apel KM, Weise CM. 1986. The hiss-display of nesting black-capped
- chickadees in captivity. Wilson Bulletin, 98: 320–321.
- 295 Broughton RK. 2005. Hissing display of incubating marsh tit and antipredator
- response of the young. British Birds, 98: 267–268.
- Broughton RK. 2012. Nest defence behaviour by marsh tits in response to a
- stuffed weasel. British Birds, 105: 39–40.
- 299 Cox AHM. 1930. Nestling wood-warblers "hissing". British Birds, 23: 219–220.
- 300 Cramp S, Perrins CM. 1994. The birds of the western Palearctic. Oxford
- 301 University Press, New York.
- 302 Czeszczewik D. 2004. Breeding success and timing of the pied flycatcher
- Ficedula hyploeuca nesting in natural holes and nest-boxes in the
- Białowieża forest, Poland. Acta Ornithology, 39: 15–20.
- Daniela C, Sealy SG. 2018. Evolutionary significance of antiparasite,
- antipredator and learning phenotypes of avian nest defence. Scientific
- 307 Reports, 8: 10569.
- Du Y, Huo Y, Wan D, Sun J, Lv Y, Cao J. 2010. Moss selection as nest
- materials by *Parus varius*. Chinese Journal of Zoology, 45: 144–149.
- Fasanella M, Fernández GJ. 2009. Alarm calls of the southern house wren
- 311 *Troglodytes musculus*: Variation with nesting stage and predator model.
- Journal of Ornithology, 150: 853–863.

- Fontaine JJ, Martin TE. 2006. Parent birds assess nest predation risk and adjust
- their reproductive strategies. Ecology Letters, 9: 428–434.
- Forstmeier W, Weiss I. 2004. Adaptive plasticity in nest-site selection in
- response to changing predation risk. Oikos, 104: 487–499.
- Fu Y, Chen B, Dowell SD, Zhang Z. 2016. Nest predators, nest-site selection
- and nest success of the Emei Shan liocichla (Liocichla omeiensis), a
- vulnerable babbler endemic to southwestern China. Avian Research, 7: 18.
- Fuong H, Keeley KN, Bulut Y, Blumstein DT. 2014. Heterospecific alarm
- calleavesdropping in nonvocal, white-bellied copper-striped skinks, *Emoia*
- *cyanura*. Animal Behaviour, 95: 129–35.
- Gaul AT. 1952. Audio mimicry: An adjunct to color mimicry. Psyche, 59: 82–
- 324 83.
- Gill SA, Bierema AMK. 2013. On the meaning of alarm calls: A review of
- functional reference in avian alarm calling. Ethology, 119: 449–461.
- Gosler A, Clement P. 2007. Family Paridae (tits and chickadees). In del Hoyo J,
- Elliott A, Christie D (eds). Handbook of the birds of the world. Vol. 12:
- Picathartes to tits and chickadees. Pp. 662–709. Lynx Edicions, Barcelona.
- Guppy M, Guppy S, Marchant R, Priddel D, Carlile N, Fullagar P. 2017. Nest
- predation of woodland birds in south-east Australia: Importance of
- unexpected predators. Emu, 117: 92–96.
- Hinde RA. 1952. The behaviour of the great tit (*Parus major*) and some other
- related species. Behaviour, 2 (Suppl.): 1–201.

- Kelly LA, Coe RL, Madden JR, Healy SD. 2008. Vocal mimicry in songbirds.
- 336 Animal Behaviour, 76: 521–528.
- Kitchen D, Bergman T, Cheney D, Nicholson J. 2010. Comparing responses of
- four ungulate species to playbacks of baboon alarm calls. Animal Cognition,
- 339 13: 861–870.
- Klump GM, Shalter MD. 1984. Acoustic behaviour of birds and mammals in
- the predator context; I. Factors affecting the structure of alarm signals. II.
- The functional significance and evolution of alarm signals. Zeitschrift für
- Tierpsychologie, 66: 189–226.
- Koosa K, Tilgar V. 2016. Is hissing behaviour of incubating great tits related to
- reproductive investment in the wild? Acta Ethologica, 19: 173–180.
- Krams I, Krama T, Berzins A, Rantala MJ. 2010. The risk of predation favors
- cooperation among breeding prey. Communicative and Integrative Biology,
- 3: 243–244.
- Krams I, Vrublevska J, Koosa K, Krama T, Mierauskas P, Rantala MJ, Tilgar V.
- 2014. Hissing calls improve survival in incubating female great tits (*Parus*
- *major*). Acta Ethology, 17: 83–88.
- Lima SL, Rattenborg NS, Lesku JA, Amlaner CJ. 2005. Sleeping under the risk
- of predation. Animal Behaviour, 70: 723–736.
- Lima SL. 2009. Predators and the breeding bird: behavioral and reproductive
- flexibility under the risk of predation. Biological Reviews, 84: 485–513.

- Liu J, Ma L, Zhang Z, Gu D, Wang J, Li J, Gao L, Hou J. 2017. Maximum
- frequency of songs reflects body size among male dusky warblers
- 358 *Phylloscopus fuscatus* (Passeriformes: Phylloscopidae). European
- Zoological Journal, 84: 186–192.
- Martin TE. 1995. Avian life history evolution in relation to nest sites, nest
- predation, and food. Ecological Monograph, 65: 101–127.
- Maziarz M, Piggott C, Burgess M. 2018. Predator recognition and differential
- behavioural responses of adult wood warblers *Phylloscopus sibilatrix*. Acta
- 364 Ethologica, 21: 13–20.
- Maziarz M, Wesołowski T, Hebda G, Cholewa M, Broughton RK. 2016.
- Breeding success of the great tit *Parus major* in relation to attributes of
- natural nest cavities in a primeval forest. Journal of Ornithology, 157: 343–
- 368 354.
- Odum EP. 1942. Annual cycle of the black-capped chickadee. Auk, 59: 499–
- 370 531.
- Owings DH, Rowe MP, Rundus AS. 2002. The rattling sound of rattlesnakes
- (*Crotalus viridis*) as a communicative resource for ground squirrels
- (Spermophilus beecheyi) and burrowing owls (Athene cunicularia). Journal
- of Comparative Psychology, 116: 197–205.
- Parejo D, Avilés JM, Peña A, Sánchez L, Ruano F, Zamora-Muñoz C, Martín-
- Vivaldi M. 2013. Armed rollers: Does nestling's vomit function as a
- defence against predators? PLoS One, 8: e68862.

- Päckert M, Martens J, Eck S, Nazarenko AA, Valchuk OP, Petri B, Veith M.
- 2005. The great tit (*Parus major*): A misclassified ring species. Biological
- Journal of the Linnean Society, 86: 153–174.
- Perrins CM. 1979. British tits. Collins, London.
- Pickens AL. 1928. Auditory protective mimicry of the chicadee. Auk, 45: 302–
- 383 304.
- Pipia A, Ciuti S, Grignolio S, Luchetti S, Madau R, Apollonio M. 2009. Effect
- of predation risk on grouping pattern and whistling behaviour in a wild
- mouflon *Ovis aries* population. Acta Theriologica, 54: 77–86.
- Ricklefs RE. 1969. An analysis of nesting mortality in birds. Smithsonian
- Contributions to Zoology, 9: 1–48.
- Rowe MP, Coss RG, Owings DH. 1986. Rattlesnake rattles and burrowing owl
- hisses: A case of acoustic Batesian mimicry. Ethology, 72: 53–71.
- 391 Sherman PW. 1977. Nepotism and the evolution of alarm calls. Science, 197:
- 392 1246-53.
- 393 Sibley CG. 1955. Behavioral mimicry in the titmice (Paridae) and certain other
- birds. Wilson Bulletin, 67: 128–132.
- Suzuki TN. 2011. Parental alarm calls warn nestlings about different predatory
- threats. Current Biology, 21: R15–R16.
- Suzuki TN. 2014. Communication about predator type by a bird using discrete,
- graded and combinatorial variation in alarm calls. Animal Behaviour, 87:
- 399 59–65.

- Suzuki TN. 2015. Assessment of predation risk through referential
- communication in incubating birds. Scientific Reports, 5: 10239.
- Tilgar V, Moks K. 2015. Increased risk of predation increases mobbing
- intensity in tropical birds of French Guiana. Journal of Tropical Ecology, 31:
- 404 243–250.
- Townsend SW, Charlton BD, Manser MB. 2014. Acoustic cues to identity and
- predator context in meerkat barks. Animal Behaviour, 94: 143–149.
- Townsend SW, Manser MB. 2013. Functionally referential communication in
- mammals: The past, present and the future. Ethology, 119: 1–11.
- Walankiewicz W. 2002. Nest predation as a limiting factor to the breeding
- population size of the collared flycatcher *Ficedula albicollis* in the
- Białowieża National Park (NE Poland). Acta Ornithology, 37: 91–106.
- Wesołowski T. 2002. Antipredator adaptations in nesting marsh tits *Parus*
- palustris: the role of nest site security. Ibis, 144: 593–601.
- Wesołowski T, Rowiński P. 2012. The breeding performance of blue tits
- Cyanistes caeruleus in relation to the attributes of natural holes in a
- primeval forest. Bird Study, 59: 437–448.
- 417 Yorzinski JL, Platt ML. 2012. The difference between night and day:
- antipredator behavior in birds. Journal of Ethology, 30: 211–218.
- 419 Yorzinski JL, Vehrencamp SL. 2009. The effect of predator type and danger
- level on the mob calls of the American crow. Condor, 111: 159–168.

421	Zub K, Czeszczewik D, Ruczyński I, Kapusta A, Walankiewicz W. 2017.
422	Silence is not golden: The hissing calls of tits affect the behaviour of a nest
423	predator. Behavioral Ecology and Sociobiology, 71: 79.
424	Zuberbühler K. 2009. Survivor signals: The biology and psychology of animal
425	alarm calling. Advance in the Study of Behaviour, 40: 277–322.
426	Zheng G. 2017. A checklist on the classification and distribution of the birds of
427	China (Third Edition). Science Press, Beijing.
428	

Legends to figures Figure 1. Study areas and study species in this study. Capital letters (A-F) refer to bird species and lower case letters (a-f) refer to nest and eggs. A and D refer to cinereous tit; B refers to coal tit; C refers to willow tit; E refers to varied tit; and F refers to marsh tit. Figure 2. Proportion of hissing individuals in five tit species at two study sites. Figure 3. Comparison of nesting success between individuals with hissing call and individuals without hissing call in cinereous and varied tits.

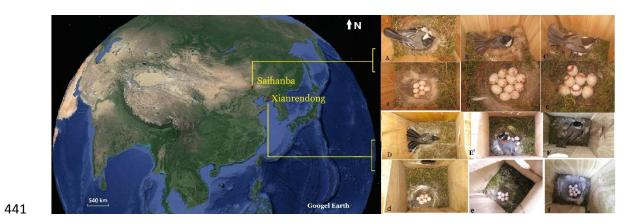


Fig. 1

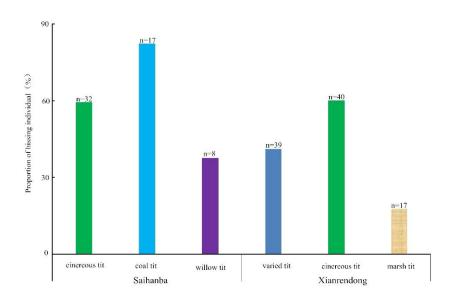


Fig. 2

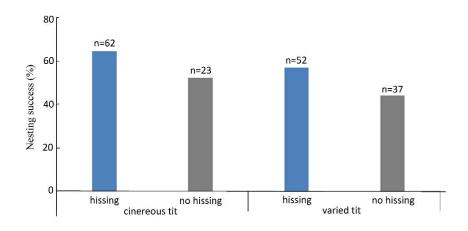


Fig. 3