

Characterizing and recognizing exact-distance squares of graphs

Yandong Bai, Pedro Cortes, Reza Naserasr, Danile Quiroz

▶ To cite this version:

Yandong Bai, Pedro Cortes, Reza Naserasr, Danile Quiroz. Characterizing and recognizing exact-distance squares of graphs. 2022. hal-03840741

HAL Id: hal-03840741 https://cnrs.hal.science/hal-03840741v1

Preprint submitted on 6 Nov 2022

HAL is a multi-disciplinary open access archive for the deposit and dissemination of scientific research documents, whether they are published or not. The documents may come from teaching and research institutions in France or abroad, or from public or private research centers.

L'archive ouverte pluridisciplinaire **HAL**, est destinée au dépôt et à la diffusion de documents scientifiques de niveau recherche, publiés ou non, émanant des établissements d'enseignement et de recherche français ou étrangers, des laboratoires publics ou privés.

Characterizing and recognizing exact-distance squares of graphs

Yandong Bai^{1,2}, Pedro P. Cortés³, Reza Naserasr⁴, and Daniel A. Quiroz⁵

Abstract

For a graph G=(V,E), its exact-distance square, $G^{[\sharp 2]}$, is the graph with vertex set V and with an edge between vertices x and y if and only if x and y have distance (exactly) 2 in G. The graph G is an exact-distance square root of $G^{[\sharp 2]}$. We give a characterization of graphs having an exact-distance square root, our characterization easily leading to a polynomial-time recognition algorithm. We show that it is NP-complete to recognize graphs with a bipartite exact-distance square root. These two results strongly contrast known results on (usual) graph squares. We then characterize graphs having a tree as an exact-distance square root, and from this obtain a polynomial-time recognition algorithm for these graphs. Finally, we show that, unlike for usual square roots, a graph might have (arbitrarily many) non-isomorphic exact-distance square roots which are trees.

1 Introduction

The notion of graph power is a fundamental one in graph theory. Given a graph G and a positive integer p, the power graph G^p is the graph with vertex set V and with an edge between vertices x and y if and only if x and y have distance at most p in G. We say that G^2 is the square of G, and that G is a square root of G^2 . Since the introduction of the concept of powers, a key issue has been to characterize and efficiently recognize graphs which have square root. In 1967, Mukhopadhyay [21] characterized graphs having at least one square root. This result was generalized by Geller [10] who characterized digraphs having at least one square root. Yet this characterization does not lead to an efficient recognition algorithm. Moreover, in 1994, Motwani and Sudan [20] proved that the problem of deciding whether a graph has a square root is NP-complete.

In the paper in which the notion of square was first introduced, Ross and Harary [27] characterized squares of trees. This characterization does lead to a polynomial-time (in fact, linear-time) algorithm to recognize squares of trees, as proved by Lin and Skiena [18] (see Lau [16] for a different such algorithm). Going beyond trees, for any graph class \mathcal{C} , the \mathcal{C} -root-problem has as instance a graph G, and as task that of deciding whether G has a square root H which satisfies $H \in \mathcal{C}$. This problem has been amply studied [4, 6, 7, 11, 17]. Particularly interesting is the result of Lau [16] that the problem is in P when \mathcal{C} is the class of bipartite graphs; it had been conjectured by Motwani and Sudan [20] that this problem would be NP-complete. Also remarkable is the recent result of Dvořák, Lahari, and Moore [5] that the problem is NP-complete when \mathcal{C} is the class of 6-apex graphs, and thus it can be NP-complete on sparse graph classes.

In this paper we consider the following refinement of the notion of graph power. For a graph G = (V, E) and a positive integer p, the exact distance-p graph $G^{[\sharp p]}$ is the graph with vertex set V

¹Research & Development Institute of Northwestern Polytechnical University in Shenzhen, Shenzhen, Guangdong 518057, China

²School of Mathematics and Statistics, Northwestern Polytechnical University, Xi'an, Shaanxi 710129, China, Email: bai@nwpu.edu.cn

³Departamento de Ingeniería Matemática, Universidad de Chile, Santiago, Chile, Email: pedrocortes1997@gmail.com

⁴Université Paris Cité, CNRS, IRIF, F-75013, Paris, France Email: reza@irif.fr

¹Instituto de Ingeniería Matemática-CIMFAV, Universidad de Valparaíso, Valparaíso, Chile. Email: daniel.quiroz@uv.cl

and with an edge between vertices x and y if and only if x and y have distance (exactly) p in G. In other words, $G^{[\sharp p]}$ is obtained from G^p by removing the edges of G^{p-1} . This notion has received increased attention in recent years, mostly from a graph coloring perspective [8, 2, 26, 15, 1], but also through algorithmic [25] and structural [3, 9] perspectives. A result [12, 22] which has sparked much of this research is the following. Let $\mathcal C$ be a (proper) minor closed class of graphs. For every integer $p \geq 1$, there exist a constant $N = N(\mathcal C, p)$ such that $\chi(G^{[\sharp p]}) \leq N$ if p is odd and $\chi(G^{[\sharp p]}) \leq N \cdot \Delta(G)$ if p is even. This result actually extends to any class with bounded expansion, and gives a more refined view on known results on the chromatic numbers of graph powers.

We say that $G^{[\sharp 2]}$ is the exact-distance square of G, and that G is an exact-distance square root of $G^{[\sharp 2]}$. We study the characterization of graphs which have an exact-distance square root within a particular graph class. Moreover, we study the C-exact-distance-root problem, which has as instance a graph G, and as task that of deciding if G has an exact-distance square root H which satisfies $H \in C$.

We first consider the class of all graphs, and obtain the following characterization. Here we let \overline{G} denote the complement of a graph G.

Theorem 1.1. A graph G has an exact-distance square root if and only if G is equal, as a labelled graph, to $\overline{G}^{[\sharp 2]}$.

This characterization immediately gives a quadratic-time algorithm for the C-exact-distance-root problem, when C is the class of all graphs (simply, compute the exact-distance square of the complement of G and check the equality). Moreover, this algorithm can additionally output an exact-distance square root if there is one, at no additional computational cost.

Together with the previous result, the following helps to grasp the strong contrast between squares and exact-distance squares.

Theorem 1.2. The C-exact-distance-root problem is NP-complete when C is the class of bipartite graphs.

We also characterize graphs which are the exact-distance square of some bipartite graph (see Theorem 3.2), and graphs which are the exact-distance square of some triangle-free graph (see Theorem 3.3). Whether the \mathcal{C} -exact-distance-root problem is NP-complete or not for the class of triangle-free graphs, we leave as an open problem.

We then turn our attention to exact-distance squares of trees. We characterize graphs which are exact-distance squares of trees (see Corollary 4.7) and, based on this characterization, provide the following result.

Theorem 1.3. There is a polynomial-time algorithm for the C-exact-distance-root problem when C is the class of all trees.

In fact, this algorithm can be extended to obtain a tree exact-distance square root if there is one, also in polynomial time (see Section 5).

As a last stroke, we prove the following, which again contrasts with known result on squares, since Ross and Harary [27], and later Lau [16], proved that tree square roots, when they exists, are unique up to isomorphism.

Theorem 1.4. For every $m \ge 2$, there is a graph with at least m! nonisomorphic exact-distance square roots which are trees.

The rest of the paper is organized as follows. In Section 2 we prove Theorem 1.1 and show how to extend it to digraphs. In Section 3 we prove Theorem 1.2, and give a characterization of exact-distance squares of bipartite graphs and a characterization of exact-distance squares of triangle-free graphs. In Section 4 we characterize exact-distance squares of trees, and in Section 5 we use this characterization to prove Theorem 1.3. Finally, in Section 6 we prove Theorem 1.4.

We now clarify some notation and definitions. We consider only finite and simple graphs. A block in a graph G is a maximal subgraph without cut-vertices. A connected graph is a said to be $clique\ tree$ if each of its blocks is a complete graph, equivalently, if each cycle induces a complete graph.

2 Exact-distance squares of (di)graphs

In this section we prove Theorem 1.1 which characterizes graphs which have some exact-distance square root. After this, we mention how this result extends to digraphs.

Proof of Theorem 1.1. The sufficiency is obvious. It remains to show the necessity. Assume that G has an exact-distance square root H, i.e., $G = H^{[\sharp 2]}$. Note that $V(G) = V(H) = V(\overline{G})$. Since an adjacent pair of vertices in H are at distance 1, and not 2, they are not adjacent in G, thus $H \subseteq \overline{G}$. Similarly, since an adjacent pair of vertices in $\overline{G}^{[\sharp 2]}$ are not adjacent in \overline{G} , we have $\overline{G}^{[\sharp 2]} \subseteq G$. For a pair x,y of adjacent vertices in G, since $G = H^{[\sharp 2]}$, they must be at distance exactly 2 in H and, by the definition of the complement, they must be at distance at least 2 in $\overline{G}^{[\sharp 2]}$. But since $H \subseteq \overline{G}$, they should be at distance exactly 2 in $\overline{G}^{[\sharp 2]}$ as well. Thus $G \subseteq \overline{G}^{[\sharp 2]}$. This implies $G = \overline{G}^{[\sharp 2]}$. \square

Following the same proof, Theorem 1.1 can be extended to digraphs with the following (natural) extensions of the definitions. In a digraph D the distance of the ordered pair (x, y) is the length of a shortest directed path starting at x and ending at y. When there is no such a path, the distance of (x, y) is ∞ . The exact-distance square of a digraph D is a digraph on the same set of vertices, with (x, y) being an arc if and only if the distance of (x, y) is 2 in D. The complement of a digraph D contains all arcs (x, y), $x \neq y$, which are not arcs of D.

3 Exact-distance squares of bipartite graphs

The result from the previous section tells us that for the class \mathcal{C} of all graphs, while the \mathcal{C} -root problem is NP-hard, the \mathcal{C} -exact-distance-root problem can be solved in quadratic time. Here we show that the roles are reversed when we consider the class \mathcal{B} of all bipartite graphs. For the \mathcal{B} -root problem, Lau [16] provided a polynomial-time algorithm. In contrast, we show that \mathcal{B} -exact-distance-root problem is among NP-complete problems. After this, we characterize graphs which are the exact-distance square of some bipartite graph and graphs which are the exact-distance square of some triangle-free graph.

Our reduction is from the clique-edge-cover problem defined as follows. Given a graph G, a collection C_1, C_2, \ldots, C_k of its clique subgraphs is said to form k-clique edge cover if each edge of G belongs to at least one C_i , $1 \le i \le k$. The clique-edge-cover problem takes as input a pair (G, k) of a graph G and a positive integer k and outputs YES if G admits a k-clique edge cover, NO otherwise. It is shown in [14] and [23] that the clique-edge-cover problem is an NP-complete problem. Here we show a polynomial time reduction from this problem to the \mathcal{B} -exact-distance-root problem, proving that the problem of deciding if a given graph admits a bipartite exact-distance square root is also NP-hard.

Proof of Theorem 1.2. Note that the problem is in NP since computing exact-distance square of a given (bipartite) graph can be done in polynomial time. To complete the proof, given a pair (G, k) of a connected graph and a positive integer k, we build an auxiliary graph G_k whose order is polynomial in the order of G and k and we show that G admits a k-clique edge cover if and only if G_k admits bipartite exact-distance square root. We note that the assumption on connectivity does not change the nature of the k-clique edge cover problem, because if G consists of two disconnected parts G_1 and G_2 , we only need to consider the problems (G_1, k_1) and $(G_2, k - k_1)$ for all choices of $0 \le k_1 \le k$.

The graph G_k is built from G by first adding a universal vertex to it, i.e, a new vertex u which is joined to all vertices in G, and then adding a disjoint k-clique whose vertices we label c_1, c_2, \ldots, c_k . Clearly the order of G_k is polynomial in terms of the input (G, k). What remains to show is that the graph G_k admits a bipartite exact-distance square root B if and only if G admits a k-clique edge cover.

To prove this claim we first assume that G has a k-clique edge cover C_1, \ldots, C_k . An example of a bipartite exact-distance square root B of G_k is as follows. Vertices of B are $V(G) \cup \{u, c_1, c_2, \ldots, c_k\}$ with $V(G) \cup \{u\}$ forming one part and $\{c_1, c_2, \ldots, c_k\}$ forming the other part. Edges of B consists of $E_B = \{uc_i : 1 \le i \le k\} \cup \{c_iv : v \in C_i, 1 \le i \le k\}$. Let us verify that $G_k = B^{[\sharp^2]}$. An adjacent pair (x, y) of vertices of G must be in clique C_i , thus they are both adjacent to the vertex c_i of

B and hence adjacent in $B^{[\sharp 2]}$. A nonadjacent pair (x,y) of vertices of G do not belong to any clique, and thus have no common neighbor in B, consequently they are not adjacent in $B^{[\sharp 2]}$. As each vertex c_i is adjacent to u (in B), they form a clique in $B^{[\sharp 2]}$. Finally, since G is assumed to be connected, each vertex x of G is incident to some edge and thus belong to some C_j . That implies that xc_ju is path of length 2 in B, concluding that u is adjacent to all vertices x of G in $B^{[\sharp 2]}$. In conclusion we have $G_k = B^{[\sharp 2]}$.

To complete the proof, we assume that there exists a bipartite graph B satisfying $G_k = B^{[\sharp 2]}$. As G is connected and, in G_k , the vertex u is connected to vertices of G, vertices in $V(G) \cup \{u\}$ must all be in the same part of B. On the other hand, each pair $c_i c_j$ of vertices in $\{c_1, c_2, \ldots, c_k\}$ must have a common neighbor which cannot be in $\{c_1, c_2, \ldots, c_k\}$ as it induces a clique in $B^{[\sharp 2]}$. Thus each such pair has a common neighbor in part $V(G) \cup \{u\}$ and hence they form the other part of B. Let $C_i = N_B(c_i) - u$. We claim that $\{C_1, C_2, \ldots, C_k\}$ forms a k-clique edge cover of G. That C_i induces a clique in G_k is consequence of the fact that its elements are vertices from same part of B, thus no two of them are adjacent, but as any two are adjacent to c_i , they are pairwise at distance 2 in B. That any edge xy is in at least one C_i is by the fact that they must be at distance 2 in B and their common neighbor can only be a vertex in $\{c_1, c_2, \ldots, c_k\}$.

Though we have just shown that deciding if a graph has a bipartite exact-distance square root is an NP-complete problem, we provide a characterization of these graphs as it may help in the development of new results or algorithms. This characterization is first guided by the observation that in the exact-distance square of a bipartite graph B there is no connection between vertices in different parts, and that the neighborhood of each vertex in B forms a clique in $B^{[\sharp 2]}$. The exact statement of the characterization, Theorem 3.2, is based on the notion of clique-dual pairs defined as follows. Given a pair F and F' of graphs with no isolated vertices, we say F' is a clique-dual of F if it admits a clique edge cover Cl_1, \ldots, Cl_n labeled by the vertices of F such that each edge of F' belongs to at least one clique and $v_i \sim v_j$ in F if and only if $Cl_i \cap Cl_j \neq \emptyset$. It is not hard to build examples of nonisomorphic clique-duals or graphs which admit no clique-dual. However, the following holds.

Proposition 3.1. Given graphs F and F' if F' is a clique-dual of F, then F is also a clique-dual of F'.

Proof. Let v_1, v_2, \ldots, v_n be the vertices of F and Cl_1, \ldots, Cl_n a set of cliques in F' presenting it as a clique-dual of F. Let $u_1, u_2, \ldots u_k$ be the vertices of F'. Given a vertex u_i of F, let $Cl_{i_1}, \ldots, Cl_{i_l}$ be the set of cliques each of which contains u_i . We claim that the set $\{v_{i_1}, v_{i_2}, \ldots, v_{i_l}\}$ of the vertices in F form a clique Cl'_i . That is because the cliques corresponding to any two of these vertices have at least u_i in common. Let $v_a v_b$ be an edge of F. Then there exist a $u_r \in Cl_a \cap Cl_b$. Hence Cl'_r contains both v_a and v_b . Thus the collection Cl'_i , $i=1,2,\ldots,k$, is a clique edge cover of F. It remains to show that vertices u_i and u_j of F' are adjacent (in F') if and only if $Cl'_i \cap Cl'_j \neq \emptyset$. If $u_i \sim u_j$, then, since Cl_1, \ldots, Cl_n is an edge cover of F', there is a clique, say Cl_1 , that contains both u_i and u_j . Then, by our choice, Cl'_i and Cl'_j both contain the vertex v_1 . For the inverse, assume v_1 is a common element of Cl'_i and Cl'_j . That means u_i and u_j are both in Cl_1 , but then they must be adjacent.

Theorem 3.2. A graph G with no isolated vertex has a bipartite exact-distance square root if and only if it consists of two disjoint parts F and F' such that there are no connection between the two and that F' is a clique-dual of F.

Proof. Given a connected bipartite graph H with X and Y being the vertex sets of the two parts, $H^{[\sharp 2]}$ consists of two connected parts one induced by X and another induced by Y. These two are easily observed to form a clique-dual pair. Thus the only if part of the theorem follows easily.

Now let F and F' be the pair of clique-dual graphs forming G. Assume that v_1, v_2, \ldots, v_n are the vertices of F, and let $u_1, u_2, \ldots u_k$ be the vertices of F'. Furthermore, let Cl_1, \ldots, Cl_n be the cliques of F' providing the clique-dual relation. Let F' be the bipartite graph with v_1, v_2, \ldots, v_n forming vertices of one part and F' and F' forming the vertices of the other part, with F' being adjacent to all F' in F' we claim that F' are adjacent in F' then the clique F' and F' in F' must have a common vertex, say F' and F' in F' and F' are connected to F' and F' and F' and F' are connected to F' and F' and F' and F' are noting

that H is bipartite, they are at distance 2 in H. Conversely, if v_i and v_j are not adjacent in G, then they cannot have a common neighbor in H as otherwise they must belong to the corresponding clique of the common vertex. Thus v_1, v_2, \ldots, v_n induce the component F of G. Next we consider vertices $u_1, u_2, \ldots u_k$. If u_i is adjacent to u_j in G, then they are in a clique Cl_l of F'. Then they have v_l as a common neighbor in H, and, as H is bipartite, they are at distance 2 in H. If u_i and u_j are not adjacent in G, then they cannot have a common neighbor in H, as if a vertex, say v_l , was a common neighbor, then they both must have been in Cl_l , which means they must have been adjacent in G.

We end this section by providing a characterization of exact-distance squares of triangle-free graphs, which has a very similar taste to the one of the previous theorem.

Theorem 3.3. A graph G on vertices $v_1, v_2, \ldots v_n$ admits a triangle-free exact-distance square root if and only if it has a collection of cliques Cl_1, Cl_2, \ldots, Cl_n satisfying the following properties:

- $v_i \notin Cl_i$, for each i
- if $v_i \in Cl_j$, then $v_j \in Cl_i$ for each pair i, j,
- $v_i \sim v_j$ if and only if $Cl_i \cap Cl_j \neq \emptyset$.
- For each $i \in [n]$, and for each pair v_j, v_k of vertices of Cl_i we have $v_j \notin Cl_k$.

Proof. For the easier direction, assume H is a triangle-free exact-distance square root of G, thus, by the definition, V(H) = V(G). It is then enough to take $Cl_i = N_H(v_i)$. Observe that if H is triangle-free, then $N_H(v_i)$ induces a clique in G. If $v_i \sim v_j$ (in G), then in H they are at distance 2. Let x be a common neighbor, then $x \in Cl_i \cap Cl_j$. Conversely, if there is a vertex x in $Cl_i \cap Cl_j$, then v_i and v_j are at distance at most 2 in H, but since H is triangle-free, they are indeed at distance exactly 2 and thus adjacent in G. To check that the last condition holds, note that if v_j and v_k are both neighbors of v_i , since H is triangle-free, v_j is not adjacent to v_k in H and, therefore, $v_i \notin Cl_k$.

For the other direction, let Cl_1, Cl_2, \ldots, Cl_n be a collection of the cliques satisfying the properties. We construct a graph H as follows and show that it is an exact-distance square root of G and that it has no triangle. For the vertices we take V(H) = V(G). For the edges, each vertex v_i is adjacent to all vertices in Cl_i . The first condition implies that H has no loop. The second condition implies that $Cl_i = N_H(v_i)$. The third condition implies that if v_i and v_j are at distance 2 in H, then they are adjacent in G because their common neighbor(s) will be in both Cl_i and Cl_j , thus indeed $H^{[\sharp 2]} = G$. Finally, using the last condition we show that H must be triangle-free. That is because, if v_i is adjacent to vertices v_j and v_k in H (i.e., $v_j, v_k \in Cl_i$), then by the last condition $v_j \notin Cl_k$ and, therefore, by the construction of H, v_j is not adjacent to v_k in H.

4 Characterizing exact-distance squares of trees

In this section we prove Corollary 4.7, a characterization of exact-distance squares of trees. We will use this characterization, in the next section, to provide a polynomial-time algorithm to recognize exact-distance squares of trees.

Theorem 4.1. Let T be a non-trivial tree. Then $T^{[\sharp 2]}$ consists of two connected components each of which is a clique tree.

Proof. Since T is connected and bipartite, $T^{[\sharp 2]}$ consists of two connected components, say T_1 and T_2 , one induced by each part of T. Applying the proof of Theorem 3.2 T_1 is covered by a set of cliques that are labeled by the vertices of T_2 , where the clique corresponding to the vertex v is induced by the neighbors of v in T.

To see that T_1 is a clique-tree, assume (toward a contradiction) that there is cycle in T_1 which does not induce a complete graph and let C be a shortest of all such cycles. Then, on the one hand, C uses at most two vertices from each clique of T_1 as otherwise one can find a shorter cycle, noting moreover that any such a pair of vetices must be consecutive vertices of C. On the other hand, each edge uv of C must be a in one of the selected cliques because it represents a pair of

common nieghbors of a vertex, say x in T_2 . Hence, x is not adjacent to any other vertex of C. Then we consider the cycle C' obtained from C where each edge uv is replaced with the 2-path u-x-v. This cycle C' however must be a cycle of T, contradicting the fact that T is a tree. \square

So among all graphs which are disjoint union of two clique-trees, we aim at distinguishing which are the exact-distance squares of trees. cut-vertices will naturally play a key role, and in particular we will need the following.

Lemma 4.2. A vertex v of tree T is a cut-vertex of $T^{[\sharp 2]}$ if and only if it has at least two non-leaf neighbors in T.

Proof. As $T^{[\sharp 2]}$ is a union of two clique tree, if v is a cut-vertex of $T^{[\sharp 2]}$, then there are at least two blocks B_1 and B_2 such that $v \in B_1 \cap B_2$. Each of these two blocks then corresponds to the set of neighbors of vertices say w_1 and w_2 . These are the two neighbors of v that are not leaves. Conversely, if w_1 and w_2 are two non-leaf neighbors of v, then the cliques B_1 and B_2 corresponding to w_1 and w_2 will become disconnected after removing v.

Corollary 4.3. If $v \in T^{[\sharp 2]}$ is in k blocks of $T^{[\sharp 2]}$, then v has at least k neighbours in T.

Let W be a clique-tree. We define the *canonical tree* of W, denoted, T_W as follows. For each block B in W we create a new vertex v_B and set $V(T_W) = V(W) \cup \{v_B | B \text{ is a block of } W\}$, and $E(T_W) = \{\{u, v_B\} | B \text{ is a block of } W \text{ and } u \in B\}$. If v_B is the vertex in T_W corresponding to the block B of W, then we say that v_B arises from B in T_W . We first show that these graphs are indeed trees.

Lemma 4.4. Let W be a clique-tree. Then T_W is a tree.

Proof. Let $\{u_1, ..., u_n\}$ be the vertices of W and $\{B_1, ..., B_m\}$ its blocks. Since W is connected it is not hard to see that T_W is connected. Now, towards a contradiction, we assume that T_W has a cycle. Let C be a shortest cycle in T_W . The cyclic ordering of the vertices of C alternates in the following form: $u_{i_1}v_{B_{j_1}}u_{i_2}v_{B_{j_2}}...u_{i_k}v_{B_{j_k}}u_{i_1}$. It follows that $u_{i_1}u_{i_2}...u_{i_k}u_{i_1}$ is cycle of W, but then they are in the same block, contradicting that C is a cycle of T_W .

We pause briefly to reap the following characterization of clique-trees.

Theorem 4.5. A graph is a clique-tree if and only if it is isomorphic to a component of the exact-distance square of some tree.

Proof. It is not hard to see that every clique-tree W is a component of $T_W^{[\sharp 2]}$ (and, by the previous lemma, T_W is a tree). The other direction is given by Theorem 4.1.

We now want to tell whether the disjoint union of two given clique-trees W_1 and W_2 is the exact-distance square of some tree. We would like to assign to each clique of W_1 a vertex v in W_2 such that the clique would represent the neighborhood of v in a tree. This, of course, is reminiscent of the way we construct the canonical tree of a clique-tree. Indeed, if we consider the exact-distance square of T_{W_1} , one of its components will be W_1 , and if the other one turns out to be isomorphic to W_2 , then we can immediately tell that W_1 and W_2 form the exact-distance square of some tree. But it might happen that W_1 and W_2 form the exact-distance square of some tree but W_1 is not isomorphic to any component of $T_{W_2}^{[\sharp 2]}$, and W_2 is not isomorphic to any component of $T_{W_1}^{[\sharp 2]}$ (see Figure 1, for an example). In this case, however, the component of $T_{W_1}^{[\sharp 2]}$ which is not W_1 will always be a subgraph of W_2 . In such a case if we find an adequate isomorphism from this component to some subgraph of W_2 , then we will be able to "complete" (through Procedure 1) the canonical tree of W_1 into a tree exact-distance square root of the union of W_1 and W_2 . What we mean by an adequate isomorphism is made explicit in the theorem below, which is the last step towards our characterization of exact-distance squares of trees. Here, given a subset S of the vertices of graph G, the set of cut-vertices of G in S is denoted by CV(S).

Theorem 4.6. Let G be a disjoint union of two clique-trees W_1 and W_2 . Let \hat{W}_2 be the component of $T_{W_1}^{[\sharp 2]}$ which is not W_1 . Then there exists a tree T such that $T^{[\sharp 2]} = G$ if and only if there is an isomorphism φ of \hat{W}_2 to a subgraph of W_2 satisfying the following two conditions:

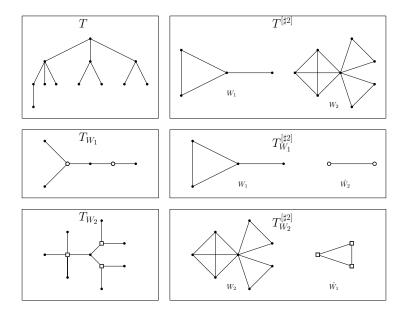


Figure 1: A tree T and its exact-distance square with components W_1 and W_2 . Here W_1 is not isomorphic to any component of $T_{W_1}^{[\sharp 2]}$, and W_2 is not isomorphic to any component of $T_{W_1}^{[\sharp 2]}$.

- (1) For every vertex $v \in \hat{W}_2$ we have that $d_{T_{W_1}}(v)$ is at least the number of blocks to which $\varphi(v)$ belongs in W_2
- (2) If we have $x \in CV(W_2)$, then we have $x \in \varphi(\hat{W_2})$

A key element of our proof of this theorem is Procedure 1, which given an isomorphism satisfying conditions (1) and (2) "completes" T_{W_1} into a tree T having G as its exact-distance square. Before going into the proof let us exemplify how this algorithm works. In Figure 2 we have a graph G which is the disjoint union of two clique trees W_1 and W_2 . Let us assume that this graph is given as an input for Procedure 1, together with T_{W_1} and an isomorphism φ satisfying the conditions of the theorem. The component W_2 has exactly one cutvertex called x. The preimage of x through φ is v. (Note that w could not be the preimage of x, because otherwise Condition (1) of the theorem would not be satisfied). In the proof, for a block B we let A_B be the set of the vertices in B which have no preimage by φ . In W_2 the only block that is considered in the second for loop is the block that contains y (for $y \in B \setminus (A_B \cup \{x\}) \neq \emptyset$ if B is that block). This loop creates a new tree T from T_{W_1} by adding each vertex of the block of y that does not have a preimage, (in this case just a_1) and making it adjacent to z. The other two blocks of W_2 are considered in two subsequent iterations of the third for loop, and the image shows how the tree T is updated in this iterations. Note that the final tree obtained satisfies $T^{[\sharp 2]} = G$.

Proof. We first assume that there exists T such that $T^{[\sharp 2]} = G$. Consider an arbitrary vertex $v \in V(\hat{W}_2)$. This vertex can be seen as arising in T_{W_1} from a block B_v of W_1 .

Since G is exact distance square of a bipartite graph (T), and following Theorem 3.2, W_1 and W_2 are clique-dual. Thus there exists a vertex x in W_2 such that $B_v = W_1[N_T(x)]$, noting that this set is uniquely determined because T is a tree. Let

$$S = \{x \in V(W_2) \mid \exists v \in \hat{W_2} \text{ which arises from } W_1[N_T(x)] \text{ in } T_{W_1}\}.$$

We define $\varphi: V(\hat{W}_2) \to S$ such that

$$\varphi(v) = x$$
 if and only if v arises from $W_1[N_T(x)]$ in T_{W_1} .

Since a block is induced by the neighborhood of a unique vertex, φ is well defined and is a bijection.

We first show that φ is an isomorphism. Having $uv \in E(\hat{W}_2)$ is equivalent to having two blocks B_u and B_v in W_1 , such that u and v arise in T_{W_1} from B_u and B_v , respectively, and satisfy $B_u \cap B_v \neq \emptyset$. But B_u and B_v are induced in W_1 by the neighborhood in T of $\varphi(u)$ and $\varphi(v)$, respectively, and if these two neighborhoods intersect, then we have $\varphi(u)\varphi(v) \in E(W_2)$. So $uv \in E(\hat{W}_2)$ is equivalent to $\varphi(u)\varphi(v) \in E(W_2)$.

To show we have (1), let $v \in V(\hat{W}_2)$. Notice that $d_{T_{W_1}}(v) = |V(B_v)|$, where B_v is the block in W_1 such that v arises from B_v in T_{W_1} . By definition of φ , $B_v = W_1[N_T(\varphi(v))]$. This easily gives $d_T(\varphi(v)) = |V(\hat{B}_v)|$. Since we have $d_{T_{W_1}}(v) = d_T(\varphi(v))$, by Corollary 4.3 we obtain (1). To prove (2) we take a vertex $x \in CV(W_2)$. Notice that the neighborhood of x in T induces a block B in W_1 , and then there exists a vertex $v_B \in \hat{W}_2$ which arises from B in T_{W_1} . Then, by definition of φ , we have that $\varphi(v_B) = x$.

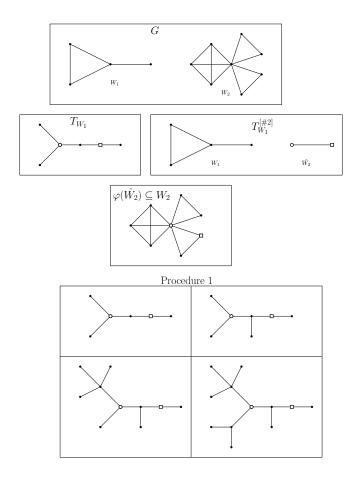


Figure 2: Constructing, through Procedure 1, a tree which is the exact-distance square root of a given graph G

For the other direction, we assume that there exists an isomorphism φ of \hat{W}_2 to a subgraph of $V(W_2)$ which satisfies (1) and (2). Then starting from T_{W_1} , we construct a tree T such that $T^{[\sharp 2]} = G$.

Notice that since φ is an isomorphism, and W_2 and \hat{W}_2 are clique-trees, we have $\varphi(\text{CV}(\hat{W}_2)) \subseteq \text{CV}(W_2)$. First we consider the case where W_2 has no cut-vertex. In this case \hat{W}_2 has no cut-vertex either. Then W_2 and \hat{W}_2 have only one block and $|V(\hat{W}_2)| \leq |V(W_2)|$. Let $w \in W_1$ be the unique vertex whose neighborhood in T_{W_1} induces \hat{W}_2 . We add to T_{W_1} all the vertices of $W_2 \setminus \varphi(\hat{W}_2)$ as leaf-neighbours of w. The new tree satisfies that its exact-distance square is isomorphic to G.

Suppose then that W_2 has at least one cut-vertex. By (2) we have that for any $x \in CV(W_2)$ there exists $v \in \hat{W}_2$ such that $\varphi(v) = x$. For every block B of W_2 we let $A_B = \{w \in B | w \in W_2 \setminus \varphi(\hat{W}_2)\}$, that is, A_B is the set of the vertices in B each of which does not have a preimage by φ .

Based on the notation, we now introduce Procedure 1 using which we can build the tree T

Procedure 1 EXACT-DISTANCE SQUARE ROOT TREE COMPLETION

```
Input: T_{W_1}, G, \varphi as in Theorem 4.6
Output: T tree such that T^{[\sharp 2]} \cong G
 1: F \leftarrow \emptyset
 2: T \leftarrow T_{W_1}
 3: for x \in CV(W_2) do
          v \leftarrow \varphi^{-1}(x)
 4:
          for B block in W_2 such that x \in B and B \setminus (A_B \cup \{x\}) \neq \emptyset do
 6:
                Let y \in B \setminus (A_B \cup \{x\})
                w \leftarrow \varphi^{-1}(y)
 7:
                Let z \in T be such that z \in N_{T_{W_1}}(v) \cap N_{T_{W_1}}(w)
 8:
                if z \notin F then
 9:
                     V(T) \leftarrow V(T) \cup A_B
10:
                     E(T) \leftarrow E(T) \cup \{az | a \in A_B\}
11:
                     F \leftarrow F \cup \{z\}
12:
                end if
13:
          end for
14:
          for B block in W_2 such that x \in B and B \setminus (A_B \cup \{x\}) = \emptyset do
15:
               Let h \in N_{T_{W_1}}(v) \setminus F

V(T) \leftarrow V(T) \cup A_B
16:
17:
                E(T) \leftarrow E(T) \cup \{ah | a \in A_B\}
18:
                F \leftarrow F \cup \{h\}
19:
          end for
20:
21: end for
22: return T
```

Consider $x \in \mathrm{CV}(W_2)$ and let v be its preimage by φ . In the case where B satisfies $B \setminus (A_B \cup \{x\}) \neq \emptyset$ we take $y \in B \setminus (A_B \cup \{x\})$ with its preimage w. Since φ is an isomorphism we have that $vw \in E(\hat{W}_2)$ and then we can take the unique vertex $z \in N_{T_{W_1}}(v) \cap N_{T_{W_1}}(w)$. If $z \notin F$ we add the vertices of A_B to T, each as a leaf-neighbor of z. If T was already a tree, this operation clearly keeps it so: indeed, since we must have $z \in V(W_1)$, in this case we only add leaves to a vertex of T_{W_1} .

Observe that for the chosen vertex x, and for each block that contains x, the procedure will add at most one vertex to F. Then, by condition (1) of the theorem, there is always a vertex $h \in N_{T_{W_1}}(v) \setminus F$ in the case when $B \setminus (A_B \cup \{x\}) = \emptyset$. To this vertex h we join the vertices of A_B as leaves. Since we have $x \in \mathrm{CV}(W_2) \subseteq V(W_2)$ and $h \in N_{T_{W_1}}(v)$, we must have $h \in V(W_1)$. Thus, again, all we do in the third **for** loop is add leaves to a vertex of T_{W_1} . Altogether, the output T is indeed a tree. Moreover, since we assume $\mathrm{CV}(W_2) \neq \emptyset$, we have that every block in W_2 contains at least one cut-vertex, so in this process we add to T_{W_1} all the vertices in $W_2 \setminus \varphi(\hat{W}_2)$ as leaves.

To finish the proof, we need to show that $T^{[\sharp 2]}$ is isomorphic to G. We define $\psi: V(T^{[\sharp 2]}) \to V(G)$ such that $\psi(v) = v$ if $v \in V(W_1) \cup V(W_2) \setminus (V(\varphi(\hat{W}_2)))$, or $\psi(v) = \varphi(v)$ if $v \in V(\hat{W}_2)$. Let us see that ψ is an isomorphism. It is clear that ψ is a bijection. Now let $\psi(u)\psi(v) \in E(G)$. There are only 4 possible cases:

Case 1: $\psi(u), \psi(v) \in V(W_1)$. Since T was obtained from T_{W_1} by merely adding leaves to vertices in W_1 , having $\varphi(u)\varphi(v) = uv \in E(W_1)$ is equivalent to $uv \in E(T^{[\sharp 2]})$.

Case 2: $\psi(u), \psi(v) \in V(W_2) \setminus V(\varphi(\hat{W}_2))$. In this case $\varphi(u)\varphi(v) = uv \in E(W_2 \setminus \varphi(\hat{W}_2))$ which is equivalent to that there exists a block B in W_2 such that $u, v \in A_B$. By Procedure 1, this is equivalent to $uv \in E(T^{[\sharp 2]})$.

Case 3: $\psi(u), \psi(v) \in V(\varphi(\hat{W}_2))$. In this case we have $\psi(u)\psi(v) = \varphi(u)\varphi(v) \in E(\varphi(\hat{W}_2))$ and, since φ is an isomorphism, this is equivalent to having uv as an edge in \hat{W}_2 . In turn, this is equivalent to having $uv \in E(T^{[\sharp 2]})$.

Case 4: $\psi(u) \in V(W_2) \setminus V(\varphi(\hat{W}_2))$ and $\psi(v) \in V(\varphi(\hat{W}_2))$. In this case $\psi(u)\psi(v) = u\varphi(v) \in E(W_2)$. This is equivalent to there being a block B in W_2 containing $u\varphi(v)$ and such that $u \in A_B$. But in the algorithm u is added to T as a neighbour of a vertex z which is neighbour of v. In other

words, $u\varphi(v) \in E(W_2)$ is equivalent to $uv \in E(T^{[\sharp 2]})$. The result follows.

Corollary 4.7. A graph is an exact-distance square of some non-trivial tree if and only if it has two components W_1 and W_2 , each of them a clique-tree, such that there exists an isomorphism φ from $T_{W_1}^{[\sharp 2]} \setminus W_1$ to a subgraph of $V(W_2)$ such that

- (1) For every vertex $v \in V(T_{W_1} \setminus W_1)$ we have that $d_{T_{W_1}}(v)$ is at least the number of blocks to which $\varphi(v)$ belongs in W_2
- (2) If we have $x \in CV(W_2)$, then x belongs to the image of φ .

5 Recognizing exact-distance squares of trees

In this section we use the last stated result to prove Theorem 1.3, that is, to give a polynomial-time algorithm to decide, for a given a graph G, if there exists a tree T such that $T^{[\sharp 2]} = G$.

In [19] Matula gave a polynomial-time algorithm to decide if a tree S on n_S vertices is isomorphic to any subtree of a tree T on n_T vertices. We modify "Algorithm A" of his paper to obtain an algorithm which, given a graph G, decides if G has an exact-distance square root which is a tree. We note at the end how this algorithm may also produce one such a tree.

We will first sketch Matula's algorithm and for this we need some definitions and a key result from [19]. For a tree T and $r \in V(T)$, we denote by T[r] the tree T rooted at r. For u, v such that $uv \in E(T)$, we define the $limb\ T[u,v]$ as the maximal subtree of T containing the edge uv in such a way that u is a leaf of the subtree, and where u is assigned as the root. The height of a limb T[u,v] is the largest distance of any vertex of T[u,v] to its root u. For a rooted tree T[u], the $limbs\ of\ T[u]$ are the limbs T[v,w] where v is either u or in between u and w.

Let S and T be trees with $x, y \in V(S)$ and $u, v \in V(T)$. The rooted tree S[x] is isomorphic to the rooted tree T[u] if there is an isomorphism of S to T which takes x into u. An isomorphism of the limb S[x,y] to a limb of T[u,v] is called a *limb embedding* of S[x,y] in T[u,v]. If there is such a limb embedding, we say that S[x,y] can be embedded in T[u,v]. Let $a_1,a_2,...,a_p$ be the neighbors of y in S[x,y]-x, and $b_1,b_2,...,b_q$, the neighbors of v in T[u,v]-u. The highest-limbs matrix associated with S[x,y] and T[u,v] has rows corresponding to the limbs $S[y,a_i]$, $1 \le i \le p$, and columns corresponding to the limbs $T[v,b_j]$, $1 \le j \le q$, and its position $(S[y,a_i],T[v,b_j])$ has value 1 if $S[y,a_i]$ can be embedded in $T[v,b_j]$ and 0 otherwise.

For a 0,1-matrix on $p \times q$ entries, $p \leq q$, a bipartite matching is a set of unit entries no two of which are from the same column or from the same row. A maximum bipartite matching is complete for the rows if there are p unit entry positions in the bipartite matching, one for each row.

The following theorem is central to the subtree-isomorphism algorithm in [19].

Theorem 5.1 (Matula [19]). The limb S[x, y] is isomorphic to a rooted subtree of the limb T[u, v] if and only if the associated highest-limbs matrix has a maximum bipartite matching which is complete for the rows.

To complete the ingredients of Matula's algorithm we need the following definition. The limb embedding matrix M(S[x,y],T) has a row for each of the n_S-1 limbs of the rooted tree S[x,y] and a columns for each of the $2(n_T-1)$ limbs of the unrooted tree T. More specifically, we order the limbs of S[x,y] by non-decreasing height and order the rows accordingly. For all limb pairs S[a,b] of S[x,y] and T[u,v] of T, the entry for the (S[a,b],T[u,v]) position is 1 if S[a,b] can be embedded in T[u,v] and 0 otherwise.

The subtree-isomorphism algorithm from [19] works as follows. Note that deciding if there is a subtree of T isomorphic to S is equivalent to deciding whether the limb S[l,y] rooted at a leaf l of S can be embedded in some limb of T. It is not hard to see that the limb S[l,y] can be embedded in some limb of T if and only if there is an entry of 1 in the last row of the corresponding limb embedding matrix. So we need an efficient way of computing this matrix. For all rows of this matrix corresponding to height-1 limbs of S[l,y], set all entries to 1. Now assuming that the matrix has been computed correctly up until some row, we build the next row, corresponding to a limb, say S' of S[l,y], as follows. For each entry we build the highest-limbs matrix of S' and

T', where T' is the limb of T corresponding to the column of that entry. This matrix only needs information of limbs of smaller height, and thus we can obtain it from the previous rows of the limb embedding matrix. Deciding the value of the entry is then reduced, by Theorem 5.1, to a bipartite matching problem (recall that this can be solved in polynomial-time [13]). Since we only need to solve a quadratic amount of these problems (in terms of $\max\{|V(S)|, |V(T)|\}$), the algorithm runs in polynomial time. In fact, an isomorphism, if it exists, can be recovered in polynomial time, as we shall later mention.

We now state our algorithm, which can be seen as having two stages. Its input is a graph G, and it decides if there exists some tree T such that $T^{[\sharp 2]} = G$.

Stage I. Initialization

In this stage we compute some relevant graphs, as well as important information we will use in the second stage.

- I.1 Decide if G has exactly two components C_1 , C_2 , each a clique-tree. If it does not, then return that there is no tree having G as its exact distance square.
- I.2 For every vertex v in C_2 we store the number $b_{C_2}(v)$ of blocks to which it belongs in C_2
- I.3 From C_1 and C_2 we construct T_{C_1} and T_{C_2}
- I.4 From T_{C_1} we construct $T_{C_1}^{[\sharp 2]}$. Notice that $T_{C_1}^{[\sharp 2]}$ consists of C_1 and another clique-tree \hat{C}_2 . For every vertex v in \hat{C}_2 we store $d_{T_{C_1}}(v)$
- I.5 From \hat{C}_2 we construct $T_{\hat{C}_2}$

Stage II. Obtaining the isomorphism

In this stage we determine if there is an isomorphism from $T_{\hat{C}_2}$ to a subtree of T_{C_2} from which we can construct an isomorphism between \hat{C}_2 and a subgraph of C_2 which satisfies the conditions of Theorem 4.6.

- II.1 Consider $T_{\hat{C_2}}$ as rooted at a leaf l and let y be its (only) neighbor. Order the $|V(T_{\hat{C_2}})|-1$ limbs of $T_{\hat{C_2}}[l,y]$ by non-decreasing height. Create a matrix $M:=M(T_{\hat{C_2}}[l,y],T_{C_2})$ having a row for each limb of $T_{\hat{C}_2}[l,y]$ (the rows ordered according to their corresponding height) and a column for each of the limbs of T_{C_2} . (M plays the role of the limb embedding matrix.)
- II.2 For each limb $T_{\hat{C}_2}[a,b]$ of $T_{\hat{C}_2}[l,y]$ of height 1, and each limb $T_{C_2}[u,v]$ of T_{C_2} set the entry associated with this pair of limbs in M to 1 if either of the following two conditions is satisfied:
 - (i) $a \in V(\hat{C}_2), u \in V(C_2)$ and $d_{T_{C_1}}(a) \ge b_{C_2}(u)$,
 - (ii) $b \in V(\hat{C}_2), v \in V(C_2)$ and $d_{T_{C_1}}(b) \ge b_{C_2}(v)$.

Otherwise set the entry to 0.

- II.3 For h ranging between 2 and the height of $T_{\hat{C}_2}[l,y]$: For each limb $T_{\hat{C}_2}[a,b]$ of $T_{\hat{C}_2}[l,y]$ of height h, and each limb $T_{C_2}[u,v]$ of T_{C_2} , create a matrix $H:=H(T_{\hat{C}_2}[a,b],T_{C_2}[u,v])$, having a row for each neighbor of b in $T_{\hat{C}_2}[a,b]-a$, and a column for each neighbor of v in $T_{C_2}[u,v]-u$ (H plays the role of the highest-limbs matrix.) For each neighbor c of b, $c \neq a$, and each neighbor w of v, $w \neq u$, set the corresponding entry of H to 1 if the $(T_{\hat{C}_2}[b,c],T_{C_2}[v,w])$ -entry of M is 1, and 0 otherwise. Determine a maximum bipartite matching for H. If it is complete for the rows and one of the conditions (i) or (ii) is satisfied, then set the value of the $(T_{\hat{C}_2}[a,b],T_{C_2}[u,v])$ -entry of M to 1. Otherwise set it
- II.4 For each entry of M which is 1 compute the isomorphism associated to it in the following way. If we have preserved the solution to all maximum matching problems for unit entries in M, then we can retrace, starting from the matching corresponding to this entry, the subtree of T_{C_2} isomorphic to $T_{\hat{C}_2}[a,b]$ and the corresponding isomorphism. Note that it is not necessary to store these matchings as they can be computed again from M.

If there is an entry in the last row of M with value 1 such that the associated subtree of T_{C_2} , which is isomorphic to $T_{\hat{C_2}}$, contains all the cut-vertices of C_2 , then return that there is a tree having G as its exact-distance square. Otherwise, return that there is no such a tree.

To see that Stage I can be performed in polynomial time, it helps to bear in mind that the blocks and cut-vertices of a graph can be computed in quadratic time [24]. Stage II can be performed in polynomial time since the number of bipartite matching problems we have to solve is at most quadratic in the number of vertices of G.

Now we have to check the correctness of this algorithm. Before that we need a couple of lemmas.

Lemma 5.2. Let C and D be two clique-trees. If $\varphi: T_C \to S \subseteq T_D$ is an isomorphism such that $\varphi(V(T_C) \cap V(C)) \subseteq V(S) \cap V(D)$, then $\varphi(C) \subseteq V(D)$ and, moreover, the mapping $\psi: C \to D[\varphi(C)]$ defined by $\psi(v) = \varphi(v)$ is an isomorphism of the corresponding clique-trees.

Proof. Let $v \in C$. By definition of T_C we have that $v \in T_C$. By hypothesis we have that $\varphi(v) \in V(D)$.

Now let us show that ψ is an isomorphism. Clearly this function is a bijection. Let us see that it is an isomorphism, by showing that $uv \in E(C)$ is equivalent to $\varphi(u)\varphi(v) \in D$. It is clear that $uv \in E(C)$ if and only if there exists some $w \in V(T_C) \setminus V(C)$ such that uwv is a path in T_C . But since φ is an isomorphism this is also equivalent to having $\varphi(u)\varphi(w)\varphi(v)$ as a path in S with $\varphi(w) \in S \setminus V(D)$. And in turn this is equivalent to having $\varphi(u)\varphi(v) \in D$, as desired.

Let G be a graph with two components C_1 and C_2 such that each of them is a clique-tree. Let \hat{C}_2 be the component of $T_{C_1}^{[\sharp 2]}$ which is not C_1 . We say a limb $T_{\hat{C}_2}[a,b]$ can be well embedded in $T_{C_2}[u,v]$ if $T_{\hat{C}_2}[a,b]$ can be embedded in $T_{C_2}[u,v]$ through an isomorphism which maps each vertex $s \in V(T_{\hat{C}_2}[a,b]) \cap V(\hat{C}_2)$ to a vertex $f_s \in V(C_2)$ such that $d_{T_{C_1}}(s) \geq b_{C_2}(f_s)$. We say that an isomorphism between $T_{\hat{C}_2}$ and a subtree of T_{C_2} is a good isomorphism if each vertex $s \in V(T_{\hat{C}_2}) \cap V(\hat{C}_2)$ is mapped to a vertex $f_s \in V(C_2)$ such that $d_{T_{C_1}}(s) \geq b_{C_2}(f_s)$. We say that a good isomophism is perfect if the subtree of T_{C_2} to which $T_{\hat{C}_2}$ is mapped contains all the cut-vertices of C_2 .

Our final ingredient is an analogue of Theorem 5.1.

Lemma 5.3. Let $h \geq 2$ be an integer. Assume that the entries of M have been computed in such a way that for a limb of $T_{\hat{C}_2}[l,y]$ of height h-1 and a limb of T_{C_2} , the position of M corresponding to these limbs is 1 if and only if the limb of $T_{\hat{C}_2}[l,y]$ can be well embedded in that of T_{C_2} . A limb $T_{\hat{C}_2}[a,b]$ of $T_{\hat{C}_2}[l,y]$ of height h can be well embedded to a limb $T_{C_2}[u,v]$ of $T_{C_2}[u,v]$ if and only if the associated matrix $H:=H(T_{\hat{C}_2}[a,b],T_{C_2}[u,v])$ has a maximum bipartite matching which is complete for the rows and one of the conditions (i) and (ii) of II.2 is satisfied.

Proof. First we assume that $T_{\hat{C}_2}[a,b]$ can be well embedded to $T_{C_2}[u,v]$. This implies that there is an isomorphism φ from $T_{\hat{C}_2}[a,b]$ to $T_{C_2}[u,v]$ which is good and, in particular, maps a to u. If we have $a \in V(\hat{C}_2)$, this tells us that $u \in V(C_2)$ and $d_{T_{C_1}}(a) \geq b_{C_2}(u)$, in other words, (i) is satisfied. If instead we have $b \in V(\hat{C}_2)$, then we have that (ii) is satisfied.

Recall that the entries of the matrix H are filled using the information of the matrix M for limbs of $T_{\hat{C}_2}[l,y]$ of height h-1. For each neighbor c of b in $T_{\hat{C}_2}[a,b]-a$ we have that $T_{\hat{C}_2}[b,c]$ can be embedded to $T_{\hat{C}_2}[v,\varphi(c)]$. This and our assumption on M implies that the $(c,\varphi(c))$ -entry of H is 1. Since φ is an isomorphism, we have that for each row in H associated to a neighbor of b in $T_{\hat{C}_2}[a,b]-a$ we have a different column in H with a unit entry, i.e., H has a maximum bipartite matching which is complete for the rows.

For the other direction, notice that our assumption on M implies that if H has a maximum bipartite matching which is complete for the rows, then for each neighbor c_i of b in $T_{\hat{C}_2}[a,b]-a$ there exists a good isomorphism ϕ_i of $T_{\hat{C}_2}[b,c_i]$ to $T_{C_2}[v,\phi_i(c_i)]$. We define ϕ such that $\phi(a)=u$ and $\phi(x)=\phi_i(x)$ for every $x\in V(T_{\hat{C}_2}[b,c_i])$ and every neighbor c_i of b in $T_{\hat{C}_2}[a,b]-a$. Notice that ϕ is an isomorphism of $T_{\hat{C}_2}[a,b]$ to a limb of $T_{C_2}[u,v]$, in other words, $T_{\hat{C}_2}[a,b]$ can be embedded to $T_{C_2}[u,v]$. Moreover, if one of (i) and (ii) is satisfied, it follows that this isomorphism is good. \Box

Theorem 5.4. Stages I and II correctly decide if the input graph G admits an exact-distance square root which is a tree.

Proof. We first show that, once Stage I has checked that G has two components C_1 and C_2 , each a clique-tree, it is enough for Stage II to decide if $T_{\hat{C}_2}$ has a perfect isomorphism to a subgraph of T_{C_2} . Indeed, if there is one such isomorphism φ , then by Lemma 5.2 (with $C = \hat{C}_2$ and $D = C_2$) we have an isomorphism $\psi \colon V(\hat{C}_2) \to C_2[\varphi(\hat{C}_2)]$ which, since φ is perfect, satisfies the conditions of Theorem 4.7, and guarantees the existence of a tree exact-distance square root. For the converse, if there is a tree exact-distance square root, then Theorem 4.7 guarantees the existence of an isomorphism from $V(\hat{C}_2)$ to $V(C_2)$ which can be easily extended to a perfect isomorphism from $T_{\hat{C}_2}$ to a subgraph of T_{C_2} .

Now notice that deciding if $T_{\hat{C}_2}$ has a perfect isomorphism to a subgraph of T_{C_2} is equivalent to deciding whether the limb $T_{\hat{C}_2}[l,y]$ rooted at a leaf l of $T_{\hat{C}_2}$ can be well embedded in some limb of T_{C_2} which contains all the cut-vertices of C_2 .

We will show, by induction on h, that steps II.2 and II.3 compute M in such a way that for a limb $T_{\hat{C}_2}[a,b]$ of $T_{\hat{C}_2}[l,y]$ of height h and a limb $T_{C_2}[u,v]$ of $T_{C_2}[u,v]$ of $T_{C_2}[u,v]$ of $T_{\hat{C}_2}[a,b]$ can be well embedded in $T_{C_2}[u,v]$. Assuming this, and having computed all such entries, in step II.4 for each 1-entry of the last row the algorithm decides if all the cut-vertices are in the limb of $T_{C_2}[u,v]$. When that is the case, then we have an exact-distance square root of G which is a tree. Otherwise there is no such a root. This verifies the correctness of the algorithm.

To prove the claim by induction, first for the base of induction, let $T_{\hat{C}_2}[a,b]$ be a limb of $T_{\hat{C}_2}[l,y]$ of height h=1. Note that $T_{\hat{C}_2}[a,b]$ can be embedded in any limb of T_{C_2} , and that one of the conditions II.2.(i) and II.2.(ii) is satisfied if and only if $T_{\hat{C}_2}[a,b]$ can be well embedded in the limb of T_{C_2} .

For the main step of induction, assume the entries of M have been computed preserving the desired property for all rows corresponding to limbs of $T_{\hat{C}_2}[l,y]$ of height at most h-1 for some $h \geq 2$. Let $T_{\hat{C}_2}[a,b]$ be a limb of $T_{\hat{C}_2}[l,y]$ of height h and let $T_{C_2}[u,v]$ be a limb of T_{C_2} . Consider the matrix $H:=H(T_{\hat{C}_2}[a,b],T_{C_2}[u,v])$ associated to these limbs. Note that the limbs $T_{\hat{C}_2}[b,c]$ of $T_{\hat{C}_2}[a,b]$, where $c \neq a$ is a neighbor of b, are also limbs of $T_{\hat{C}_2}[l,y]$ having height at most h-1. Similarly, the limbs $T_{C_2}[v,w]$ of T_{C_2} , where $w \neq u$ is a neighbor of v, are also limbs of T_{C_2} . Hence, the information needed to fill the entries of H is already available in the previously computed portion of M. Now step II.3 determines a maximum matching for H and, by Lemma 5.3, $T_{\hat{C}_2}[a,b]$ can be well embedded in $T_{C_2}[u,v]$ if and only if the matching is complete for the rows and one of conditions (i) or (ii) (of II.2) is met. Since this step puts a 1 in the entry of M corresponding to $T_{\hat{C}_2}[a,b]$ and $T_{C_2}[u,v]$ if and only if the matching is complete for the rows and one of conditions (i) and (ii) are met, this entry of M is computed in a way that preserves the desired property. \square

At the start of this proof we saw that once our algorithm has decided that there is a perfect isomorphism from $T_{\hat{C}_2}$ to a subgraph of T_{C_2} , then from this isomorphism we can obtain, through Lemma 5.2, an isomorphism satisfying the conditions of Theorem 4.7. From this isomorphism, we can obtain a corresponding tree exact-distance square root by using the procedure given in the proof of Theorem 4.6.

6 Tree exact-distance square roots are not unique

In this section, we prove Theorem 1.4, i.e., for every $m \ge 2$ we give a graph with at least m! nonisomorphic exact-distance square roots each of which is a tree.

Proof of Theorem 1.4. Let $S=(n_1,n_2,...,n_m)$ be a sequence of m positive integers such that $1 < n_1 < n_2 < ... < n_m$. We define the graph G_S with two connected components, as follows. For the first component we take a copy of K_m , with vertices $v_1,...,v_m$, and a copy of each of $K_{n_1-1},...,K_{n_m-1}$. Then, for each $1 \le i \le m$, we make v_i adjacent to all the vertices of K_{n_i-1} (forming a K_{n_i}). The other component is formed by taking a copy of the first component and contracting all the vertices $v_1,...,v_m$, into one. See Figures 3 and 4 for illustrations.

Now we claim that there exist at least m! nonisomorphic trees all of which have G_S as their exact-distance square. Let $L=(l_1,...,l_m)$ be a permutation of $n_1,n_2,...,n_m$; we are going to construct a tree for this permutation. First, take a vertex v_1^0 with m neighbours $v_1^1,...,v_m^1$. Then for each $i \in \{1,...,m\}$, we make v_i^1 adjacent to $n_i - 1$ new vertices $v_{i,2}^2,...,v_{i,n_1}^2$. Finally, to $v_{i,1}^2$ we

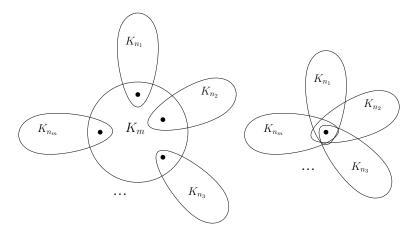


Figure 3: The graph G_S

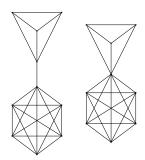


Figure 4: G_S for the sequence S=(4,6)

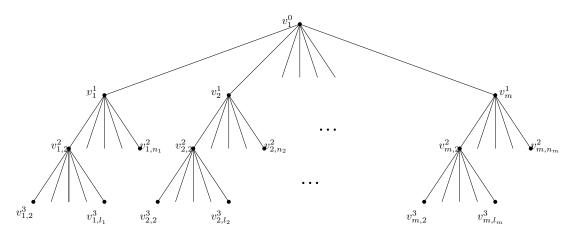


Figure 5: The tree T_L

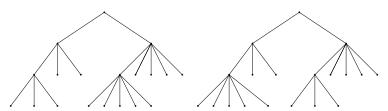


Figure 6: Two trees which have G_S , the graph from Figure 4, as their exact-distance square

connect l_i-1 new vertices $v_{i,2}^3,...,v_{i,l_i}^3$. Let T_L be the tree obtained (see Figure 5). It is not hard to see that the exact-distance square of T_L is isomorphic to G_S , and that if $L' \neq L$ is a permutation

Acknowledgment. We would like to thank Pierre Le Bodic for discussions on an early stage of this project. The project has received funding from the following grants. FONDECYT/ANID Iniciación en Investigación Grant 11201251, Programa Regional MATH-AMSUD MATH210008, ANR-France project HOSIGRA (ANR-17-CE40-0022), National Natural Science Foundation of China (Grant Nos. 12131013, 11601430), and Guangdong Basic & Applied Basic Research Foundation (Grant No. 2022A1515010899).

References

- [1] Ahlam Almulhim. Estimating Low Generalized Coloring Numbers of Planar Graphs. PhD thesis, Arizona State University, 2020.
- [2] Nicolas Bousquet, Louis Esperet, Ararat Harutyunyan, and Rémi de Joannis de Verclos. Exact distance colouring in trees. *Combinatorics, Probability and Computing*, 28(2):177–186, 2019.
- [3] Boštjan Brešar, Nicolas Gastineau, Sandi Klavžar, and Olivier Togni. Exact distance graphs of product graphs. *Graphs and Combinatorics*, 35(6):1555–1569, 2019.
- [4] Guillaume Ducoffe. Finding cut-vertices in the square roots of a graph. *Discrete Applied Mathematics*, 257:158–174, 2019.
- [5] Zdeněk Dvořák, Benjamin Moore, and Abhiruk Lahari. Square roots of nearly planar graphs. arXiv preprint arXiv:2205.12764, 2022.
- [6] Babak Farzad and Majid Karimi. Square-root finding problem in graphs, a complete dichotomy theorem. arXiv preprint arXiv:1210.7684, 2012.
- [7] Babak Farzad, Lap Chi Lau, Van Bang Le, and Nguyen Ngoc Tuy. Complexity of finding graph roots with girth conditions. *Algorithmica*, 62(1):38–53, 2012.
- [8] Florent Foucaud, Hervé Hocquard, Suchismita Mishra, Narayanan Narayanan, Reza Naserasr, Eric Sopena, and Petru Valicov. Exact square coloring of subcubic planar graphs. *Discrete Applied Mathematics*, 293:74–89, 2021.
- [9] Florent Foucaud, Suchismita Mishra, Narayanan Narayanan, Reza Naserasr, and Petru Valicov. Cliques in exact distance powers of graphs of given maximum degree. *Procedia Computer Science*, 195:427–436, 2021.
- [10] Dennis P. Geller. The square root of a digraph. *Journal of Combinatorial Theory*, 5(3):320–321, 1968.
- [11] Petr A Golovach, Pinar Heggernes, Dieter Kratsch, Paloma T. Lima, and Daniël Paulusma. Algorithms for outerplanar graph roots and graph roots of pathwidth at most 2. *Algorithmica*, 81(7):2795–2828, 2019.
- [12] Jan van den Heuvel, H.A. Kierstead, and Daniel A. Quiroz. Chromatic numbers of exact distance graphs. *Journal of Combinatorial Theory, Series B*, 134:143–163, 2019.
- [13] John E. Hopcroft and Richard M. Karp. An $n^{5/2}$ algorithm for maximum matchings in bipartite graphs. 12th Annual Symposium on Switching and Automata Theory (swat 1971), pages 122–125, 1971.
- [14] L.T. Kou, L.J. Stockmeyer, and C.K. Wong. Covering edges by cliques with regard to keyword conflicts and intersection graphs. Comm. ACM, 21:135–139, 1978.
- [15] Hoang La and Kenny Štorgel. 2-distance, injective, and exact square list-coloring of planar graphs with maximum degree 4. arXiv preprint arXiv:2205.07968, 2022.

- [16] Lap Chi Lau. Bipartite roots of graphs. ACM Transactions on Algorithms, 2(2):178–208, 2006.
- [17] Lap Chi Lau and Derek G. Corneil. Recognizing powers of proper interval, split, and chordal graphs. SIAM Journal on Discrete Mathematics, 18(1):83–102, 2004.
- [18] Yaw-Ling Lin and Steven S. Skiena. Algorithms for square roots of graphs. SIAM Journal on Discrete Mathematics, 8(1):99–118, 1995.
- [19] David W. Matula. Subtree isomorphism in $O(n^{5/2})$. Annals of Discrete Mathematics, 2:91–106, 1978.
- [20] Rajeev Motwani and Madhu Sudan. Computing roots of graphs is hard. Discrete Applied Mathematics, 54(1):81–88, 1994.
- [21] Arnar Mukhopadhyay. The square root of a graph. Journal of Combinatorial Theory, 2(3):290–295, 1967.
- [22] Jaroslav Nešetřil and Patrice Ossona de Mendez. Sparsity: graphs, structures, and algorithms, volume 28. Springer Science & Business Media, 2012.
- [23] James Orlin. Contentment in graph theory: Covering graphs with cliques. *Proc. of the Koninklijke Nederlandse Academie van Wetenschappen, Amsterdam, Series A.*, 80:406–424, 1977.
- [24] Keith Paton. An algorithm for the blocks and cutnodes of a graph. Commun. ACM, 14(7):468–475, jul 1971.
- [25] Priyamvada and B.S. Panda. Exact square coloring of certain classes of graphs: Complexity and algorithms. Theoretical Computer Science, 932:84–101, 2022.
- [26] Daniel A. Quiroz. Colouring exact distance graphs of chordal graphs. *Discrete Mathematics*, 343(5):111769, 2020.
- [27] Ian C. Ross and Frank Harary. The square of a tree. The Bell System Technical Journal, 39(3):641–647, 1960.