

#### Overview of physical dosimetry methods for triage application integrated in the new European network RENEB

Francois Trompier, Céline Bassinet, Marion Baumann, Emanuela Bortolin, Christopher I Burbidge, Cinzia de Angelis, Sara Della Monaca, Paola Fattibene, Kai Rothkamm, Rachel Smith, et al.

#### ▶ To cite this version:

Francois Trompier, Céline Bassinet, Marion Baumann, Emanuela Bortolin, Christopher I Burbidge, et al.. Overview of physical dosimetry methods for triage application integrated in the new European network RENEB. 4th European IRPA Congress, Jun 2014, Genève, Switzerland. ,  $10.13140/{\rm RG}.2.2.20057.26725$ . hal-04096431

#### HAL Id: hal-04096431 https://cnrs.hal.science/hal-04096431


Submitted on 12 May 2023  $\,$ 

**HAL** is a multi-disciplinary open access archive for the deposit and dissemination of scientific research documents, whether they are published or not. The documents may come from teaching and research institutions in France or abroad, or from public or private research centers.

L'archive ouverte pluridisciplinaire **HAL**, est destinée au dépôt et à la diffusion de documents scientifiques de niveau recherche, publiés ou non, émanant des établissements d'enseignement et de recherche français ou étrangers, des laboratoires publics ou privés.



Distributed under a Creative Commons Attribution - NonCommercial - NoDerivatives 4.0 International License



# Overview of physical dosimetry methods for triage application integrated in the new European network RENEB

F. Trompier<sup>1</sup>, C. Bassinet<sup>1</sup>, M. Baumann<sup>1</sup>, E. Bortolin<sup>2</sup>, C. Burbidge<sup>3</sup>, C. De Angelis<sup>2</sup>, S Della Monaca<sup>2</sup>, P. Fattibene<sup>2</sup>, K. Rothkamm<sup>4</sup>, R. Smith<sup>4</sup>, A. Wieser<sup>5</sup>, C. Woda<sup>5</sup>

- 1. Institut de Radioprotection et de Sûreté Nucléaire, France (IRSN)
- 2. Istituto Superiore di Sanità, Italy (ISS)
- 3. Campus Tecnológico e Nuclear, Instituto Superior Técnico, Universidade Técnica de Lisboa, Portugal
- 4. Public Health England, Centre for Radiation, Chemical and Environmental Hazards, UK (PHE)
- 5. Helmholtz Zentrum München, Germany (HMGU)


### Introduction -

Over the last years, the risk of a large scale radiological event has markedly increased. This includes possible accidents in nuclear facilities but also potential terrorist attacks against key facilities or civil targets. In both contexts, retrospective dosimetry is an essential tool to estimate an actual absorbed dose. Thus, individuals, who need extensive medical care due to severe irradiation can be identified among people who have not received high doses of ionizing radiation. In such large-scale radiological scenarios the capacity of single or few retrospective dosimetry laboratories will be overcharged. As a consequence networking has been recognized as a sensible and important element of emergency response strategy. Now a European Network of retrospective dosimetry is on the way to being realized. In addition of biodosimetry techniques, retrospective dosimetry techniques such EPR spectroscopy or luminescence has been considered. These techniques are applied on materials found in mobile phones (LCD glass, touch screen, electronic components) providing possibility of a dose estimation for a large part of the population.

# **RENEB** objectives


RENEB aims to establish a sustainable European network in restrospective dosimetry. A total of 23 organisations from 16 European countries will cooperate to guarantee the highest efficiency in the processing and scoring of biological samples and measurements of mobile phone components for fast, reliable results implemented in the EU emergency management. RENEB involves for the moment 3 laboratories for EPR dosimetry and 5 for TL/OSL dosimetry. At the end of the project, more laboratories would be recruited to constitute a network with reinforced measurements capacity. Other types of materials or techniques could also be considered within the RENEB project.

#### Materials and methods

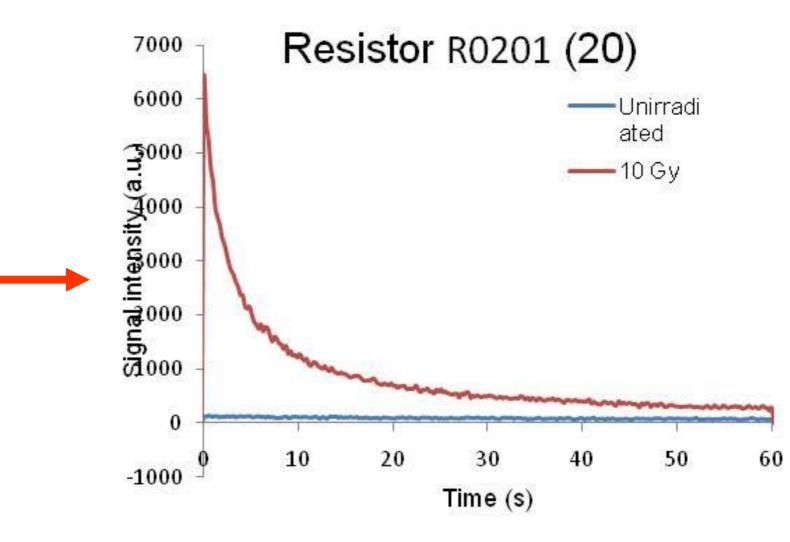




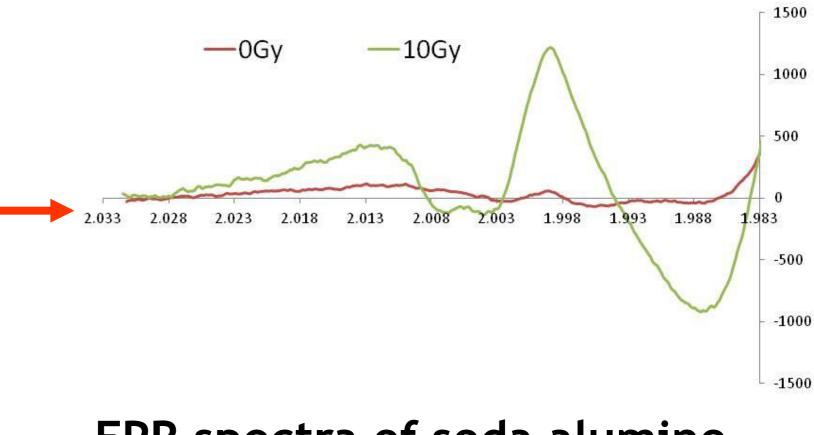
Electronic components (EC) from electronics board of mobile phone (resistor, capacitor, inductor)




TL/OSL reader



OSL readout curves



EPR spectra of soda alumino silicate glass

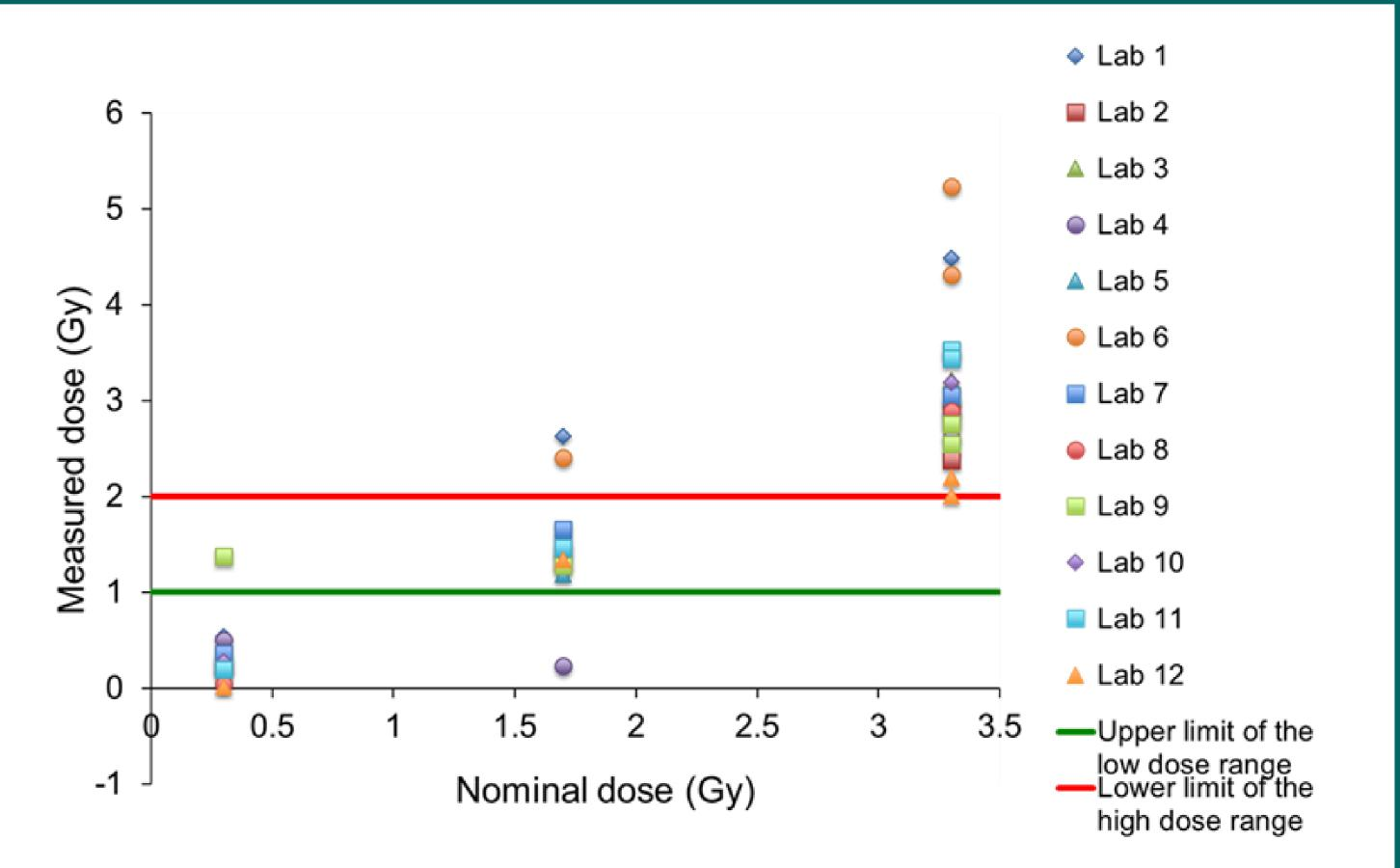


Mineral glass from LCD or from touch screen of smart phone

EPR spectrometer

## **Results and conclusions**

European exercises for EPR and OSL techniques have been recently organized under the umbrella of the EC projects Multibiodose (Multi-disciplinary biodosimetric tools to manage high scale casualties) and RENEB, utilising the technical approaches developed in the Multibiodose project. These exercises have involved most of the European laboratories of retrospective dosimetry (12 labs for EPR and 12 for OSL), which are already constituted as a research network through the Working Group 10 'Retrospective Dosimetry' of the European Radiation Dosimetry Group (EURADOS). The results have demonstrated the possibility to correctly discriminate the different dose categories of triage (0-1 Gy, 1-2 Gy and above 2 Gy), as well as the possibility to use competences and capacities of these European laboratories in an emergency (Fattibene et al., Rad Env Biophys 2014 and Bassinet et al., Rad Meas 2014). Physical dosimetry tools (EPR/OSL/TL) can be implemented in the triage process beside the classical biodosimetry tools. The RENEB project aims to integrate these existing capacities into the future network that will be constituted at the end of the project.



Overview of the results of the OSL intercomparison on resistors from mobile phone

EURATOM

COOPERATION

http://www.reneb.eu, http://www.multibiodose.eu, http://www.eurados.org

This work is supported by the EU within FP7 Grant Agreement No. 295513