

#### Making Climate Data Actionable: Pre-Computed Climate Indices Provided in an Interactive Platform

C. Pagé, Abel Aoun, A. Spinuso, Ian van der Neut, Mats Veldhuizen, Klaus Zimmermann, Lars Barring

#### ▶ To cite this version:

C. Pagé, Abel Aoun, A. Spinuso, Ian van der Neut, Mats Veldhuizen, et al.. Making Climate Data Actionable: Pre-Computed Climate Indices Provided in an Interactive Platform. Scientific Gateways, Oct 2022, San Diego, United States. 2022, 10.5281/zenodo.7463300 . hal-04741944

#### HAL Id: hal-04741944 https://cnrs.hal.science/hal-04741944v1

Submitted on 17 Oct 2024

HAL is a multi-disciplinary open access archive for the deposit and dissemination of scientific research documents, whether they are published or not. The documents may come from teaching and research institutions in France or abroad, or from public or private research centers. L'archive ouverte pluridisciplinaire **HAL**, est destinée au dépôt et à la diffusion de documents scientifiques de niveau recherche, publiés ou non, émanant des établissements d'enseignement et de recherche français ou étrangers, des laboratoires publics ou privés.



## Making Climate Data Actionable: Pre-Computed Climate **Indices Provided in an Interactive Platform**

Christian Pagé (CERFACS, France)

christian.page@cerfacs.fr https://linkedin.com/in/pagechristian https://www.researchgate.net/profile/Christian Page CECI, Université de Toulouse, CNRS, CERFACS, Toulouse

Abel Aoun (CERFACS, France) Alessandro Spinuso, Mats Veldhuizen, Ian van der Neut (KNMI, Netherlands) Klaus Zimmermann & Lars Bärring (SMHI, Sweden) PDF Poster



### **Impacts of Climate Change**

2020 Hurricane Delta

causes damage to

Louisiana's Gulf Coast



2021 Germany Erftstadt, southwest of Cologne

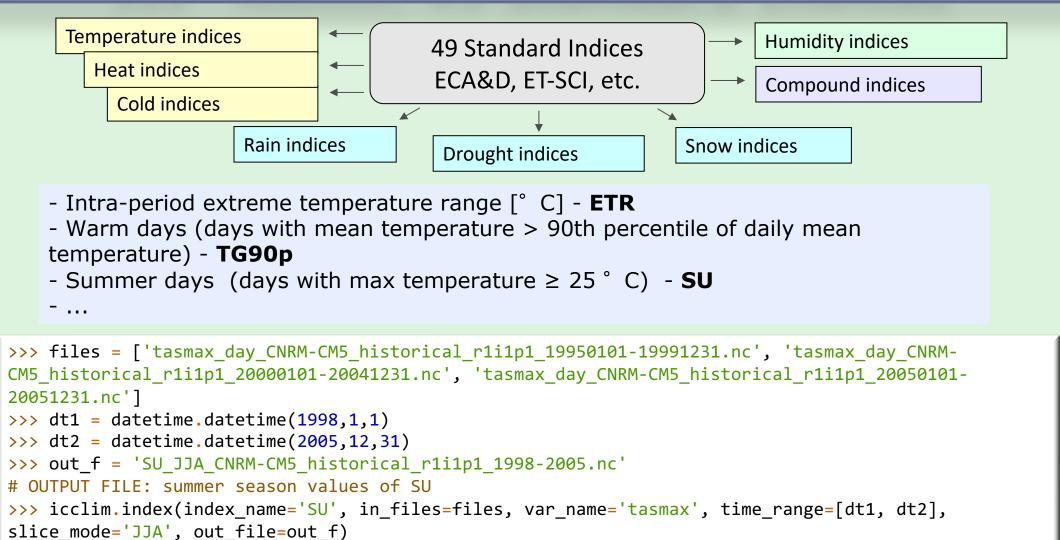
- Urgent needs of impact assessments
- ➤ Identify mitigation solutions
- > Multiple domains: infrastructures, urban, agriculture, transportation, etc.
- ➤ Easy to use tools are needed for very diverse users
- ➤ Climate indices and indicators are widely needed

### II icclim: Climate Indices

- > Python code developed@CERFACS since 2013
- Performance optimized
- Fully compliant to CF and Metadata Standards
- > Validated against climpact & xclim
- ➤ Easy install: pip install icclim
- > Implement the proper percentile indices calculations when calculation period overlaps reference period: bootstrapping method

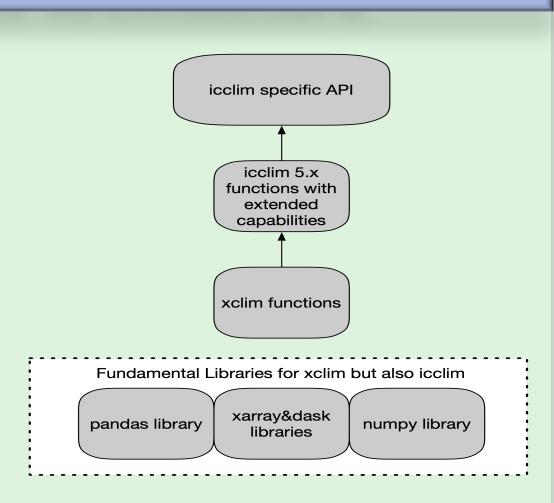


### III icclim: 49 Standard Indices



#### icclim: Code Architecture

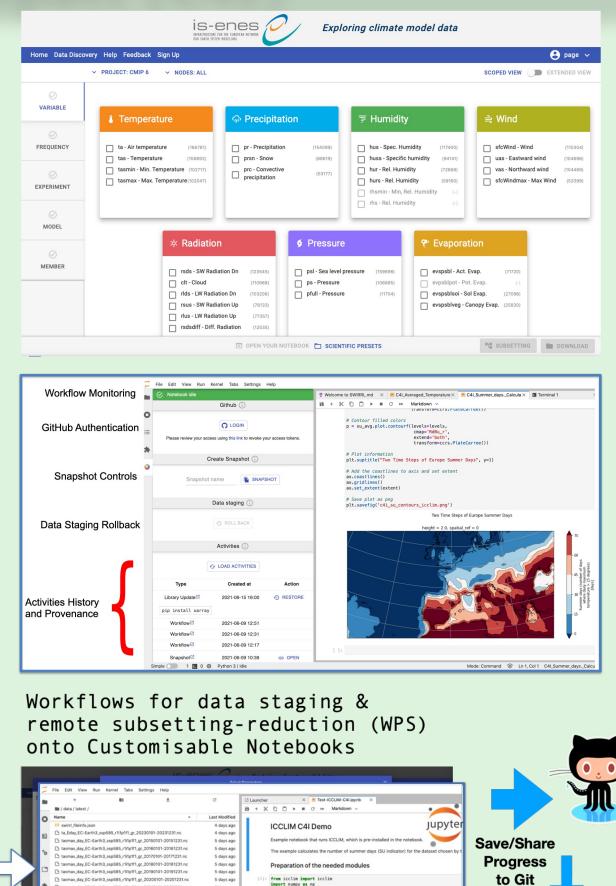
- ➤ Using many **xclim** climate indices functions as building blocks
- xclim functions are using xarray, dask, pandas and numpy: optimized and parallel execution
- >icclim v5 implements a specific API very similar to v4
- > Extended capabilities: userdefined indices, user-specific thresholds, etc.



# V Climate4Impact (C4I)

- > Front-end to climate data infrastructure (ESGF)
- ➤ Tailored Search Interface with view modes
- > Jupyter-Lab enhanced environment <a href="https://gitlab.com/is-enes-cdi-c4i/notebooks">https://gitlab.com/is-enes-cdi-c4i/notebooks</a>
- ➤ Notebooks gallery
- > Flexible analysis features
- ➤ Climate indices calculation: icclim
- Personal store for processing outcome
- ➤ Pages for Models Performance Comparison (ESMValTool)
- > Tailored Search Interface with independent facets
- > Flexible analysis features (Notebooks with icclim - Data Staging/Reduction Workflows)
- Automated reproducibility mechanisms and documentation (Data/Analysis)

https://dev.climate4impact.eu



# Take Home Messages

- 1. Wide Needs for tools to easily calculate climate indices
- 2. icclim is a flexible, robust and fast python software for calculating climate indices
- 3. Creating pre-calculated standard indices datasets for CMIP6 is really a need
- 4. A web platform for easy and **FAIR-enabled access to climate** data, tools and actionable products is essential

#### In Progress

Software and/or Data

W3C PROV

Trace Changes to Restore, Recover

- ➤ Calculation of 49 climate indices over most of CMIP6 simulations
  - ➤ Institutes/Climate Models
  - ➤ Historical and SSPs
  - > Members
  - **>** Versions
  - ➤ Time Periods (1850-2100)
- ➤ Can be extended to CORDEX, CMIP5, ERA5
- Production has started, goal is to make it accessible on C4I
- Implementation of the generic processing completed
  - > Especially complex with indices requiring a reference period (percentiles for example)

MyBinder

- >Some inhomogeneity in model data needs had to be addressed
- ➤ Need to choose the reference period: 1981-2010 (instead of 1991-2020) because of the historical period of CMIP6 (1850-2014)







Special thanks to the EGI-ACE and CMCC support!

