

# Hydrodynamics of pulsating active liquids

Tirthankar Banerjee, Thibault Desaleux, Jonas Ranft, Étienne Fodor

## ▶ To cite this version:

Tirthankar Banerjee, Thibault Desaleux, Jonas Ranft, Étienne Fodor. Hydrodynamics of pulsating active liquids. 2024. hal-04798954

# HAL Id: hal-04798954 https://cnrs.hal.science/hal-04798954v1

Preprint submitted on 25 Nov 2024

**HAL** is a multi-disciplinary open access archive for the deposit and dissemination of scientific research documents, whether they are published or not. The documents may come from teaching and research institutions in France or abroad, or from public or private research centers.

L'archive ouverte pluridisciplinaire **HAL**, est destinée au dépôt et à la diffusion de documents scientifiques de niveau recherche, publiés ou non, émanant des établissements d'enseignement et de recherche français ou étrangers, des laboratoires publics ou privés.

## Hydrodynamics of pulsating active liquids

Tirthankar Banerjee, 1,\* Thibault Desaleux, 1 Jonas Ranft, 2,† and Étienne Fodor 1,‡

<sup>1</sup> Department of Physics and Materials Science, University of Luxembourg, L-1511 Luxembourg City, Luxembourg

<sup>2</sup> Institut de Biologie de l'ENS, École Normale Supérieure, CNRS,

Inserm, Université PSL, 46 rue d'Ulm, 75005 Paris, France

Inspired by dense contractile tissues, where cells are subject to periodic deformation, we formulate and study a generic hydrodynamic theory of pulsating active liquids. Combining mechanical and phenomenological arguments, we postulate that the mechanochemical feedback between the local phase, which describes how cells deform due to autonomous driving, and the local density can be described in terms of a free energy. We argue that such a feedback is consistent with the coarse-graining of a broad class of microscopic models. Our hydrodynamics captures the three main states emerging in its particle-based counterparts: a globally cycling state, a homogeneous arrested state with constant phase, and a state with propagating radial waves. Remarkably, we show that the competition between these states can be rationalized intuitively in terms of an effective landscape, and argue that waves can be regarded as secondary instabilities. Linear stability analysis of the arrested and cycling states, including the role of fluctuations, leads to predictions for the phase boundaries. Overall, our results demonstrate that our minimal, yet non-trivial model provides a relevant platform to study the rich phenomenology of pulsating liquids.

#### I. INTRODUCTION

Active matter encompasses a large class of nonequilibrium systems where individual components can autonomously consume energy to power some sustained dynamics [1-3]. The study of various active phenomena, such as flocking [4-7], motility-induced phase separation [8], and active turbulence [9, 10], has largely driven the development of nonequilibrium statistical physics in the last decades. While many studies have focused on dilute systems [7, 8], others have been concerned with dense assemblies of active units, such as the acto-myosin cortex or biological tissues described as active gels [11-15]. In particular, various experimental works have studied the patterns emerging from the collective contraction of cells [16–19]. The corresponding phenomenology features oscillations [20, 21] and wave propagation [22–31], associated with various biological functions [32, 33].

Several studies have identified minimal models of deformable units as a novel paradigm in soft and active matter [34], with applications to various systems; for instance, robots [35], membranes [36], and biological tissues [21, 37–39]. In particular, some theoretical works have explored the collective properties of particles whose internal degrees of freedom, regulating their interactions, are subject to fluctuations. For example, some variants of the vertex model, originally developed to rationalize geometric properties of epithelial tissues in terms of their mechanics [37, 40, 41], account for the mechanocoupling and plasticity of cells by promoting certain internal parameters (e.g. reference area and/or perimeter) to dynamical variables [42–46]. Moreover, recent studies on

pulsating repulsive particles [47–51], whose sizes are subject to a periodic drive, have shown how the interplay between deformation and synchronization yields dynamical patterns reminiscent of the contraction waves in pulsatile tissues [16, 17, 19].

An important challenge is to propose a hydrodynamic description which accurately captures the collective properties of deforming particles. Some studies have proposed hydrodynamic equations for the vertex model when considering fixed reference area and perimeter for all cells [52–55]. These works rely on a top-down perspective combining mechanical and phenomenological arguments. For pulsating particles, their hydrodynamics has been derived with a bottom-up approach by coarse-graining the microscopic model under some assumptions [47, 48]. Such assumptions amount to neglecting the interplay between the local phase, which describes the size oscillation, and the local density. Therefore, although the corresponding hydrodynamics features interesting connections with the complex Ginzburg-Landau equation (CGLE) [56], which is widely used in synchronization theory, it does not capture the emergence of density waves observed experimentally [16, 17, 19].

In short, a consistent hydrodynamics of pulsating particles which properly integrates the mechanochemical feedback between density and phase remains to be built. Such an achievement would open many doors. First, it would allow one to compare more closely existing descriptions of confluent tissues, formulated in terms of continuum mechanics description [13, 52, 57], with models of pulsating particles. Second, it would lead to bridge the gap between these continuum models, based on conservation laws and constitutive relations, and field theories of synchronization, relying essentially on phenomenological laws [56, 58]. Therefore, our goal is to delineate the essential ingredients, combining mechanical and phenomenological arguments, to build a generic theory capturing the phenomenology of a broad class of pulsating systems.

<sup>\*</sup> tirthankar.baneriee@uni.lu

 $<sup>^{\</sup>dagger}$ jonas.ranft@ens.psl.eu

<sup>&</sup>lt;sup>‡</sup> etienne.fodor@uni.lu

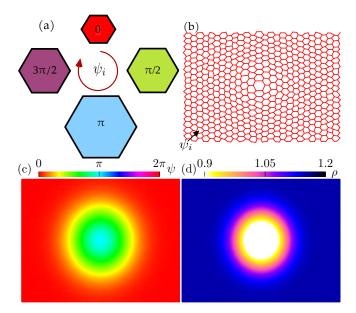


FIG. 1. Schematic representations of field profiles in generic pulsating liquids; for instance, we consider here the case of a confluent tissue made of cells with polygonal shape. (a) The oscillation of the internal phase  $\psi_i$  of a given cell leads to a cyclic change of its preferred area, inversely proportional to the reference density  $\rho_{\rm ref}(\psi_i)$  [Eq. (5)]. (b) The interplay between internal pulsation and local interactions can yield the formation of inhomogeneous configurations; for instance, the confluent assembly of pulsating particles here features larger cells at its center. (c) At the hydrodynamic level, the individual phases  $\psi_i$  are coarse-grained into the phase field  $\psi(\mathbf{r})$ . The corresponding profile varies continuously from large  $(\psi(\mathbf{r}) \simeq \pi)$  to small  $(\psi(\mathbf{r}) \simeq 0)$  sizes. (d) The density field  $\rho(\mathbf{r})$  represents the local number of particles. For confluent systems, a local increase in size corresponds to a local decrease of density.

In this article, we set out to formulate such a theory by explicitly describing the hydrodynamic coupling between density and phase. We assume that individual self-propulsion is negligible, so that activity enters purely through the drive of an internal phase [Fig. 1]. Importantly, we consider our system as effectively liquid-like, assuming that the phase dynamics are slow with respect to the characteristic timescale of cell rearrangements and the relaxation of elastic stress. Although the underlying particle configuration remains confluent, which leads to a rigidity transition at high density [41, 59], we neglect any solidification here. We show that these minimal assumptions suffice to capture the existence of three main states: a globally synchronized pulsating state, a homogeneous arrested state with constant phase, and a state with propagating radial waves [Fig. 2]. These states are the main defining features of pulsating active liquids, as already reported in some particle-based models [47–51].

The paper is organized as follows. In Sec. II, we motivate and present our model of pulsating active liquids. We postulate a hydrodynamic theory from phenomenological and mechanical considerations, and we argue that

it embodies the coarse-grained dynamics of a broad class of particle-based models. In Sec. III, we then report the emergence of pulsating waves and detail the corresponding phenomenology, along with the phase diagram obtained from numerical simulations. We discuss the linear stability analysis in Sec. IV, including the role of fluctuations, which leads to analytical predictions for the phase boundaries. Finally, we present our main conclusions and future perspectives in Sec. V.

#### II. LIQUIDS WITH INTERNAL PULSATION

Inspired by the phenomenology of pulsatile tissues [16, 17, 19], we aim to describe the collective behavior of a dense assembly of pulsating particles: each particle is subject to a drive of internal degrees of freedom, which in turn promotes its periodic deformation [Fig. 1]. Therefore, we propose a minimal, yet non-trivial continuum model capturing the hydrodynamics of such a system. Remarkably, we argue that the emerging nonequilibrium phenomenology can be rationalized in terms of an effective landscape which encapsulates the competition between various steady states.

#### A. From mechanics to field theory

We endow each particle i with an internal degree of freedom  $\psi_i$  that represents the phase of an underlying oscillation. For instance, this phase can refer to an internal cellular clock driven by external electrical [16] or chemical signals [17]. Assuming that the phase varies slowly in space, as a result of mechanical and biochemical couplings, we define the coarse-grained field  $\psi(\mathbf{r},t)$  to capture the spatio-temporal dynamics of the phase at hydrodynamic scales. Similarly, we introduce the local particle density  $\rho(\mathbf{r},t)$ , which is another field depending on both space and time.

In the absence of any division and death of particles, the balance of particle number is expressed by the conservation equation

$$\partial_t \rho = -\nabla \cdot (\rho \mathbf{v}) , \qquad (1)$$

where  $\mathbf{v}$  is the cell velocity field. The force balance condition enforces that external forces compensate for the gradients of the stress tensor  $\Sigma$ . In the presence of a substrate, we consider that external forces are given by the friction  $-\gamma\rho\mathbf{v}$  and the noise  $\sqrt{2D_{\rho}}\boldsymbol{\eta}_{\rho}$ , yielding

$$0 = -\gamma \rho \mathbf{v} + \sqrt{2D_{\rho}} \boldsymbol{\eta}_{\rho} + \nabla \Sigma , \qquad (2)$$

where  $\gamma > 0$  is an effective friction constant, and  $\eta_{\rho}$  has Gaussian statistics with zero-mean and unit variance:

$$\langle \eta_{\rho,\alpha}(\mathbf{r},t)\eta_{\rho,\beta}(\mathbf{r}',t')\rangle = \delta_{\alpha\beta}\delta(\mathbf{r}-\mathbf{r}')\delta(t-t')$$
. (3)

For simplicity, we neglect shear stresses and consider only the effect of a finite isotropic compressibility; see Appendix A for model equations with a finite shear viscosity.

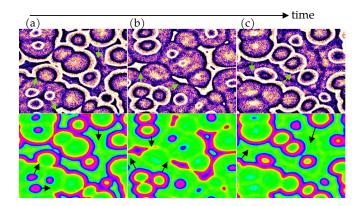


FIG. 2. Pulsating radial waves propagate synchronously for density  $\rho$  (top) and phase  $\psi$  (bottom). Variations of the local phase generate local stresses, which in turn produce large-scale flows and advect the density. Such a hydrodynamic mechanism captures how, in confluent systems, local variations of particle size generate contraction and promote advection of density. Arrows mark directions of propagation. Parameters:  $\beta = 9$ ,  $\rho^* = 1.04$ ,  $\alpha = 1$ ,  $D_{\rho} = 0.01 = D_{\psi}$ ,  $\epsilon = 0.5$ . Colorbars as in Fig. 1

Specifically, we take the following constitutive equation:

$$\Sigma_{ij} = \lambda \frac{\rho_{\text{ref}} - \rho}{\rho_0} \delta_{ij} = -\rho_0 \frac{\delta F}{\delta \rho} \delta_{ij} , \qquad (4)$$

where  $\rho_{\rm ref}$  is a reference density at which the stress vanishes, and  $\lambda > 0$  is the compressibility of the tissue. We suppose that the constitutive equation can be obtained from an effective free energy F, as expressed by second equality in Eq. (4). Moreover, we assume that  $\rho_{\rm ref}$  changes locally as a function of the phase  $\psi$  according to

$$\rho_{\rm ref}(\psi) = \rho_0 (1 + \epsilon \cos \psi) , \qquad (5)$$

where  $\rho_0$  is the baseline reference density, and  $0 \le \epsilon < 1$  measures the strength of the modulation of the reference density during a cycle. The dependence of  $\rho_{\rm ref}$  on  $\psi$  is meant to capture the stress generation associated with a local deformation of cells; specifically, for a confluent tissue,  $\rho_{\rm ref}$  should be inversely proportional to the area locally covered by cells [Fig. 1]. In short, Eqs. (1-5) describe how local deviation of the density  $\rho$  from  $\rho_{\rm ref}(\psi)$  leads to a finite stress  $\Sigma$ , which in turn generates tissue flows.

We now specify the assumptions underlying the dynamics of  $\psi$ . The pulsation of cells can be driven by either a cell-autonomous internal clock or a global drive; it favors oscillations of  $\psi$  at the same frequency across the whole tissue, yet without imposing a uniform profile of  $\psi$  a priori. The feedback between  $\rho$  and  $\psi$  is described by the coupling term in the free energy F. Moreover, we assume that interactions between neighboring cells tend to locally synchronize their phases. We capture such an effect with an additional contribution to F describing the energetic cost for stabilizing gradients of  $\psi$ . Specifically,

the free energy reads

$$F[\rho, \psi] = \int d\mathbf{r} \left[ \frac{\lambda}{2} \left( \frac{\rho - \rho_{\text{ref}}(\psi)}{\rho_0} \right)^2 + \frac{\kappa}{2} (\nabla \psi)^2 \right] , \quad (6)$$

where  $\kappa > 0$  is the phenomenological parameter which penalizes the formation of interfaces. Using Eqs. (1), (2) and (4), the dynamics for  $\rho$  and  $\psi$  can then be written in a closed form as

$$\partial_t \rho = \nabla \cdot \left( \frac{\rho_0}{\gamma} \nabla \frac{\delta F}{\delta \rho} + \sqrt{2D_\rho} \eta_\rho \right) ,$$

$$\partial_t \psi = \omega - \mu \frac{\delta F}{\delta \psi} + \sqrt{2D_\psi} \eta_\psi ,$$
(7)

where  $\omega>0$  is the driving frequency, and  $\mu$  is a kinetic coefficient. The first free-energy term  $\delta F/\delta\rho$  simply stems from the compact formulation of the constitutive equation [Eq. (4)] in terms of the free energy F. The second free-energy term  $\delta F/\delta\psi$  can be regarded as a density-dependent resistance to cycling. The noise term  $\eta_{\psi}$  is uncorrelated with  $\eta_{\rho}$ , and has Gaussian statistics with zero mean and correlations given by

$$\langle \eta_{\psi}(\mathbf{r}, t) \eta_{\psi}(\mathbf{r}', t') \rangle = \delta(\mathbf{r} - \mathbf{r}') \delta(t - t') .$$
 (8)

At thermodynamic equilibrium ( $\omega=0$ ), the noise amplitude  $D_{\rho}$  and  $D_{\psi}$  are not independent, since they are determined by the fluctuation-dissipation theorem. In such a case, they must satisfy  $D_{\rho}=\rho_0 T/\gamma$  and  $D_{\psi}=\mu T$ , where T denotes the temperature of the surrounding heat bath. Out of equilibrium ( $\omega\neq0$ ), there is no reason for these constraints to hold a priori.

In short, we postulate here the dynamics of  $\rho$  and  $\psi$  by combining mechanical and phenomenological arguments at the hydrodynamic level. Importantly, we demonstrate in Appendix B that a similar hydrodynamics can be obtained by coarse-graining the dynamics of pulsating deformable particles. In that respect, Eq. (7) embodies the hydrodynamics of a broad class of microscopic models, which feature deforming particles with an internal pulsation. In practice, such a pulsation can stem from either (i) an explicit drive at the microscopic level [47–51], or (ii) from some feedback in the internal state space of particles [44, 45], as often assumed in excitable media. In both cases, we expect that the coarse-grained behavior will map into a hydrodynamics akin to Eq. (7).

In the language of field theories, commonly used to describe the hydrodynamic behavior of soft and active systems [2, 60, 61], the equilibrium limit ( $\omega=0$ ) of Eq. (7) reduces to a passive model C coupling conserved and nonconserved scalar fields, respectively  $\rho$  and  $\psi$ : such an equilibrium model cannot accommodate any steady current. In contrast, as we discuss in great detail in the following sections, the presence of pulsation ( $\omega>0$ ) opens the door to a rich nonequilibrium behavior, with the emergence of propagating waves [Fig. 2] reminiscent of the phenomenology of some pulsating tissues [16, 17, 19].

#### B. Effective landscape

In what follows, we consider a non-dimensional version of the dynamics in two spatial dimensions. To this end, we scale time and space variables as

$$t \to t' = t/t_c$$
,  $\mathbf{r} \to \mathbf{r}' = \mathbf{r}/\ell_c$ , (9)

in terms of the characteristic time and length scales:

$$t_{\rm c} = 1/\omega \; , \quad \ell_{\rm c} = \sqrt{\mu \kappa/\omega} \; .$$
 (10)

We also scale density variables and noise amplitudes as

$$\rho \to \rho' = \rho/\rho_0 , \qquad \rho_{\text{ref}} \to \rho'_{\text{ref}} = \rho_{\text{ref}}/\rho_0 ,$$

$$D_\rho \to D'_\rho = \frac{D_\rho \omega}{(\mu \kappa \rho_0)^2} , \quad D_\psi \to D'_\psi = \frac{D_\psi}{\mu \kappa} . \tag{11}$$

The non-dimensional dynamics can then be written in terms of the effective landscape

$$f(\rho, \psi) = (\beta/2)(1 + \epsilon \cos \psi - \rho)^2 - \psi \tag{12}$$

as

$$\partial_t \rho = \frac{\alpha}{\beta} \nabla^2 \frac{\partial f}{\partial \rho} + \sqrt{2D_\rho} \nabla \cdot \boldsymbol{\eta}_\rho ,$$

$$\partial_t \psi = \nabla^2 \psi - \frac{\partial f}{\partial \psi} + \sqrt{2D_\psi} \, \eta_\psi ,$$
(13)

where we have omitted the prime notation for simplicity, and introduced the non-dimensional parameters

$$\alpha = \lambda/(\mu\kappa\gamma\rho_0) , \quad \beta = \mu\lambda/\omega .$$
 (14)

The total density  $\rho^* = \frac{1}{V} \int_V d\mathbf{r} \rho$  is conserved and constant for a given system size V. In the noiseless dynamics  $(D_{\rho} = 0 \text{ and } D_{\psi} = 0)$ , we are thus left with four independent control parameters  $(\rho^*, \alpha, \epsilon, \beta)$  which are all positive. Given that f is unbounded, it should not be regarded as an equilibrium free energy. Yet, as discussed in Sec. II C, analyzing the features of f provides some insights into the various types of emerging states.

## C. Competition between cycles and arrest

We now discuss the phenomenology of the homogeneous states emerging from Eq. (13) in the absence of noise  $(D_{\rho} = 0 \text{ and } D_{\psi} = 0)$ . If one starts from a homogeneous initial condition, the dynamics is entirely determined by the evolution of the homogeneous phase  $\psi$ , since the density  $\rho = \rho^*$  remains constant at all times. Therefore, the dynamics of the homogeneous states is not affected by  $\alpha$ , and only depends on  $(\rho^*, \epsilon, \beta)$ .

The landscape f features a series of minima if the inverse drive  $\beta$  is higher than a critical value  $\beta_{\rm ex}$  at fixed density  $\rho$  [Fig. 3(a)]. Therefore, the parameters  $(\rho^*, \beta)$  naturally control the transition between two distinct states: (i) a cycling state with a steady current,

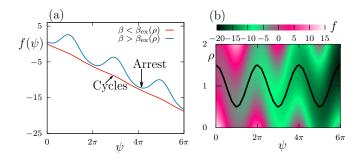


FIG. 3. (a) The effective landscape f [Eq. (12)] supports two distinct behaviors in terms of the phase  $\psi$ , for fixed density  $\rho=2$  and  $\epsilon=0.5$ . The phase gets arrested in the presence of a series of minima (blue,  $\beta=0.3$ ), whereas it continuously cycles in the absence of minimum (red,  $\beta=5$ ). (b) In the joint phase space  $(\psi,\rho)$ , the local minimum of the landscape (black, minimizing f at fixed  $\psi$ ) yields oscillations of the density as the phase increases. Parameters:  $\beta=12.5, \epsilon=0.5$ .

for which  $\beta < \beta_{\rm ex}(\rho^*)$ , and (ii) an arrested state without any steady current, for which  $\beta > \beta_{\rm ex}(\rho^*)$ . The competition between arrest and cycles is the essential feature which defines pulsating active matter [47–51]. Specifically, the existence of arrest stems from the breakdown of rotational invariance: in contrast with the standard CGLE [56], our dynamics [Eq. (13)] is not invariant under a phase shift  $\psi \to \psi + C$  for an arbitrary C. Therefore, our hydrodynamic model clearly reproduces the unique phenomenology of pulsating liquids at homogeneous level, as already reported in particle-based models [47–51].

In the arrested state, the stationary solution  $\psi = \psi^*$  is a local minimum of the landscape  $f(\rho, \psi)$ . Therefore, such a solution obeys

$$\frac{\partial f}{\partial \psi}(\psi^*) = 0 , \quad \frac{\partial^2 f}{\partial \psi^2}(\psi^*) > 0 ,$$
 (15)

namely

$$0 = 1 + \beta \epsilon (1 - \rho^* + \epsilon \cos \psi^*) \sin \psi^* ,$$
  

$$0 < (1 - \rho^*) \cos \psi^* + \epsilon \cos 2\psi^* .$$
 (16)

The phase boundary  $\beta_{\rm ex}(\rho^*)$  corresponds to the case where the local minimum and the inflection point of f coincide. The corresponding solution  $\psi = \psi_c$  satisfies

$$\frac{\partial f}{\partial \psi}(\psi_{\rm c}) = 0 \; , \quad \frac{\partial^2 f}{\partial \psi^2}(\psi_{\rm c}) = 0 \; , \quad \frac{\partial^3 f}{\partial \psi^3}(\psi_{\rm c}) < 0 \; , \quad (17)$$

namely

$$0 = 1 + \beta_{\text{ex}} \epsilon (1 - \rho^* + \epsilon \cos \psi_{\text{c}}) \sin \psi_{\text{c}} ,$$
  

$$0 = (1 - \rho^*) \cos \psi_{\text{c}} + \epsilon \cos 2\psi_{\text{c}} ,$$
  

$$0 > (1 - \rho^*) \sin \psi_{\text{c}} + 2\epsilon \sin 2\psi_{\text{c}} .$$
(18)

leading to

$$\beta_{\rm ex}(\rho^*) = \frac{1}{\epsilon(\rho^* - 1 - \epsilon \cos \psi_{\rm c}) \sin \psi_{\rm c}} , \qquad (19)$$

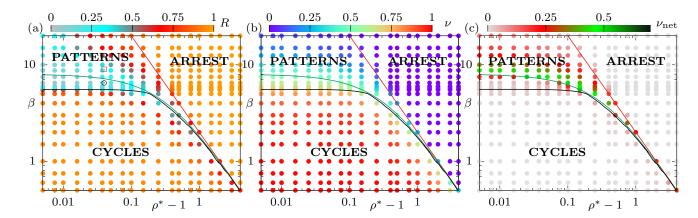


FIG. 4. Phase diagram in terms of the inverse drive  $\beta$  and the total density  $\rho^* = \frac{1}{V} \int d\mathbf{r} \rho$ . (a) The synchronization parameter R [Eq. (21)], (b) the phase current  $\nu$  [Eq. (22)], and (c) the net current  $\nu_{\rm net}$  [Eq. (23)] allow one to distinguish three regimes associated with distinct states. Arrest emerges at large  $\beta$  and large  $\rho^*$ , cycles at small  $\beta$  and  $\rho^* \simeq 1$ , whereas patterns appear for intermediate regimes between arrest and cycles. The green line denotes the boundary of existence between arrested and cycling states [Eq. (19)]. The red and black lines delineate the boundary of instability for arrest [Eq. (33)] and cycles [Sec. IV C], respectively. Parameters:  $\epsilon = 0.5$ ,  $\alpha = 1$ ,  $D_{\rho} = D_{\psi} = 0.1$ . The hollow symbols (square and circle) in panel (a) refer to the parameter values used in Fig. 5. Appendix C gives details on our numerical methods.

where

$$\cos \psi_{c} = \frac{1}{4} \left[ (\rho^{*} - 1)/\epsilon - \sqrt{((\rho^{*} - 1)/\epsilon)^{2} + 8} \right] \text{ if } \rho^{*} \ge 1 ,$$

$$\cos \psi_{c} = \frac{1}{4} \left[ (\rho^{*} - 1)/\epsilon + \sqrt{((\rho^{*} - 1)/\epsilon)^{2} + 8} \right] \text{ if } \rho^{*} < 1 .$$
(20)

Therefore, Eq. (19) shows that our simple, yet non-trivial model of pulsating active liquids entails an exact analytical prediction for the phase boundary  $\beta_{\rm ex}(\rho^*)$  delineating the existence of either arrested or cycling states.

Interestingly, analyzing further the shape of f in the space  $(\rho, \psi)$  allows one to anticipate the behavior of the system even beyond the case of its homogeneous states. Indeed, at each position  $\mathbf{r}$ , the system explores the landscape both in terms of  $\rho$  and  $\psi$ . As the system evolves towards increasing  $\psi$ , the local minimum of the landscape f corresponds to oscillating  $\rho$  [Fig. 3(b)]: this mechanism suggests that the cycling of phase favors sustained oscillations of density. Since the density is conserved, any local decrease of density must be compensated for by a corresponding increase elsewhere in the system. Therefore, oscillations of density can only create gradients, yielding the formation of oscillating patterns, as we discuss in more detail in Sec. III.

#### III. PULSATING PATTERNS

Internal pulsation leads to patterns of density and phase propagating throughout the system. To identify the regimes where such patterns emerge, we introduce three order parameters quantifying the overall synchronization and the current of phase. We report the corresponding phase diagram [Fig. 4], and discuss the phenomenology of the patterns observed numerically.

#### A. Synchronization and current

We distinguish quantitatively between different emerging states by introducing three order parameters, all of them defined in terms of the statistics of the phase  $\psi$ . The first order parameter, motivated by Kuramoto-type systems [58], quantifies the amount of synchronization:

$$R = \frac{1}{t_o V} \int_0^{t_o} dt \left\langle \left| \int_V e^{i\psi(\mathbf{r},t)} d\mathbf{r} \right| \right\rangle , \qquad (21)$$

where  $t_o$  is the observation time over which we perform the time average, which is chosen such that  $\omega t_o \gg 1$ . The fully synchronized case (R=1) corresponds to a homogeneous state, which is either cycling or arrested, as discussed in Sec. II C. Conversely, incomplete synchronization (R<1) necessarily indicates that the profiles of  $(\rho,\psi)$  are no longer uniform. Therefore, R allows us to identify regimes where spatial inhomogeneities emerge. In numerical simulations, homogeneous arrested and cycling states respectively emerge when  $\beta \gg \beta_{\rm ex}(\rho^*)$  and  $\beta \ll \beta_{\rm ex}(\rho^*)$  [Eq. (19)], for which  $R \simeq 1$  as expected [Fig. 4(a)]. Instead, we observe a clear deviation from R=1 when  $\beta \simeq \beta_{\rm ex}(\rho^*)$ , which points at a regime of pattern formation.

The second order parameter is given by the global current of phase:

$$\nu = \frac{1}{t_o V} \int_0^{t_o} dt \int_V \langle \partial_t \psi(\mathbf{r}, t) \rangle d\mathbf{r} . \tag{22}$$

In numerical simulations, we confirm that the regimes of arrest and cycles, already identified by  $R \simeq 1$ , correspond respectively to  $\nu \simeq 0$  and  $\nu \simeq 1$ , as expected [Fig. 4(b)]. In between these regimes, the current deviates from its limit values  $(0 < \nu < 1)$ , which again points at the formation of patterns. To systematically quantify the degree

of inhomogeneity in the profiles  $(\rho, \psi)$ , we compare the current  $\nu$  with its value for the deterministic, homogeneous system. To this end, we introduce the net current as a third order parameter:

$$\nu_{\rm net} = \nu - \frac{1}{t_o} \int_0^{t_o} dt \dot{\Psi} \ .$$
 (23)

The variable  $\Psi$  corresponds to the homogeneous, noiseless realization of the phase, so that its dynamics follows from Eq. (13) as

$$\dot{\Psi} = -\frac{\partial f(\rho^*, \Psi)}{\partial \Psi} \ . \tag{24}$$

Numerical simulations show that the arrested and cycling states are indeed associated with  $\nu_{\rm net} \simeq 0$  [Fig. 4(c)]. Remarkably, patterns are always associated with  $\nu_{\rm net} > 0$ , revealing that the inhomogeneous average phase cycles faster than its homogeneous counterpart  $\Psi$ . The region in which  $\nu_{\rm net} > 0$  coincides with the one where R < 1. Actually,  $\nu_{\rm net}$  is anticorrelated with R, so that the highest  $\nu_{\rm net}$  coincides with the lowest R, specifically at  $\beta \simeq \beta_{\rm ex}(\rho^*)$ . These results corroborate that synchronization and net current detect consistently the emergence of patterns.

## B. Propagating waves

In the regimes where both uniform profiles are unstable, initial perturbations lead to coarsening domains of high and low densities [Fig. 5]. Such domains grow in a background which is either arrested ( $\beta > \beta_{\rm ex}$ ) or cycling ( $\beta < \beta_{\rm ex}$ ). In both cases, domains with lower densities encounter another instability, reminiscent of secondary bifurcations [62, 63], yielding the emergence of propagating radial waves. In contrast to some recent studies of the hydrodynamics of pulsating particles [47, 48], the waves propagate in the profile of both density and phase. Indeed,  $\rho$  cannot remain homogeneous in the presence of gradients in  $\psi$  [Eq. (13)]. Interestingly, the formation of such waves can be rationalized in terms of the local effective free-energy picture [Eq. (12)].

In the case of an arrested background [Figs. 5(a-f)], the local phase escapes from its background value at specific locations where the local density goes below a given threshold: consistently with the effective free-energy picture [Fig. 3], reducing the local density is indeed a route to promoting a cycling phase. The cycling phase spontaneously organizes into propagating waves. In the case of a cycling background [Figs. 5(g-l)], a non-uniform density leads to inhomogeneities in the cycling frequency, which in turn induces a lag between the phase of nearby domains. This phase lag leads to fronts propagating throughout the system.

Unstable domains turn into regions where the density oscillates, which we refer to as *pacemakers*, from which radial waves emanate and propagate across the system.

For large enough systems, multiple pacemakers coexist simultaneously. Eventually, waves spontaneously organize into temporally oscillating domains [Fig. 2]. The relative diffusion of the coupled fields, and therefore the speed of the propagating waves, is controlled by  $\alpha$  [Eq. (13)]. Specifically, waves move slower (faster) for smaller (larger) values of  $\alpha$ . Therefore, for small  $\alpha$ , propagating waves leave behind a locally and transiently homogeneous region. The pacemakers are at the center of such regions, and the boundaries between the regions correspond to the annihilation loci of the waves.

#### IV. STABILITY ANALYSIS

The mechanisms destabilizing the homogeneous state, either arrested [Figs. 5(a-f)] or cycling [Figs. 5(g-l)], can be examined using linear analysis. We first show that the arrested state undergoes a spinodal instability with coarsening of the density and phase profiles. Then, we explore how fluctuations modify the effective landscape, and thus affect the stability of arrest. Finally, we investigate how cycling states get destabilized using a Floquet analysis.

### A. Spinodal instability of arrest

To carry out a linear stability analysis of the arrested phase, we expand  $(\rho, \psi)$  around their respective homogeneous solutions  $(\rho^*, \psi^*)$ , where  $\rho^* = \frac{1}{V} \int_V d\mathbf{r} \rho$  denotes the total density, and  $\psi^*$  obeys Eq. (16). The perturbations in Fourier space are then given by

$$\rho_{q} = \frac{1}{V} \int_{V} d\mathbf{r} e^{i\mathbf{q}\cdot\mathbf{r}} \left[ \rho(\mathbf{r}, t) - \rho^{*} \right] ,$$

$$\psi_{q} = \frac{1}{V} \int_{V} d\mathbf{r} e^{i\mathbf{q}\cdot\mathbf{r}} \left[ \psi(\mathbf{r}, t) - \psi^{*} \right] .$$
(25)

The corresponding linearized dynamics can be written as

$$\frac{d}{dt} \begin{bmatrix} \rho_q \\ \psi_q \end{bmatrix} = \mathbb{S}_{\mathcal{A}}(q) \begin{bmatrix} \rho_q \\ \psi_q \end{bmatrix}. \tag{26}$$

The stability matrix  $S_A$  depends on  $q = |\mathbf{q}|$  as

$$\mathbb{S}_{\mathcal{A}}(q) = \begin{bmatrix} -\alpha q^2 & -\alpha a q^2 \\ -\beta a & -q^2 + e \end{bmatrix} , \qquad (27)$$

and is given in terms of

$$a = \epsilon \sin \psi^*$$
,  $e = -\cot \psi^* - \beta \epsilon^2 \sin^2 \psi^* < 0$ , (28)

where we have used Eq. (16) to simplify the expression of e. Analyzing the eigenvalues of  $\mathbb{S}_{A}$  provides information about any potential q-dependent linear instability [60, 61]. The eigenvalues  $\Lambda_{\pm}$  are of the form

$$\Lambda_{\pm}(q) = \frac{1}{2} \left( A(q) \pm \sqrt{A^2(q) - 4q^2 B(q)} \right) ,$$
(29)

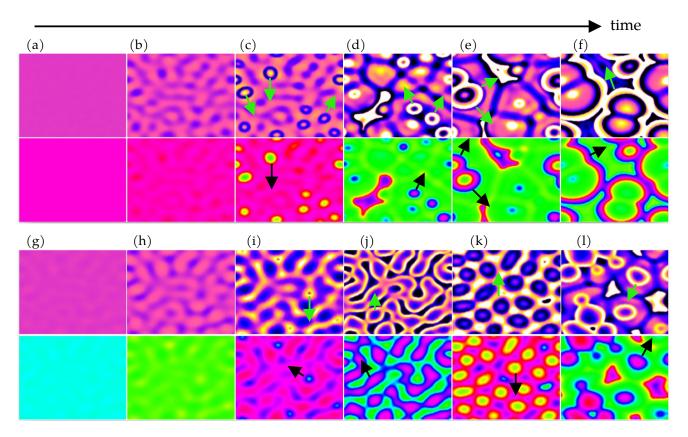


FIG. 5. Time evolution of the density  $\rho$  and the phase  $\psi$  fields in the regimes of (a-f) unstable arrest ( $\beta_{\rm ex} < \beta = 9 < \beta_{\rm ar}$ , hollow red square in Fig. 4(a)) and (g-l) unstable cycles ( $\beta_{\rm cy} < \beta = 6.5 < \beta_{\rm ex}$ , hollow black circle in Fig. 4(a)), without any noise ( $D_{\rho} = 0$  and  $D_{\psi} = 0$ ). Starting from a homogeneous stationary profile of ( $\rho$ ,  $\psi$ ), a spinodal instability first leads to the formation of some growing domains. At a later stage, when the local density goes below a critical value, waves emerge and propagate in the system. Arrows mark directions of propagation. Other parameters:  $\rho^* = 1.04$ ,  $\epsilon = 0.5$ ,  $\alpha = 1$  for a 64 × 64 system. Colorbars as in Fig. 1.

where

$$A(q) = e - (\alpha + 1)q^2$$
,  $B(q) = \alpha(q^2 - \beta a^2 - e)$ . (30)

Note that A(q) and  $q^2B(q)$  correspond to the trace and determinant of the stability matrix  $S_A$ , respectively.

An instability arises if at least one of the eigenvalues  $\Lambda_{\pm}$  has a positive real part. To predict the emergence of such an instability, it suffices to analyze the behavior of  $\Lambda_{\pm}$  at small wavenumber q, as

$$\Lambda_{+}(q) = -\alpha(1 + \beta a^{2}/e)q^{2} + O(q^{4}) , 
\Lambda_{-}(q) = e + (\alpha \beta a^{2}/e - 1)q^{2} + O(q^{4}) .$$
(31)

We deduce that  $\Lambda_{-}(q)$  is negative for all q, whereas  $\Lambda_{+}(q)$  can have a positive real part for some q if  $\beta a^2 + e < 0$ . Using the expression of (a, e) [Eq. (28)], it follows that the limit of stability  $(\beta a^2 + e = 0)$  corresponds to

$$\beta \epsilon \cos \psi^* \left( 1 + \epsilon \cos \psi^* - \rho^* \right) = 0 . \tag{32}$$

The condition in Eq. (32) is equivalent to enforcing that the determinant of  $\mathbb{S}_{A}$  is positive, namely B(q) > 0 for finite q > 0. Note that this condition is not affected

by  $\alpha$ , given that  $\psi^*$  does not depend on  $\alpha$  [Eq. (16)]. Substituting Eq. (16) in Eq. (32) yields  $\cos \psi^* = 0$ , or equivalently  $\sin \psi^* = \pm 1$ . Finally, substituting this criterion into Eq. (32) leads to the phase boundary  $\beta_{\rm ar}(\rho^*)$  given by

$$\beta_{\rm ar}(\rho^*) = \frac{1}{\epsilon |1 - \rho^*|}.\tag{33}$$

As a result, we predict that the part of the phase space  $(\beta, \rho^*)$  contained between  $\beta_{\rm ex}(\rho^*)$  [Eq. (19), green line in Fig. 4] and  $\beta_{\rm ar}(\rho^*)$  [Eq. (33), red line in Fig. 4] accommodates a linear instability of the arrested state. Our analytical prediction agrees well with numerical simulations [Fig. 4]: in the regime of instability  $(\beta_{\rm ex} < \beta < \beta_{\rm ar})$ , R < 1 [Eq. (21)] and  $\nu_{\rm net} > 0$  [Eq. (23)] clearly indicate that the system deviates from the arrested state. Note that both  $\beta_{\rm ex}$  and  $\beta_{\rm ar}$  are independent of  $\alpha$ .

In practice, the growth of perturbations is described by the eigenvalue  $\Lambda_+(q)$ . Interestingly, the behavior of  $\Lambda_+(q)$  is analogous to the case of spinodal instabilities [Fig. 6], as observed for instance in liquid-liquid phase separation [60, 61]. For certain choices of model parameters, it is characterized by a finite range of unstable

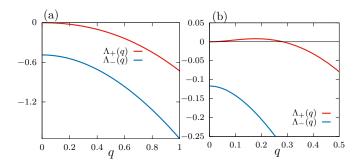


FIG. 6. The eigenvalues  $\Lambda_{\pm}(q)$  [Eq. (29)] of the stability matrix for the arrested state reveal that the dynamics is either (a) stable or (b) unstable with spinodal-like scenario. Parameters:  $\epsilon = 0.5$ ,  $\alpha = 1$ ,  $\rho^* = 3.5$ , (a)  $\beta = 0.88$ , and (b)  $\beta = 0.79$ .

modes from q=0 to q>0, with the fastest growing mode given by the maximum of  $\Lambda_+(q)$ . The mode q=0 is always stable  $(\Lambda_+(0)=0)$  since the total density  $\rho^*$  does not evolve in time, so that  $\rho_{q=0}=0$ . Snapshots in Fig. 5(a-f) show the time evolution of an unstable arrested state.

#### B. The role of fluctuations

It is well-known that fluctuations, driven in our case by Gaussian noise terms [Eq. (13)], can strongly affect the phase behaviors of excitable systems [64]. We now study whether the homogeneous arrested state can be potentially destabilized by the noise terms in the dynamics [Eq. (13)]. To this end, we are interested in obtaining a closed dynamics for the profiles averaged over noise realizations, which we denote by  $\bar{\rho} = \langle \rho \rangle$  and  $\bar{\psi} = \langle \psi \rangle$ , in the regime of small fluctuations  $(D_{\rho} \ll 1 \text{ and } D_{\psi} \ll 1)$ .

#### 1. Dynamics at weak noise

We follow a strategy analogous to that in Ref. [65] by decomposing the fluctuating fields as

$$\rho(\mathbf{r},t) = \bar{\rho}(\mathbf{r},t) + \delta\rho(\mathbf{r},t) , \quad \psi(\mathbf{r},t) = \bar{\psi}(\mathbf{r},t) + \delta\psi(\mathbf{r},t) ,$$
(34)

and assuming that  $(\delta \rho, \delta \psi)$  is a weak correction with respect to  $(\bar{\rho}, \bar{\psi})$ . Taking the average of Eq. (13), we get

$$\partial_t \bar{\rho} = \frac{\alpha}{\beta} \nabla^2 \left\langle \frac{\partial f}{\partial \rho} \right\rangle, \quad \partial_t \bar{\psi} = \nabla^2 \bar{\psi} - \left\langle \frac{\partial f}{\partial \psi} \right\rangle, \quad (35)$$

where the landscape f is defined in Eq. (12). We expand the relevant terms in the dynamics up to the second order in the perturbation  $(\delta \rho, \delta \psi)$ . This leads to the following evolution equations for the fields  $(\bar{\rho}, \bar{\psi})$ :

$$\partial_t \bar{\rho} = \alpha \nabla^2 \bar{\rho} - \alpha \epsilon \nabla^2 \left[ \left( 1 - \frac{\langle \delta \psi^2 \rangle}{2} \right) \cos \bar{\psi} \right] ,$$

$$\partial_t \bar{\psi} = 1 + \nabla^2 \bar{\psi} + \beta \epsilon \left( 1 - \frac{\langle \delta \psi^2 \rangle}{2} \right) (1 - \bar{\rho}) \sin \bar{\psi}$$

$$- \beta \epsilon \langle \delta \rho \delta \psi \rangle \cos \bar{\psi} + \frac{\beta \epsilon^2}{2} (1 - 2 \langle \delta \psi^2 \rangle) \sin 2\bar{\psi} .$$
(36)

We have used that  $\delta\rho$  and  $\delta\psi$  both vanish on average, as detailed below [Eq. (37)]. The dynamics in Eq. (36) does not feature any noise term. Yet, it depends on the noise amplitudes  $(D_{\rho}, D_{\psi})$  through the correlators  $\langle \delta\psi^2 \rangle$  and  $\langle \delta\rho\delta\psi \rangle$ . In that respect, Eq. (36) embodies how fluctuations affect the dynamics in the regime of weak noise.

The dynamics of the weak perturbation  $(\delta \rho, \delta \psi)$  follows by linearizing the fluctuating dynamics [Eq. (13)]. In doing so, inspired by [65, 66], we assume that  $(\delta \rho, \delta \psi)$  relax faster than the fields  $(\bar{\rho}, \bar{\psi})$ . Hence, we consider that  $(\bar{\rho}, \bar{\psi})$  are constant, both in space and time, in the dynamics  $(\delta \rho, \delta \psi)$ . It follows that this dynamics can be written in Fourier space as

$$\frac{d}{dt} \begin{bmatrix} \delta \rho_q \\ \delta \psi_q \end{bmatrix} = \mathbb{L}(q) \begin{bmatrix} \delta \rho_q \\ \delta \psi_q \end{bmatrix} + \begin{bmatrix} -i\sqrt{2D_{\rho}}\mathbf{q} \cdot \boldsymbol{\eta}_{\rho,q} \\ \sqrt{2D_{\psi}}\eta_{\psi,q} \end{bmatrix}, \quad (37)$$

where

$$\mathbb{L}(q) = \begin{bmatrix} -\alpha q^2 & -\alpha \bar{a} q^2 \\ -\beta \bar{a} & -q^2 + \bar{e} \end{bmatrix} , \qquad (38)$$

with

$$\bar{a} = \epsilon \sin \bar{\psi} , \quad \bar{e} = \beta \epsilon (1 - \bar{\rho}) \cos \bar{\psi} + \beta \epsilon^2 \cos 2\bar{\psi} .$$
 (39)

As a result, the perturbation  $(\delta \rho, \delta \psi)$  has Gaussian statistics with zero mean. In contrast to Ref. [65], we explicitly consider the noise in the density dynamics. Using Itô's Lemma [67], we directly deduce the correlators in Fourier space as

$$\begin{split} \langle \delta \rho_q \, \delta \psi_{q'} \rangle &= \frac{\bar{a} (D_\rho \beta (q^2 - \bar{e}) + D_\psi (\alpha q)^2)}{\mathcal{D}} \frac{\delta_{qq'}}{V} \;, \\ \langle \delta \psi_q \delta \psi_{q'} \rangle &= \frac{D_\psi \alpha (\bar{e} - q^2 (1 + \alpha) + \beta \bar{a}^2) - D_\rho (\beta \bar{a})^2}{\mathcal{D}} \frac{\delta_{qq'}}{V} \;, \end{split}$$

where  $\delta_{qq'}=1$  if  $(q_x,q_y)=-(q'_x,q'_y)$  (whereas  $\delta_{qq'}=0$  otherwise), and

$$\mathcal{A} = \bar{e}^2 + q^4 (1 + \alpha) - q^2 (\bar{e}(2 + \alpha) + \alpha \beta \bar{a}^2) ,$$
  

$$\mathcal{D} = 2\alpha (\bar{e} - q^2 (1 + \alpha)) (q^2 - \bar{e} - \beta \bar{a}^2) .$$
(41)

The correlators [Eq. (40)] are all proportional to the noise amplitudes  $(D_{\rho}, D_{\psi})$ , as expected. We obtain the expression in real space by integrating over the modes q, for instance  $\langle \delta \psi^2 \rangle = \frac{1}{V} \sum_{q_x,q_y} \langle |\delta \psi_q|^2 \rangle \simeq \int \frac{d\mathbf{q}}{(2\pi)^2} \langle |\delta \psi_q|^2 \rangle$ . The fields  $(\bar{\rho},\bar{\psi})$  explicitly appear in the correlators; we restore their dependence on space and time a posteriori when considering their evolution equation, in the same spirit as in Refs. [65, 66]. Therefore, combining Eqs. (36) and (40) yields a closed dynamics for  $(\bar{\rho},\bar{\psi})$ .

#### 2. Landscape modified by fluctuations

Our aim is to propose an explicit form for the weaknoise dynamics [Eq. (36)] in terms of  $(\bar{\rho}, \bar{\psi})$ . Indeed, we want to show that the effect of fluctuations can be cast in terms of a modified landscape, by analogy with the bare dynamics [Eq. (13)]. To this end, we now assume that the strength of density modulation [Eq. (5)] is small  $(\epsilon \ll 1)$ , and that the noise amplitudes  $(D_{\rho}, D_{\psi})$  are of order  $\epsilon$ .

To leading order in  $\epsilon$ , we deduce that the correlators [Eq. (40)] drastically simplify as

$$\langle \delta \rho \delta \psi \rangle = O(\epsilon^2) , \quad \langle \delta \psi^2 \rangle = 2\bar{D}_{\psi} + O(\epsilon^2) , \qquad (42)$$

where

$$\bar{D}_{\psi} = \frac{D_{\psi}}{4V} \sum_{q_x, q_y} \frac{1}{q^2} \simeq \frac{D_{\psi}}{8\pi} \int_{\frac{2\pi}{L}}^{\frac{\pi}{dx}} \frac{dq}{q},$$
 (43)

where the cut-offs depend on the system size L and the lattice spacing dx. The log-divergence of such correlators at large L is a typical feature of two-dimensional systems, which has also been recently reported in other active dynamics at weak noise [66]. Substituting Eq. (42) into Eq. (36), it follows that dynamics of  $(\bar{\rho}, \bar{\psi})$  can be written as

$$\partial_t \bar{\rho} = \frac{\alpha}{\beta} \nabla^2 \frac{\partial f_{\rm M}}{\partial \bar{\rho}} \ , \quad \partial_t \bar{\psi} = \nabla^2 \bar{\psi} - \frac{\partial f_{\rm M}}{\partial \bar{\psi}} \ ,$$
 (44)

in terms of the modified landscape  $f_{\rm M}$  given by

$$f_{\mathcal{M}}(\bar{\rho}, \bar{\psi}) = \beta \epsilon (1 - \bar{\rho})(1 - \bar{D}_{\psi}) \cos \bar{\psi} + \frac{\beta \epsilon^2}{4} \cos 2\bar{\psi} - \bar{\psi} + \frac{\beta}{2} \bar{\rho}^2 + O(\epsilon^3) .$$

$$(45)$$

Therefore, to leading order, the effect of the noise is to modify the landscape from f [Eq. (12)] to  $f_{\rm M}$  [Eq. (45)]; see Fig. 7(a). It remains to explore whether such a modification can potentially destabilize the arrested state.

The arrested state  $\bar{\psi}^*$  associated with  $f_{\rm M}$  is defined, by analogy with Eq. (15), as

$$\frac{\partial f_{\mathcal{M}}}{\partial \bar{\psi}}(\bar{\psi}^*) = 0 , \quad \frac{\partial^2 f_{\mathcal{M}}}{\partial \bar{\psi}^2}(\bar{\psi}^*) > 0 . \tag{46}$$

The stability matrix, given by linearizing the dynamics [Eq. (44)] around the stationary solution  $(\rho^*, \bar{\psi}^*)$ , reads

$$\mathbb{S}_{\mathbf{M}}(q) = \begin{bmatrix} -\alpha q^2 & -\alpha a_{\mathbf{M}} q^2 \\ -\beta a_{\mathbf{M}} & -q^2 + e_{\mathbf{M}} \end{bmatrix} , \qquad (47)$$

and is given in terms of

$$a_{\mathcal{M}} = \epsilon (1 - \bar{D}_{\psi}) \sin \bar{\psi}^* ,$$
  

$$e_{\mathcal{M}} = \beta \epsilon (1 - \bar{\rho}^*) (1 - \bar{D}_{\psi}) \cos \bar{\psi}^* + \beta \epsilon^2 \cos 2\bar{\psi}^* .$$
(48)

Similarly to the analysis in Sec. IVA, it is straightforward to show that the eigenvalue  $\Lambda_{M+}(q)$  controlling

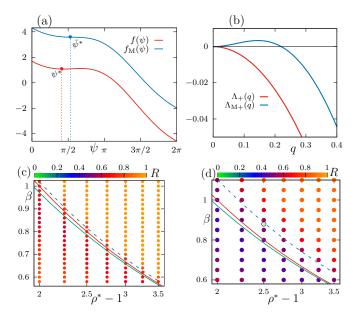


FIG. 7. (a) Comparing the effective landscape  $f(\psi)$  [Eq. (12)] and its counterpart  $f_{\rm M}(\psi)$  modified at weak noise [Eq. (45)] reveals how fluctuations alter the location of the arrested fixed point, respectively at  $\psi^*$  (red) and  $\bar{\psi}^*$  (blue). Parameters:  $\rho=3.5,\ \beta=0.88,\ \epsilon=0.5,\ D_\psi=D_\rho=0.5$ . (b) The eigenvalues for linear stability in the noiseless and weak-noise limits, respectively  $\Lambda_+$  [Eq. (29), red] and  $\Lambda_{\rm M+}$  [Eq. (49), blue], show that arrest gets destabilized by fluctuations. Same parameters as in (a). Phase diagrams in terms of the synchronization parameter R [Eq. (21)] for  $\alpha=1,\ \epsilon=0.5,\ (c)\ D_\psi=D_\rho=0.1$  and (d) 0.5. The red and green lines are identical to that of Fig. 4, whereas the blue dashed line refers to the stability criterion at weak noise [Eq. (50)]. The hollow blue circle corresponds to the parameter values in (a-b).

the destabilization of arrested states has the following form to the lowest order in q:

$$\Lambda_{M+}(q) = -\alpha(1 + \beta a_M^2/e_M)q^2 + O(q^4) . \tag{49}$$

The full dependence of  $\Lambda_{\rm M+}(q)$  points at a spinodal-type instability similar to the noiseless case [Eq. (29)]. Yet, the regimes of parameters where such an instability arises are not identical. Interestingly, we can now identify some regimes where the weak-noise analysis predicts the existence of an instability which is missed by its noiseless counterpart [Fig. 7(b)]. To systematically quantify such a mismatch, we introduce the modified phase boundary  $\beta_{\rm ar,M}(\rho^*)$ , delineating the regime of stability of the arrested state  $(\rho^*, \bar{\psi}^*)$ , which obeys

$$\beta_{\rm ar,M} a_{\rm M}^2 + e_{\rm M} = 0. {(50)}$$

In practice, comparing  $\beta_{\rm ar,M}$  with its noiseless counterpart  $\beta_{\rm ar}$  [Eq. (33)] reveals that fluctuations create a wider parameter regime where arrest is unstable. Remarkably, our prediction agrees well with numerical simulations even beyond the regime of weak noise [Figs. 7(c,d)].

#### C. Instability of cycling state

We now consider the stability of the homogeneous cycling state, with constant density  $\rho^* = \frac{1}{V} \int_V d\mathbf{r} \rho$  and time-dependent, periodic phase  $\Psi(t)$  that obeys Eq. (24). The linearized dynamics of the perturbations around the homogeneous cycling state

$$\rho_{q} = \frac{1}{V} \int_{V} d\mathbf{r} e^{i\mathbf{q} \cdot \mathbf{r}} \left[ \rho(\mathbf{r}, t) - \rho^{*} \right] ,$$

$$\Psi_{q} = \frac{1}{V} \int_{V} d\mathbf{r} e^{i\mathbf{q} \cdot \mathbf{r}} \left[ \psi(\mathbf{r}, t) - \Psi(t) \right] ,$$
(51)

is again easily expressed in the Fourier domain as

$$\frac{d}{dt} \begin{bmatrix} \rho_q \\ \Psi_q \end{bmatrix} = \mathbb{S}_{\mathcal{C}}(q, t) \begin{bmatrix} \rho_q \\ \Psi_q \end{bmatrix} , \qquad (52)$$

where the stability matrix

$$\mathbb{S}_{\mathcal{C}}(q,t) = \begin{bmatrix} -\alpha q^2 & -\alpha a_{\mathcal{C}}(t)q^2 \\ -\beta a_{\mathcal{C}}(t) & -q^2 + e_{\mathcal{C}}(t) \end{bmatrix} , \qquad (53)$$

is given in terms of

$$a_{\rm C}(t) = \epsilon \sin \Psi(t) ,$$
  

$$e_{\rm C}(t) = \beta \epsilon (1 - \rho^*) \cos \Psi(t) + \beta \epsilon^2 \cos 2\Psi(t) .$$
 (54)

In contrast with the stability matrix  $\mathbb{S}_{A}(q)$  of the arrested state [Eq. (27)], the stability matrix  $\mathbb{S}_{C}(q,t)$  of the cycling state is time-dependent and periodic, with the same period  $\tau$  as that of the homogeneous cycling phase  $\Psi(t)$  [Eq. (24)].

For a dynamical system with periodic coefficients, as in Eq. (52), the solutions themselves need not be periodic. The general solution can be written as

$$(\rho_q, \Psi_q) = \sum_{i=1}^{2} c_i(q) e^{\mu_i(q)t} \mathbf{p}_i(q, t) , \qquad (55)$$

where  $c_i(q)$  denote constants depending on initial conditions, functions  $\mathbf{p}_i(q,t)$  are vector-valued having period  $\tau$ , and complex numbers  $\mu_i(q)$  are known as Floquet exponents [68]. These exponents represent the growth rates averaged over a limit cycle of perturbations along the directions given by  $\mathbf{p}_i(q,t)$ . In consequence, Floquet exponents  $\mu_i(q)$  determine the long-time behavior of  $(\rho_q, \Psi_q)$ . If the  $\mu_i(q)$  all have negative real parts, the solutions are stable; if any  $\mu_i(q)$  has a positive real part, the fixed point becomes unstable as then the perturbation will grow indefinitely with time.

Equivalently, one may also analyze the stability of the linearized dynamics [Eq. (52)] by considering the *Floquet multipliers* defined as

$$g_i(q) = e^{\mu_i(q)\tau}. (56)$$

The limit cycle is linearly stable if  $|\text{Re}[g_{1,2}(q)]| < 1$ . To calculate the multipliers  $g_i(q)$ , we introduce the fundamental matrix  $\mathbb{M}(q,t)$  [68] which obeys

$$\frac{d}{dt}\mathbb{M}(q,t) = \mathbb{S}_{\mathcal{C}}(q,t)\mathbb{M}(q,t) , \qquad (57)$$

with the initial condition  $\mathbb{M}(q,0)$  given by the identity matrix. Integrating Eq. (57) over one period, from t=0 to  $t=\tau$ , one obtains the monodromy matrix  $\mathbb{M}(q,\tau)$  that describes the evolution of the perturbation  $(\rho_q,\Psi_q)$  over one period of the limit cycle. In practice, the multipliers  $g_i$  coincide with the eigenvalues of  $\mathbb{M}(q,\tau)$  [69]. In the absence of an analytical solution for  $\Psi(t)$ , we first integrate numerically Eq. (24), using an Euler discretization scheme, to extract  $\tau$  and  $\Psi(t)$  for given values of  $(\beta,\epsilon)$ . We then solve Eq. (57) for a discretized range of values of q, which leads to determine  $\mathbb{M}(q,\tau)$  and its eigenvalues  $g_i(q)$  for given parameters  $(\beta,\epsilon,\alpha)$ .

For short-wavelength perturbations, namely sufficiently large values of q, the cycling state is stable. Indeed, the stability matrix  $\mathbb{S}_{\mathbb{C}}(q,t)$  [Eq. (53)] is dominated by its terms proportional to  $-q^2$ , so that it reduces to an upper-triangular matrix, and the eigenvalues are simply given by the diagonal terms which are always negative. Any transition to instability can thus only occur for intermediate values of q. We report in Fig. 4 the corresponding transition line  $\beta_{cy}$  from stable to unstable cycles; see black line. It shows a very good agreement with the numerical simulations: when  $\beta_{cy} < \beta < \beta_{ex}$ , we observe that R < 1 [Eq. (21)] and  $\nu_{\rm net} > 0$  [Eq. (23)] which clearly points at the destabilization of the uniform cycling state. Snapshots in Figs. 5(g-1) show the formation and growth of domains, analogous to the spinodal scenario for the instability of arrest [Sec. IV A]. When the local density goes below a given threshold, waves start to propagate, and undergo sustained pulsation yielding stationary dynamical patterns [Sec. IIIB].

#### V. DISCUSSION

Using a phenomenological approach, we propose a hydrodynamic theory for a confluent system of pulsating particles [Fig. 1]. Our theory relies on some minimal, generic assumptions which encompass a broad class of systems. We argue that the mechanical coupling between the local density and the local phase of particles, which results from the conservation of particle number and of momentum, can be described in terms of a free energy. We capture the existence of an internal pulsation by considering that an autonomous drive is applied to the local phase. Such a top-down perspective is reminiscent of how different types of field theories have been built to capture the physics of many soft and living systems [2, 60, 61]. Importantly, we show that our phenomenological approach is actually consistent with the coarse-graining of microscopic models of pulsating particles [Appendix B].

The competition between the drive and the free energy yields three distinct states: homogeneous cycles, homogeneous arrest, and pulsating patterns. Arrest arises due to breakdown of rotational invariance of the phase [47, 48, 51], while cycles and pulsating patterns illustrate the breakdown of time-translational invari-

ance [70]. Owing to the simplicity of our model, we obtain analytical predictions for the phase boundaries in parameter space [Fig. 4], and examine how fluctuations affect these boundaries while retaining the same phenomenology [Fig. 7]. The linear analysis, confirmed by numerical simulations, predicts that homogeneous states are destabilized through a spinodal-type scenario [Fig. 6]. It yields the formation of various domains growing in a background which is either cycling or arrested [Fig. 5]. When the domain growth exceeds a threshold, waves emerge and propagate in the system, through a mechanism reminiscent of secondary instabilities [62, 63]. These waves lead to sustained pulsating patterns in the profiles of density and phase [Fig. 2].

Our theory is clearly distinct from other studies, which also attempt to capture dynamical patterns in dense tissues [21–31, 33], in a few important ways. First, we discard the role of self-advection, in contrast with many hydrodynamic studies of active particles [2], which amounts to ignoring the individual self-propulsion. This assumption is justified in tissues without any net flow of materials [16, 17], namely when cells are so jammed that their migration is negligible [59] as in epithelia. Second, some studies consider that pulsatile tissues operate outof-equilibrium due to an active stress [71–73]. Instead, we assume that all mechanical forces derive from a free energy, so that nonequilibrium properties here stem from the autonomous drive applied to the local phase. In that respect, our approach combines mechanical principles, given by conservation laws, with phenomenological arguments, inspired by synchronization theory [56, 58].

Some field theories may, at first glance, appear similar to ours: they feature patterns for a density (conserved) field and a phase (non-conserved) field, despite the lack of self-advection and active stress. We now argue that our theory actually stands out as a unique perspective on pulsating liquids for several reasons. First, some works consider the effect of coupling the CGLE, which describes the evolution of a complex field near a limit cycle [56], with a conserved scalar field [62, 63, 74, 75]. A related body of work studies the hydrodynamics of diffusive oscillators [76–78], and also recently in the context of confluent tissues [50], in terms of the coupling of density and phase fields. All these theories entail the rotational invariance of the phase, whereas our model breaks this invariance down: therefore, these previous works do not capture the existence of an arrested state, which is an essential feature of pulsating liquids [47, 48, 51]. Second, some studies address the formation of reaction-diffusion patterns in deformable media [79, 80], yet they do not report the emergence of any arrest. Third, other works examine the coupling between density and phase fields without rotational invariance [81, 82]. Such theories lead to propagating waves in the phase profile, while the density profile exhibits aggregation at specific locations. In contrast, our theory features waves in the profiles of both phase and density, as observed in pulsating tissues [16, 17, 19].

Our model can be regarded as describing the collec-

tive dynamics of particles pulsating close to an ordered state, where particles are perfectly synchronized. In this regime, the phase approximation typically holds [82]; in other words, we implicitly assume that the amplitude of the complex field [Appendix B], measuring the local degree of synchronization [56], is held fixed. A consequence of this assumption is that our model cannot capture the spontaneous emergence of topological defects where the complex field vanishes. Relaxing this assumption could lead to patterns with spiral waves and/or defect turbulence, as reported for pulsating particles [47, 48]. It would be interesting to explore how the statistics of such defects at the hydrodynamic level compares with its particle-based counterparts.

#### ACKNOWLEDGMENTS

We thank Alessandro Manacorda for insightful discussions. É.F., T.D. and T.B. were supported through the Luxembourg National Research Fund (FNR), grant references 14389168 and C22/MS/17186249.

## Appendix A: Viscous effects

Most tissues have a visco-elastic mechanics [57]. In framing our model equations, we consider the elastic stress to comprise only the isotropic bulk stress and neglect all viscous contributions. Instead, one can model the stress to have both isotropic and anisotropic parts. In practice, it consists in replacing the  $\Sigma$  in Eq. (2) by the total stress

$$\Sigma_{ij}^{\text{tot}} = \Sigma' \mathbf{I} + \tilde{\Sigma}_{ij} , \qquad (A1)$$

given in terms of the unit matrix I, and

$$\Sigma'_{ij} = \Sigma_{ij} + \overline{\eta} \nabla_i v_j ,$$
  

$$\tilde{\Sigma}_{ij} = \eta \left[ \frac{1}{2} \left( \nabla_i v_j + (\nabla_i v_j)^{\mathrm{T}} \right) - (\nabla_i v_j) \mathbf{I} \right] ,$$
(A2)

where  $\Sigma$  follows Eq. (4). Note that Eq. (A1) expresses the total stress as a combination of a diagonal and a traceless matrix. Also  $\overline{\eta}$  and  $\eta$  correspond to bulk and shear viscosity, respectively. Accordingly, combining Eqs. (2) and (A2) gives the required modified condition for stress balance:

$$v_{i} = -\frac{\lambda}{\gamma \rho_{0} \rho} \nabla_{i} \rho - \frac{\epsilon \lambda}{\gamma \rho} \sin \psi \nabla_{i} \psi + \overline{\eta} \nabla^{2} v_{i}$$

$$+ \eta \nabla_{j} \left[ \frac{1}{2} (\nabla_{i} v_{j} + (\nabla_{i} v_{j})^{T}) - (\nabla_{i} v_{j}) \mathbf{I} \right] .$$
(A3)

The presence of anisotropic terms in (A3) makes the analysis considerably more challenging than the one presented in the main text. One could also include anisotropic terms in the definition of the free energy [Eq. (6)] to account for all the possible mechanical shear contributions in the absence of viscosity [83–85].

#### Appendix B: From particles to fields

In this Appendix, we demonstrate that the hydrodynamic equations for the density field  $\rho$  and the phase field  $\phi$  can be obtained in a form similar to Eq. (13) by coarse-graining a generic model of pulsating particles, inspired by Refs. [47–49, 51].

## 1. Explicit coarse-graining

We start with a microscopic model where the state of each particle i is described by its position  $\mathbf{r}_i$  and its internal variable  $\theta_i$ . The latter determines the particle size  $\sigma(\theta_i)$  as

$$\sigma(\theta) = \sigma_0 \frac{1 + \lambda \sin \theta}{1 + \lambda} , \qquad (B1)$$

where  $\lambda$  and  $\sigma_0$  are the oscillation amplitude and the maximum size, respectively. Particles interact through the potential  $U(\mathbf{r}_i - \mathbf{r}_j, \sigma(\theta_i), \sigma(\theta_j))$  that is a function of their separation distance and sizes:

$$\dot{\mathbf{r}}_i = -\mu \partial_{\mathbf{r}_i} U + \sqrt{2\mu T} \boldsymbol{\xi}_i ,$$

$$\dot{\theta}_i = \Omega + \epsilon_0 \sum_{j \in \partial_i} \sin(\theta_j - \theta_i) - \mu_\theta \partial_{\theta_i} U + \sqrt{2\mu_\theta T} \eta_i ,$$

where  $\xi_i$  and  $\eta_i$  represent uncorrelated Gaussian white noises with unit variance and zero mean,  $\epsilon_0$  is a synchronization strength,  $\mu$  and  $\mu_{\theta}$  are mobilities, T is the temperature, and  $\Omega$  is the drive acting on each particle. The sum  $\sum_{j \in \partial_i}$  runs over the particles j which are in the vicinity of particle i, such that it fixes the finite range of synchronizing interaction. So far, most studies on pulsating particles have considered repulsive interactions [47–49, 51]. Our coarse-graining accommodates a generic potential U which can have both repulsive and attractive components; for instance, this is the case for interactions as in the vertex model [37, 40, 41], which describes the dynamics of tissues as an assembly of confluent polygons [Fig. 1].

For simplicity, we assume in what follows that the potential U is controlled only by the packing fraction  $\phi$ ,

given by

$$\phi = \frac{\pi}{L^2} \sum_{j} \sigma^2(\theta_j) , \qquad (B3)$$

where L represents system size. Within this scheme, the quantities  $\partial_{\mathbf{r}_i} U$  and  $\partial_{\theta_i} U$  can be approximated as

$$\partial_{\mathbf{r}_{i}}U \simeq (\partial_{\phi}U)\partial_{\mathbf{r}_{i}} \sum_{j} \frac{\pi\sigma^{2}(\theta_{j})}{L^{2}} \delta(\mathbf{r}_{i} - \mathbf{r}_{j}) ,$$

$$\partial_{\theta_{i}}U \simeq (\partial_{\phi}U) \sum_{j} \delta(\mathbf{r}_{i} - \mathbf{r}_{j})(\partial_{\theta_{j}}\phi) ,$$
(B4)

where we assume that  $\partial_{\phi}U$  is a constant, independent of particle coordinates  $(\mathbf{r}_i, \theta_i)$ , at mean-field level. Then, the dynamics in Eq. (B2) becomes

$$\dot{\mathbf{r}}_{i} = -k \,\partial_{\mathbf{r}_{i}} \sum_{j} (1 + \lambda \sin \theta_{j})^{2} \,\delta(\mathbf{r}_{i} - \mathbf{r}_{j}) + \sqrt{2\mu T} \boldsymbol{\xi}_{i} ,$$

$$\dot{\theta}_{i} = \Omega + \sum_{j} \left[ \epsilon_{0} \sin(\theta_{j} - \theta_{i}) - c \cos \theta_{j} - \frac{\lambda c}{2} \right] \delta(\mathbf{r}_{i} - \mathbf{r}_{j})$$

$$+ \sqrt{2\mu_{\theta} T} \eta_{i} ,$$
(B5)

where

$$k = \frac{\mu \pi \sigma_0^2(\partial_\phi U)}{L^2(1+\lambda)^2} , \quad c = \frac{2\pi \sigma_0^2 \lambda \mu_\theta(\partial_\theta U)}{L^2(1+\lambda)^2} .$$
 (B6)

Note that we have replaced  $\sum_{j \in \partial_i}$  with  $\sum_j \delta(\mathbf{r}_i - \mathbf{r}_j)$ . This choice is justified if one wants to describe the dynamics at the hydrodynamic level. To derive a coarse-grained description of the system dynamics, we first need to obtain the dynamics of the empirical probability density function given by

$$P(\mathbf{r}, \theta, t) = \sum_{i} P_{i}(\mathbf{r}, \theta, t) ,$$

$$P_{i}(\mathbf{r}, \theta, t) = \delta(\mathbf{r} - \mathbf{r}_{i}(t))\delta(\theta - \theta_{i}(t)) .$$
(B7)

We follow the Dean-Kawasaki procedure [86, 87] to handle the set of stochastic equations of motion [Eq. (B5)]. Using Itô's lemma [67], we have

$$\partial_{t}P = \sum_{i} (\dot{\mathbf{r}}_{i} \cdot \partial_{\mathbf{r}_{i}} + \dot{\theta}_{i}\partial_{\theta_{i}} + \mu T \partial_{\mathbf{r}_{i}\mathbf{r}_{i}}^{2} + \mu_{\theta}T \partial_{\theta_{i}\theta_{i}}^{2}) P_{i}$$

$$= T(\mu \nabla^{2} + \mu_{\theta}\partial_{\theta\theta}^{2}) P - \sum_{i} (\sqrt{2\mu T} \boldsymbol{\xi}_{i} \cdot \partial_{\mathbf{r}} + \sqrt{2\mu_{\theta}T} \eta_{i}\partial_{\theta}) P_{i}$$

$$- \partial_{\theta} \left\{ P(\mathbf{r}, \theta, t) \left[ \Omega + \sum_{j} (\epsilon_{0} \sin(\theta_{j} - \theta) - c \cos\theta_{j} - (\lambda c/2) \sin 2\theta_{j}) \delta(\mathbf{r} - \mathbf{r}_{j}) \right] \right\}$$

$$+ k \nabla \cdot \left[ P(\mathbf{r}, \theta, t) \nabla \sum_{j} (1 + \lambda \sin\theta_{j})^{2} \delta(\mathbf{r} - \mathbf{r}_{j}) \right],$$
(B8)

yielding

$$\partial_{t}P = T(\mu\nabla^{2} + \mu_{\theta}\partial_{\theta\theta}^{2})P - \sum_{i}(\sqrt{2\mu T}\boldsymbol{\xi}_{i} \cdot \partial_{\mathbf{r}} + \sqrt{2\mu_{\theta}T}\eta_{i}\partial_{\theta})P_{i}$$

$$-\partial_{\theta}\left\{P(\mathbf{r},\theta,t)\left[\Omega + \int d\theta'(\epsilon_{0}\sin(\theta'-\theta) - c\cos\theta' - (\lambda c/2)\sin2\theta')P(\mathbf{r},\theta',t)\right]\right\}$$

$$+k\nabla \cdot \left[P(\mathbf{r},\theta,t)\nabla \int d\theta'(1+2\lambda\sin\theta' + \lambda^{2}\sin^{2}\theta')P(\mathbf{r},\theta',t)\right].$$
(B9)

The last term is the only new contribution to the evolution equation of the empirical probability density function when compared with the result obtained in Ref. [47], which neglected the contribution of U in the dynamics of  $\mathbf{r}$  at the coarse-grained level.

Next, we introduce the harmonics

$$f_n(\mathbf{r},t) = \int d\theta e^{in\theta} P(\mathbf{r},\theta,t) .$$
 (B10)

From Eq. (B9), we deduce the dynamics of  $f_n$  as

$$\partial_t f_n = in\Omega f_n + T(\mu \nabla^2 - \mu_\theta n^2) f_n + \frac{n\epsilon_0}{2} (f_{n-1} f_1 - f_{n+1} f_{-1}) - inc f_n \operatorname{Re}[f_1] + \frac{in\lambda c}{2} f_n \operatorname{Im}[f_2] + k \nabla \cdot \left[ f_n \nabla ((1 + \lambda^2/2) f_0 + 2\lambda \operatorname{Im}[f_1] - (\lambda^2/2) \operatorname{Re}[f_2]) \right],$$
(B11)

where we have neglected the noise terms for simplicity. Thus, the dynamics of each mode  $f_n$  depends on the higher order ones  $f_{n+1}$ . For the three first modes, we get

$$\partial_{t} f_{0} = \mu T \nabla^{2} f_{0} + k \nabla \cdot \left[ f_{0} \nabla ((1 + \lambda^{2}/2) f_{0} + 2\lambda \operatorname{Im}[f_{1}] - (\lambda^{2}/2) \operatorname{Re}[f_{2}]) \right] ,$$

$$\partial_{t} f_{1} = i \Omega f_{1} + T(\mu \nabla^{2} - \mu_{\theta}) f_{1} + \frac{\epsilon_{0}}{2} (f_{0} f_{1} - f_{2} f_{-1}) - i c(\operatorname{Re}[f_{1}] + (\lambda/2) \operatorname{Im}[f_{2}]) f_{1} \\
+ k \nabla \cdot \left[ f_{1} \nabla ((1 + \lambda^{2}/2) f_{0} + 2\lambda \operatorname{Im}[f_{1}] - (\lambda^{2}/2) \operatorname{Re}[f_{2}]) \right] ,$$

$$\partial_{t} f_{2} = 2i \Omega f_{2} + T(\mu \nabla^{2} - 4\mu_{\theta}) f_{2} + \epsilon_{0} (f_{1}^{2} - f_{3} f_{-1}) - 2i c(\operatorname{Re}[f_{1}] + (\lambda/2) \operatorname{Im}[f_{2}]) f_{2} \\
k \nabla \cdot \left[ f_{2} \nabla ((1 + \lambda^{2}/2) f_{0} + 2\lambda \operatorname{Im}[f_{1}] - (\lambda^{2}/2) \operatorname{Re}[f_{2}]) \right] .$$
(B12)

We now assume a scaling of the operators and harmonics, with respect to a small number  $\chi$ , as  $(\partial_t, \nabla^2) \sim \chi^2$  and  $f_n \sim \chi^n$ . Considering that  $f_2$  relaxes infinitely fast allows us to express  $f_2$  in terms of  $f_1$  to leading order [47] as

$$f_2 \simeq \frac{\epsilon_0 f_1^2}{4\mu_\theta T - 2i\Omega} \ . \tag{B13}$$

The dynamics of the density field  $\rho = f_0$  and the complex field  $A = f_1$  can be obtained upon substituting Eq. (B13) into Eq. (B12). For the density field, we obtain

$$\partial_t \rho = \mu T \nabla^2 \rho + k_1 \nabla \cdot (\rho \nabla \rho) - i k_2 \nabla \cdot [\rho \nabla (A - \bar{A})] , \qquad (B14)$$

where  $k_1 = k(1 + \lambda^2/2)$ ,  $k_2 = \lambda k$ , and  $\bar{A}$  denotes the complex conjugate of A. In the above equation we have ignored the higher order sub-dominant contribution from the  $f_2$  term in the dynamics of  $f_0$ . For the complex field, we obtain

$$\partial_{t} A = (i\Omega + T\mu\nabla^{2} - \mu_{\theta}T)A + \frac{\epsilon_{0}}{2}\rho A - \frac{\epsilon_{0}^{2}(2\mu_{\theta}T + i\Omega)|A|^{2}}{16T^{2}\mu_{\theta}^{2} + 4\Omega^{2}}A - \frac{ic}{2}A(A + \bar{A})$$

$$-\frac{ic\lambda\epsilon_{0}A}{16T^{2}\mu_{\theta}^{2} + 4\Omega^{2}}\operatorname{Im}[(2\mu_{\theta}T + i\Omega)A^{2}] + k_{1}\nabla\cdot(A\nabla\rho) . \tag{B15}$$

Equations (B14) and (B15) give the coarse-grained hydrodynamic description for a collection of repulsive, pulsating particles at the noise-free level. Decomposing  $A = Re^{i\psi}$  in terms of the hydrodynamic amplitude R and phase  $\psi$ , we obtain

$$\partial_t R = \mu T \nabla^2 R - \mu_\theta T R + \frac{\epsilon_0}{2} \rho R + k_1 R \nabla^2 \rho + k_1 (\nabla R) \cdot (\nabla \rho) - \mu T R (\nabla \psi)^2 - \alpha_1 R^3 ,$$

$$\partial_t \psi = \Omega + \frac{2\mu T}{R} (\nabla R) \cdot (\nabla \psi) + \mu T \nabla^2 \psi - c \cos \psi + k_1 (\nabla \rho) \cdot (\nabla \psi) - R^2 (\alpha_2 + \beta_1 \cos 2\psi + \beta_2 \sin 2\psi) ,$$
(B16)

where

$$\alpha_1 = \frac{\epsilon_0^2 \mu_\theta T}{8T^2 \mu_\theta^2 + 2\Omega^2} , \quad \alpha_2 = \frac{\epsilon_0^2 \Omega}{16T^2 \mu_\theta^2 + 4\Omega^2} , \quad \beta_1 = \frac{c\lambda \epsilon_0 \Omega}{16T^2 \mu_\theta^2 + 4\Omega^2} , \quad \beta_2 = \frac{2\mu_\theta T}{16T^2 \mu_\theta^2 + 4\Omega^2}.$$
 (B17)

Equation (B16) gives the dynamics of the amplitude and phase of the complex field A. Coupled with Eq. (B14), it provides the coarse-grained dynamics of the pulsating system.

## 2. Comparison with phenomenological theory

We now discuss the conditions under which the coarse-grained dynamics in Eqs. (B14) and (B16) compares with the (noiseless) phenomenological dynamics for the density and phase fields [Eq. (13)]. Describing the pulsating system through Eq. (13) assumes that the amplitude R reduces to a constant without any variation in space and time. In practice, this assumption amounts to enforcing that the particles are synchronized uniformly throughout the system. Enforcing this condition in Eq. (B16) yields

$$R \simeq \frac{\sqrt{\frac{\epsilon_0}{2}\rho - \mu_{\theta}T}}{\sqrt{\alpha_1}},\tag{B18}$$

with the condition  $\rho > 2\mu_{\theta}T/\epsilon_0$ . Substituting Eq. (B18) into Eqs. (B16) and (B14) leads to a closed dynamics for  $\rho$  and  $\psi$ :

$$\partial_{t}\rho = \mu T \nabla^{2}\rho + k_{1}\nabla \cdot (\rho \nabla \rho) + 2\frac{k_{2}}{\sqrt{\alpha_{1}}} \nabla \cdot \left[ \rho \nabla \left( \sin \psi \sqrt{\frac{\epsilon_{0}\rho}{2} - \mu_{\theta}T} \right) \right] ,$$

$$\partial_{t}\psi = \Omega + \frac{\alpha_{2}\mu_{\theta}T}{\alpha_{1}} - \frac{\alpha_{2}\epsilon_{0}}{2\alpha_{1}}\rho + \mu T \nabla^{2}\psi - c\cos\psi + k_{1}(\nabla\rho) \cdot (\nabla\psi) - \frac{1}{\alpha_{1}} \left( \frac{\epsilon_{0}\rho}{2} - \mu_{\theta}T \right) (\beta_{1}\cos 2\psi + \beta_{2}\sin 2\psi) .$$
(B19)

We now argue that the coarse-grained [Eq. (13)] and phenomenological [Eq. (B19)] dynamics belong to the same class of hydrodynamic models. First, both dynamics break down the rotational invariance, which is a signature of pulsating active matter [47, 48, 51]: a homogeneous phase shift  $\psi \to \psi + C$ , with arbitrary constant C, changes the time-evolution of  $\psi$ . Therefore, for sufficient low drive  $\Omega$ , Eq. (B19) admits a fixed point  $(\rho^*, \psi_0)$ , where  $\rho^* = \frac{1}{V} \int_V d\mathbf{r} \rho$  is the total density, which corresponds to an arrested state analogous to that of Eq. (13). Second, the evolution of the perturbations in the Fourier domain

$$\rho_{q} = \frac{1}{V} \int_{V} d\mathbf{r} e^{i\mathbf{q}\cdot\mathbf{r}} \left[ \rho(\mathbf{r}, t) - \rho^{*} \right] ,$$

$$\psi_{q} = \frac{1}{V} \int_{V} d\mathbf{r} e^{i\mathbf{q}\cdot\mathbf{r}} \left[ \psi(\mathbf{r}, t) - \psi_{0} \right] ,$$
(B20)

takes the following form to linear order:

$$\frac{d}{dt} \begin{bmatrix} \rho_q \\ \psi_q \end{bmatrix} = \mathbb{S}_{CG}(q) \begin{bmatrix} \rho_q \\ \psi_q \end{bmatrix}$$
 (B21)

where the stability matrix

$$\mathbb{S}_{\mathrm{CG}}(q) = \begin{bmatrix} -\mathcal{A}q^2 & -\mathcal{B}q^2 \\ -\mathcal{C} & -\mu Tq^2 + \mathcal{E} \end{bmatrix} , \qquad (B22)$$

is given in terms of

$$\mathcal{A} = \mu T + k_1 \rho^* + \frac{k_2 \sin \psi_0 \sqrt{\epsilon_0 \rho^*}}{\sqrt{2\alpha_1}} \left( 1 + \frac{\mu_\theta T}{\epsilon_0 \rho^*} \right) ,$$

$$\mathcal{B} = k_2 \cos \psi_0 \left( \rho^* - \frac{\mu_\theta T}{\epsilon_0} \right) \sqrt{\frac{2\epsilon_0 \rho^*}{\alpha_1}} ,$$

$$\mathcal{C} = \frac{\epsilon_0 (\alpha_2 + \beta_1 \cos 2\psi_0 + \beta_2 \sin 2\psi_0)}{2\alpha_1} ,$$

$$\mathcal{E} = \frac{2}{\alpha_1} \left( \frac{\epsilon_0 \rho^*}{2} - \mu_\theta T \right) (\beta_1 \sin 2\psi_0 - \beta_2 \cos 2\psi_0) .$$
(B23)

The stability matrix  $S_{CG}$  controlling the linearized version of the phenomenological dynamics [Eq. (B19)] has the same qualitative q-dependence as its counterpart [Eq. (27)] for the phenomenological dynamics [Eq. (13)]. This shows that the coarse-grained and phenomenological models entail similar linear instabilities. Note that one can also actually obtain a nonlinear contribution of the form  $(\nabla \rho) \cdot (\nabla \psi)$  in the phenomenological dynamics of  $\psi$  [Eq. (13)] by admitting a density-dependent interface parameter  $\kappa(\rho) = \kappa_0 + \kappa_1 \rho$  in the free energy [Eq. (6)]. Similar field-dependent phenomenological parameters have previously been considered in studies on asymmetric [88] and symmetric [89, 90] fluid membranes.

#### Appendix C: Numerical methods

We consider a two-dimensional square lattice with  $100 \times 100$  sites. In all our simulations, we use grid spacings dx = dy = 0.25, and the time increment dt = 0.001 is chosen to be sufficiently smaller than  $dx^2/\alpha$ . We employ Euler integration and update the lattice sites in parallel. We use  $D_{\rho} = (\alpha/\beta)D_{\psi}$ , which amounts to enforcing that the noise strengths obey the same proportionality relation as they would in thermal equilibrium [Sec. II A]. We choose initial conditions with homogeneous density  $\rho(\mathbf{r},t=0)=\rho^*$ , whereas the phase  $\psi(\mathbf{r},t=0)$  is the sum of a homogeneous profile, sampled by the uniform distribution in  $(0, 2\pi)$ , and a small perturbation sampled independently at each site by the uniform distribution in (0,0.1). To measure the averages of some observables, we consider 128 independent realizations for each point in the phase diagram. Before performing time averages, we evolve the system until the order parameters R [Eq. (21)] and  $\nu$  [Eq. (22)] reach steady values. The observation time  $t_o$  is chosen to be  $\mathcal{O}(100t_c)$  [Eq. (10)].

The discretized version of the Laplacian and divergence operators must respect the isotropy reflected in our model [Eq. (13)]. To ensure this condition, we take the discretization weights of the D2Q9 model on a square lat-

tice [91]. The expression of the discrete Laplacian, when applied of any scalar function  $H_{ij}$  (indices i, j refer to the 2d lattice sites), then reads

$$\nabla^{2} H_{i,j} = \frac{1}{6(dx^{2})} \Big[ 4(H_{i+1,j} + H_{i-1,j} + H_{i,j+1} + H_{i,j-1}) + H_{i+1,j+1} + H_{i-1,j+1} + H_{i+1,j-1} + H_{i-1,j-1} - 20H_{ij} + O(\nabla^{4}) .$$
(C1)

Similarly, following [91], the isotropic divergence of any vector  $\mathbf{J}_{i,j} = (J_{i,j}^x, J_{i,j}^y)$  can be written as

$$\nabla \cdot \mathbf{J}_{i,j} = \frac{3}{9(dx)} \left[ J_{i+1,j}^x - J_{i-1,j}^x + J_{i,j+1}^y - J_{i,j-1}^y \right]$$

$$+ \frac{3}{36(dx)} \left[ J_{i+1,j+1}^x + J_{i+1,j+1}^y + J_{i+1,j-1}^x + J_{i-1,j+1}^y - J_{i-1,j+1}^x - J_{i-1,j-1}^x - J_{i-1,j-1}^y - J_{i+1,j-1}^y \right] + O(\nabla^3) .$$
(C2)

Specifically, such a choice corresponds to a finite difference scheme with nine-point stencil that ensures both the isotropy condition and the proper relaxation to equilibrium (for the case  $\omega = 0$ ) on lattice [91–93].

- Clemens Bechinger, Roberto Di Leonardo, Hartmut Löwen, Charles Reichhardt, Giorgio Volpe, and Giovanni Volpe, "Active particles in complex and crowded environments," Rev. Mod. Phys. 88, 045006 (2016).
- [2] M. C. Marchetti, J. F. Joanny, S. Ramaswamy, T. B. Liverpool, J. Prost, Madan Rao, and R. Aditi Simha, "Hydrodynamics of soft active matter," Rev. Mod. Phys. 85, 1143–1189 (2013).
- [3] É Fodor and M. Cristina Marchetti, "The statistical physics of active matter: From self-catalytic colloids to living cells," Physica A 504, 106–120 (2018).
- [4] Tamás Vicsek, András Czirók, Eshel Ben-Jacob, Inon Cohen, and Ofer Shochet, "Novel type of phase transition in a system of self-driven particles," Phys. Rev. Lett. 75, 1226–1229 (1995).
- [5] John Toner and Yuhai Tu, "Long-range order in a two-dimensional dynamical XY model: How birds fly together," Phys. Rev. Lett. **75**, 4326–4329 (1995).
- [6] Alexandre P. Solon, Hugues Chaté, and Julien Tailleur, "From phase to microphase separation in flocking models: The essential role of nonequilibrium fluctuations," Phys. Rev. Lett. 114, 068101 (2015).
- [7] Hugues Chaté, "Dry aligning dilute active matter," Annu. Rev. Condens. Matter Phys. 11, 189–212 (2020).
- [8] Michael E. Cates and Julien Tailleur, "Motility-induced phase separation," Annu. Rev. Condens. Matter Phys. 6, 219–244 (2015).
- [9] S. P. Thampi and J. M. Yeomans, "Active turbulence in active nematics," Eur. Phys. J. Special Topics 225, 651–662 (2016).
- [10] Ricard Alert, Jaume Casademunt, and Jean-François Joanny, "Active turbulence," Annu. Rev. Condens. Mat-

- ter Phys. 13, 143-170 (2022).
- [11] K. Kruse, J. F. Joanny, F. Jülicher, J. Prost, and K. Sekimoto, "Asters, vortices, and rotating spirals in active gels of polar filaments," Phys. Rev. Lett. 92, 078101 (2004).
- [12] Jean-François Joanny and Jacques Prost, "Active gels as a description of the actin-myosin cytoskeleton," HFSP J. 3, 94–104 (2009).
- [13] Jonas Ranft, Markus Basan, Jens Elgeti, Jean-François Joanny, Jacques Prost, and Frank Jülicher, "Fluidization of tissues by cell division and apoptosis," Proc. Natl. Acad. Sci. U. S. A. 107, 20863–20868 (2010).
- [14] J. Ranft, J. Prost, F. Jülicher, and J.-F. Joanny, "Tissue dynamics with permeation," Eur. Phys. J. E 35, 46 (2012).
- [15] J. Prost, F. Jülicher, and J.-F. Joanny, "Active gel physics," Nat. Phys. 11, 111–117 (2015).
- [16] Alain Karma, "Physics of cardiac arrhythmogenesis," Annu. Rev. Condens. Matter Phys. 4, 313–337 (2013).
- [17] Kristin M. Myers and David Elad, "Biomechanics of the human uterus," WIREs Syst. Biol. Med. 9, e1388 (2017).
- [18] Ido Nitsan, Stavit Drori, Yair E. Lewis, Shlomi Cohen, and Shelly Tzlil, "Mechanical communication in cardiac cell synchronized beating," Nat. Phys. 12, 472– 477 (2016)
- [19] Thibaut Brunet, "Cell contractility in early animal evolution," Curr. Bio. 33, R966–R985 (2023).
- [20] M. Deforet, V. Hakim, H. G. Yevick, G. Duclos, and P. Silberzan, "Emergence of collective modes and tri-dimensional structures from epithelial confinement," Nat. Commun. 5, 3747 (2014).
- [21] Grégoire Peyret, Romain Mueller, Joseph d'Alessandro, Simon Begnaud, Philippe Marcq, René-Marc Mège, Ju-

- lia M. Yeomans, Amin Doostmohammadi, and Benoît Ladoux, "Sustained oscillations of epithelial cell sheets," Biophys. J. **117**, 464–478 (2019).
- [22] Xavier Serra-Picamal, Vito Conte, Romaric Vincent, Ester Anon, Dhananjay T. Tambe, Elsa Bazellieres, James P. Butler, Jeffrey J. Fredberg, and Xavier Trepat, "Mechanical waves during tissue expansion," Nat. Phys. 8, 628–634 (2012).
- [23] Assaf Zaritsky, Doron Kaplan, Inbal Hecht, Sari Natan, Lior Wolf, Nir S. Gov, Eshel Ben-Jacob, and Ilan Tsarfaty, "Propagating waves of directionality and coordination orchestrate collective cell migration," PLoS Comput. Biol. 10, e1003747 (2014).
- [24] Shiladitya Banerjee, Kazage J. C. Utuje, and M. Cristina Marchetti, "Propagating stress waves during epithelial expansion," Phys. Rev. Lett. 114, 228101 (2015).
- [25] Sham Tlili, Estelle Gauquelin, Brigitte Li, Olivier Cardoso, Benoît Ladoux, Hélène Delanoë-Ayari, and François Graner, "Collective cell migration without proliferation: density determines cell velocity and wave velocity," R. Soc. Open Sci. 5, 172421 (2018).
- [26] Vanni Petrolli, Magali Le Goff, Monika Tadrous, Kirsten Martens, Cédric Allier, Ondrej Mandula, Lionel Hervé, Silke Henkes, Rastko Sknepnek, Thomas Boudou, Giovanni Cappello, and Martial Balland, "Confinementinduced transition between wavelike collective cell migration modes," Phys. Rev. Lett. 122, 168101 (2019).
- [27] Naoya Hino, Leone Rossetti, Ariadna Marín-Llauradó, Kazuhiro Aoki, Xavier Trepat, Michiyuki Matsuda, and Tsuyoshi Hirashima, "Erk-mediated mechanochemical waves direct collective cell polarization," Dev. Cell 53, 646–660.e8 (2020).
- [28] Shahaf Armon, Matthew Storm Bull, Andres Aranda-Diaz, and Manu Prakash, "Ultrafast epithelial contractions provide insights into contraction speed limits and tissue integrity," Proc. Natl. Acad. Sci. U.S.A 115, E10333-E10341 (2018).
- [29] K. M. Myers and D. Elad, "Biomechanics of the human uterus," WIREs Syst. Biol. Med. 9, e1388 (2017).
- [30] Roger C. Young, "A computer model of uterine contractions based on action potential propagation and intercellular calcium waves," Obstet. Gynecol. 89, 604–608 (1997).
- [31] Jinshan Xu, Shakti N. Menon, Rajeev Singh, Nicolas B. Garnier, Sitabhra Sinha, and Alain Pumir, "The role of cellular coupling in the spontaneous generation of electrical activity in uterine tissue," PLoS ONE 10, 1–23 (2015).
- [32] Karsten Kruse and Daniel Riveline, "Spontaneous mechanical oscillations: implications for developing organisms," Curr. Top. Dev. Biol. 95, 67–91 (2011).
- [33] Andrew C. Oates, Luis G. Morelli, and Saúl Ares, "Patterning embryos with oscillations: structure, function and dynamics of the vertebrate segmentation clock," Development 139, 625–639 (2012).
- [34] M. Lisa Manning, "Essay: Collections of deformable particles present exciting challenges for soft matter and biological physics," Phys. Rev. Lett. 130, 130002 (2023).
- [35] Steven Ceron, Marta An Kimmel, Alexandra Nilles, and Kirstin Petersen, "Soft robotic oscillators with strainbased coordination," IEEE Robot. Autom. Lett. 6, 7557– 7563 (2021).
- [36] Ido Levin, Robert Deegan, and Eran Sharon, "Self-oscillating membranes: Chemomechanical sheets show

- autonomous periodic shape transformation," Phys. Rev. Lett. **125**, 178001 (2020).
- [37] Reza Farhadifar, Jens-Christian Röper, Benoit Aigouy, Suzanne Eaton, and Frank Jülicher, "The influence of cell mechanics, cell-cell interactions, and proliferation on epithelial packing," Curr. Biol. 17, 2095–2104 (2007).
- [38] Austin Hopkins, Michael Chiang, Benjamin Loewe, Davide Marenduzzo, and M. Cristina Marchetti, "Local yield and compliance in active cell monolayers," Phys. Rev. Lett. 129, 148101 (2022).
- [39] Guanming Zhang and Julia M. Yeomans, "Active forces in confluent cell monolayers," Phys. Rev. Lett. 130, 038202 (2023).
- [40] D. B. Staple, R. Farhadifar, J.-C. Röper, B. Aigouy, S. Eaton, and F. Jülicher, "Mechanics and remodelling of cell packings in epithelia," Eur. Phys. J. E 33, 117–127 (2010).
- [41] Dapeng Bi, Xingbo Yang, M. Cristina Marchetti, and M. Lisa Manning, "Motility-driven glass and jamming transitions in biological tissues," Phys. Rev. X 6, 021011 (2016).
- [42] Shahaf Armon, Matthew S. Bull, Avraham Moriel, Hillel Aharoni, and Manu Prakash, "Modeling epithelial tissues as active-elastic sheets reproduce contraction pulses and predict rip resistance," Commun. Phys. 4, 216 (2021).
- [43] Fernanda Pérez-Verdugo, Germán Reig, Mauricio Cerda, Miguel L. Concha, and Rodrigo Soto, "Geometrical characterization of active contraction pulses in epithelial cells using the two-dimensional vertex model," J. R. Soc. Interface 19, 20210851 (2022).
- [44] Daniel Boocock, Tsuyoshi Hirashima, and Edouard Hannezo, "Interplay between mechanochemical patterning and glassy dynamics in cellular monolayers," PRX Life 1, 013001 (2023).
- [45] Fernanda Pérez-Verdugo, Samuel Banks, and Shiladitya Banerjee, "Excitable dynamics driven by mechanical feedback in biological tissues," Commun. Phys. 7, 167 (2024).
- [46] Sadjad Arzash, Indrajit Tah, Andrea J. Liu, and M. Lisa Manning, "Tuning for fluidity using fluctuations in biological tissue models," (2024), arXiv:2312.11683.
- [47] Yiwei Zhang and Étienne Fodor, "Pulsating active matter," Phys. Rev. Lett. 131, 238302 (2023).
- [48] Alessandro Manacorda and Étienne Fodor, "Pulsating with discrete symmetry," (2023), arXiv:2310.14370.
- [49] Wan hua Liu, Wei jing Zhu, and Bao quan Ai, "Collective motion of pulsating active particles in confined structures," New J. Phys. 26, 023017 (2024).
- [50] Zhu-Qin Li, Qun-Li Lei, and Yu qiang Ma, "Fluidization and anomalous density fluctuations in epithelial tissues with pulsating activity," (2024), arXiv:2402.02981.
- [51] William D. Piñeros and Étienne Fodor, "Biased ensembles of pulsating active matter," (2024), arXiv:2403.16961.
- [52] Shuji Ishihara, Philippe Marcq, and Kaoru Sugimura, "From cells to tissue: A continuum model of epithelial mechanics," Phys. Rev. E 96, 022418 (2017).
- [53] Michael Czajkowski, Dapeng Bi, M. Lisa Manning, and M. Cristina Marchetti, "Hydrodynamics of shape-driven rigidity transitions in motile tissues," Soft Matter 14, 5628–5642 (2018).
- [54] Arthur Hernandez and M. Cristina Marchetti, "Poisson-

- bracket formulation of the dynamics of fluids of deformable particles," Phys. Rev. E 103, 032612 (2021).
- [55] Doron Grossman and Jean-Francois Joanny, "Instabilities and geometry of growing tissues," Phys. Rev. Lett. 129, 048102 (2022).
- [56] Igor S. Aranson and Lorenz Kramer, "The world of the complex ginzburg-landau equation," Rev. Mod. Phys. 74, 99–143 (2002).
- [57] Sham Tlili, Cyprien Gay, François Graner, Philippe Marcq, François Molino, and Pierre Saramito, "Colloquium: Mechanical formalisms for tissue dynamics," Eur. Phys. J. E 38, 33 (2015).
- [58] Juan A. Acebrón, L. L. Bonilla, Conrad J. Pérez Vicente, Félix Ritort, and Renato Spigler, "The kuramoto model: A simple paradigm for synchronization phenomena," Rev. Mod. Phys. 77, 137–185 (2005).
- [59] Thomas E. Angelini, Edouard Hannezo, Xavier Trepat, Manuel Marquez, Jeffrey J. Fredberg, and David A. Weitz, "Glass-like dynamics of collective cell migration," Proc. Natl. Acad. Sci. U.S.A 108, 4714–4719 (2011).
- [60] M. C. Cross and P. C. Hohenberg, "Pattern formation outside of equilibrium," Rev. Mod. Phys. 65, 851–1112 (1993).
- [61] A. J. Bray, "Theory of phase-ordering kinetics," Adv. Phys. 43, 357–459 (1994).
- [62] Hidetsugu Sakaguchi, "Phase Dynamics and Localized Solutions to the Ginzburg-Landau Type Amplitude Equations," Prog. Theor. Phys. 89, 1123–1146 (1993).
- [63] P. Coullet and G. Iooss, "Instabilities of one-dimensional cellular patterns," Phys. Rev. Lett. 64, 866–869 (1990).
- [64] B. Lindner, J. García-Ojalvo, A. Neiman, and L. Schimansky-Geier, "Effects of noise in excitable systems," Phys. Rep. 392, 321–424 (2004).
- [65] David Martin, Hugues Chaté, Cesare Nardini, Alexandre Solon, Julien Tailleur, and Frédéric Van Wijland, "Fluctuation-induced phase separation in metric and topological models of collective motion," Phys. Rev. Lett. 126, 148001 (2021).
- [66] David Martin, Gianmarco Spera, Hugues Chaté, Charlie Duclut, Cesare Nardini, Julien Tailleur, and Frédéric van Wijland, "Fluctuation-induced first order transition to collective motion," (2024), arXiv:2402.05078.
- [67] C. W. Gardiner, Stochastic Methods: A Handbook for the Natural and Social Sciences (Springer, 2009).
- [68] Christopher A. Klausmeier, "Floquet theory: a useful tool for understanding nonequilibrium dynamics," Theor. Ecol. 1, 153–161 (2008).
- [69] Anirudh Kulkarni, Jonas Ranft, and Vincent Hakim, "Synchronization, stochasticity, and phase waves in neuronal networks with spatially-structured connectivity," Front. Comput. Neurosci. 14, 569644 (2020).
- [70] Sebastian Fürthauer and Sriram Ramaswamy, "Phase-synchronized state of oriented active fluids," Phys. Rev. Lett. 111, 238102 (2013).
- [71] K. Vijay Kumar, Justin S. Bois, Frank Jülicher, and Stephan W. Grill, "Pulsatory patterns in active fluids," Phys. Rev. Lett. 112, 208101 (2014).
- [72] Deb Sankar Banerjee, Akankshi Munjal, Thomas Lecuit, and Madan Rao, "Actomyosin pulsation and flows in an active elastomer with turnover and network remodeling," Nat. Commun. 8, 1121 (2017).
- [73] Michael F. Staddon, Edwin M. Munro, and Shiladitya Banerjee, "Pulsatile contractions and pattern formation in excitable actomyosin cortex," PLoS Comput. Biol. 18,

- 1-21 (2022).
- [74] P. Coullet and S. Fauve, "Propagative phase dynamics for systems with galilean invariance," Phys. Rev. Lett. 55, 2857–2859 (1985).
- [75] P C Matthews and S M Cox, "Pattern formation with a conservation law," Nonlinearity 13, 1293–1320 (2000).
- [76] Tirthankar Banerjee and Abhik Basu, "Active hydrodynamics of synchronization and ordering in moving oscillators," Phys. Rev. E 96, 022201 (2017).
- [77] Astik Haldar, Apurba Sarkar, Swarnajit Chatterjee, and Abhik Basu, "Active XY model on a substrate: Density fluctuations and phase ordering," Phys. Rev. E 108, 034114 (2023).
- [78] Astik Haldar, Apurba Sarkar, Swarnajit Chatterjee, and Abhik Basu, "Mobility-induced order in active xy spins on a substrate," Phys. Rev. E 108, L032101 (2023).
- [79] R. H. Keldermann, M. P. Nash, and A. V. Panfilov, "Pacemakers in a reaction-diffusion mechanics system," J. Stat. Phys. 128, 375–392 (2007).
- [80] A. V. Panfilov, R. H. Keldermann, and M. P. Nash, "Selforganized pacemakers in a coupled reaction-diffusionmechanics system," Phys. Rev. Lett. 95, 258104 (2005).
- [81] Hidetsugu Sakaguchi and Satomi Maeyama, "Dynamical quorum sensing and clustering dynamics in a population of spatially distributed active rotators," Phys. Rev. E 87, 024901 (2013).
- [82] Hidetsugu Sakaguchi and Satomi Maeyama, "Competitive aggregation dynamics using phase wave signals," J. Theor. Biol. 359, 155–160 (2014).
- [83] L.D. Landau, L.P. Pitaevskii, A.M. Kosevich, and E.M. Lifshitz, *Theory of Elasticity: Volume* 7, Course of theoretical physics (Elsevier Science, 1986).
- [84] Tirthankar Banerjee, Niladri Sarkar, John Toner, and Abhik Basu, "Rolled up or crumpled: Phases of asymmetric tethered membranes," Phys. Rev. Lett. 122, 218002 (2019).
- [85] Tirthankar Banerjee, Niladri Sarkar, John Toner, and Abhik Basu, "Statistical mechanics of asymmetric tethered membranes: Spiral and crumpled phases," Phys. Rev. E 99, 053004 (2019).
- [86] David S Dean, "Langevin equation for the density of a system of interacting langevin processes," J. Phys. A: Math. Gen. 29, L613–L617 (1996).
- [87] Kyozi Kawasaki, "Microscopic analyses of the dynamical density functional equation of dense fluids," J. Stat. Phys. 93, 527–546 (1998).
- [88] S. Leibler and D. Andelman, "Ordered and curved mesostructures in membranes and amphiphilic films," J.Phys. France 48, 2013–2018 (1987).
- [89] Tirthankar Banerjee and Abhik Basu, "Thermal fluctuations and stiffening of symmetric heterogeneous fluid membranes," Phys. Rev. E 91, 012119 (2015).
- [90] Tirthankar Banerjee and Abhik Basu, "Active processes make mixed lipid membranes either flat or crumpled," New. J. Phys. 20, 013028 (2018).
- [91] Sumesh P. Thampi, Santosh Ansumali, R. Adhikari, and Sauro Succi, "Isotropic discrete laplacian operators from lattice hydrodynamics," J. Comput. Phys. 234, 1–7 (2013).
- [92] Randall J. LeVeque, Finite Difference Methods for Ordinary and Partial Differential Equations (Society for Industrial and Applied Mathematics, 2007).
- [93] Michael Patra and Mikko Karttunen, "Stencils with isotropic discretization error for differential operators,"

Numer. Methods Partial Differ. Equ.  $\boldsymbol{22},\,936–953$  (2006).